

MONASH HEALTH AND WELLBEING PLAN 2021-2025

> Our Community: A Snapshot 2021

> > Note: Some statistics were taken from datasets that were released prior to the COVID-19 pandemic.

Table of Contents

Introduction to Our Community a Snapshot	4
Snapshot 1: Monash Population Profile	5
Suburbs	
Population	5
Age Profile	
Cultural Diversity in Monash	5
Fertility Rate	6
Unemployment Rate	6
People with a Disability and Carers	6
Traditional Owners	6
Snapshot 2: Healthy lifestyles	7
Physical Health	7
Physical Activity and Health Behaviours	12
Snapshot 3: Healthy Minds	20
Social Connection	20
Loneliness	20
Mental wellbeing	22
Mental Health Disorders	22
Mental Health in Monash	23
Indicators of Social Capital and Resilience	24
Life Transitions	24
Maternal and Child Health	25
Early Years and Family Services	25
Young People	26
LGBTIQA+	27
Healthy Minds and Older People	29
Snapshot 4: Healthy Environments	31
Social Environment and Health	31
Economic Environment	33
Natural Environment and Health	34

Environmental Sustainability, Climate Change and Health	34
Snapshot 5: Connected	44
Monash Community Engagement	44
Community Participation	46
The positive impacts of artistic, creative and cultural activity/participation	47
Neighbourhoods and Place	48
Neighbourhood Houses	49
Membership of groups	49
Monash Children, Young People and Families	50
Monash Positive Ageing	52
Lifelong Learning	55
Snapshot 6: Supported	57
Monash Council	57
Monash Community Grants Program	59
Homelessness	60
International Students	61
Snapshot 7: Inclusive for All	63
Gender Equity	63
LGBTIQA+	64
Cultural Diversity	64
Disability	65
Reconciliation	66
Age Friendly	67
Snapshot 8: Safe Communities	69
Keeping Women Safe	
Safeguarding Children	
Community Safety	75
References	77

Introduction to Our Community a Snapshot

This annual update of our Our Community: A Snapshot (2021) is a companion document to Council's new *Monash Health and Wellbeing Plan 2021-2025*.

Our Community: A Snapshot provides key community evidence which assists Council to shape its health and wellbeing priorities and actions. It is a document that is updated and released each year based on new statistics, research and evidence.

Our Community: A Snapshot has eight sections or snapshots. The first is the Monash Community Profile, which contains overall population information. The remaining sections are divided between the three pillars within the *Monash Health and Wellbeing Plan 2021-2025* Framework, as follows:

PRIORITY COMMUNITY SNAPSHOTS

1. Monash Community Profile

ACTIVE & HEALTHY

- 2. Healthy Lifestyles
- 3. Healthy Minds
- 4. Healthy Environments

ENGAGED, CONFIDENT & CONNECTED

- 5. Connected
- 6. Supported

SAFE & RESPECTFUL

- 7. Inclusive for all
- 8. Safe Communities

Please note, where health and wellbeing statistics are relevant to more than one snapshot, they have just been included once.

Snapshot 1: Monash Population Profile

The Monash Population Profile provides a snapshot of population characteristics that includes the most recently available Monash specific information from the most recent Census (2016) and Victorian Population Health Survey (2018) available at the time of writing. Data will be progressively updated as it becomes available.

Suburbs

The City of Monash includes the suburbs of Ashwood, Burwood (part), Chadstone, Clayton, Glen Waverley, Hughesdale, Huntingdale, Mount Waverley, Mulgrave, Notting Hill, Oakleigh, Oakleigh East, Oakleigh South (part) and Wheelers Hill.

Population

The Australian Bureau of Statistics (ABS) Estimated Resident Population (ERP) for the City of Monash in 2016 was 190,234 and for 2020 the ERP was 204,936. The Census usual resident population of the City of Monash in 2016 was 182,617 residents living in 70,624 dwellings with an average household size of 2.7. This is an increase of 12,899 people from 2011, when the ERP was recorded as 177,345.

Age Profile

The median age of Monash residents is 37 years, which is slightly older than the median age of the Metropolitan Melbourne population, which is 36 years.³

The major differences between the age structure of the City of Monash and Greater Melbourne are, Monash has a:

- Larger percentage (17.2%) of 'seniors' (65+ years) compared with Greater Melbourne (14.1%).
- Larger percentage (13.3%) of young people categorised as 'tertiary education and independence' (18 24 years) compared to Greater Melbourne (10.0%).
- Smaller percentage (19.5%) of 'parents and homebuilders' (35 49 years) compared to Greater Melbourne (21.1%).⁴

Cultural Diversity in Monash

Monash has a high level of cultural diversity, with half of our residents born in another country.

In the 2016 Census, 48.9% of Monash residents identified as being born in another country, compared with 33.8% of Metropolitan Melbourne.⁵

The top three overseas countries of birth are China (12.5%), India (5.3%), and Sri Lanka (3.6%).6

Half of Monash residents speak a language other than English at home. The most frequently spoken languages are Mandarin, Greek, Cantonese and Sinhalese.⁷

Monash has a relatively larger proportion of overseas arrivals who arrived between 2011 and August 2016 (28.9%) compared with Metropolitan Melbourne (23.5%).⁸

The percentage of humanitarian arrivals in Monash is relatively low. In 2020 Monash had 48 asylum seekers, which is less than 1% of all asylum seekers in Victoria.⁹

Fertility Rate

The City of Monash has a fertility rate of 1.4, which is lower than the Victorian average of 1.9.10

Unemployment Rate

In the March 2021 quarter, Monash recorded an unemployment rate of 4.6%. This was lower than the rate for Greater Melbourne (7.1%) and Victoria (6.6%). The unemployment rate had increased from 3.0% in March 2020. It is noted that Melbourne is experiencing the COVID-19 pandemic.¹¹

People with a Disability and Carers

In 2016, 8,836 people or 4.8% of the population in the City of Monash reported needing help in their day-to-day lives due to a disability. This figure is close to the Metropolitan Melbourne average of 4.9%. ¹²

In the City of Monash in the 2016 Census there were 16,996 carers providing unpaid assistance to a person with a disability, long-term illness or who are ageing. ¹³

Traditional Owners

The City of Monash is located on the traditional lands of the Wurrundjeri Woi Wurrung and Bunurong peoples of the Kulin Nation.¹⁴

Snapshot 2: Healthy lifestyles

A city dedicated to optimal health and wellbeing for its community.

This section describes health and lifestyle data that contributes to the wellbeing of the Monash community, such as data on active living, healthy eating, preventing obesity, alcohol, tobacco and other drugs, and gambling.

Physical Health

The following Tables 1 and 2 over the next two pages summarise the latest Monash-specific data provided by the Victorian Department of Health (DH) from Victorian Population Health Survey 2017.

While the survey is conducted each year, local government level data is only available every three years. The 2017 survey is the most recently available survey that includes Monash specific data. The LGA rank in the tables below is the relative ranking of Monash compared with the 79 Victoria Local Government Areas (1 being the highest occurrence).

Monash has, on average, less people reporting chronic health conditions however there are some conditions where Monash is slightly higher than the Victorian average.

Monash characteristics that are statistically significantly different to Victoria are noted in the tables.

Snapshot 2: Table One on the following page describes self-reported health statuses for health conditions and wellbeing for Monash and compares that against Victoria, and ranked against other Victorian local government areas. The data will be updated when the 2020 Victorian Population Health Survey data, with Monash level data, is released (expected release date late 2021).

Snapshot 2: Table One Health Conditions and Wellbeing – Monash and Victoria 2017 15

Health conditions and wellbeing	Monash %	Rank out of the 79 Victorian local government areas (LGAs) (highest to lowest)	Victoria %	% compared with the Victorian average
People reporting asthma (ever diagnosed)	19.2%	52	20.0%	Lower
People reporting type 2 diabetes	5.6%	31	5.5%	Higher
People reporting stroke	2%	63	2%	Similar
People reporting heart disease	6.4%	44	6.7%	Lower
People reporting osteoporosis	6.8%	17	5.7%	Higher
People reporting arthritis	19.4%	61	20.6%	Lower
Doctor diagnosed hypertension	24%	55	25%	Lower
People reporting being obese	13.1%	73	19.3%	Lower
People reporting being pre-obese	29.5%	74	31.5%	Lower
Cancer ever diagnosed	8.9%	37	8.1%	Higher
Anxiety or depression (ever diagnosed)	16%	79	27%	Statistically significantly lower
Osteoporosis	6.8%	17	5.7%	Statistically significantly higher
Chronic disease 2 or more diseases	22.6%	65	25.5%	Lower
No chronic diseases	50.0%	-	42.2%	Statistically significantly higher
People reporting fair or poor health status	21.0%	38	20.3%	Higher
People reporting high/very high psychological distress	15%	40	15%	Similar
People reporting low/medium life satisfaction	19%	47	20%	Lower

Snapshot 2: Table Two below describes gender differences in obesity and self-reported health status for Monash and compares that against Victoria. Data at a Monash level is only available from 2017, and will be updated when the 2020 Victorian Population Health Survey data is released (the expected release date is late 2021).

Snapshot 2: Table Two Gender differences in obesity and self-reported health status, 2017 16

Health condition and wellbeing	Monash %	Rank out of the 79 Vic LGAs (highest to lowest)	Victoria %	% Higher, lower or similar to the Victoria average
Females reporting being obese	15.1%	65	19.5%	Lower
Males reporting being obese	10.8%	76	19%	Lower
Females reporting being pre-obese	26.6%	29	24.2%	Higher
Males reporting being pre-obese	32.4%	62	39.3%	Lower
Females reporting fair or poor health status	23.0%	27	20.8%	Higher
Males reporting fair or poor health status	18.5%	48	19.7%	Lower
Females reporting very high satisfaction with life	20.5%	72	27.4%	Lower
Males reporting very high satisfaction with life	26.0%	44	26.6%	Lower
Females reporting insufficient physical activity	50.8%	9	45.4%	Higher
Males reporting insufficient physical activity	48.3%	18	42.8%	Higher

Snapshot 2: Table Three below describes the expected life expectancy of people born 2011-15.

Snapshot 2: Table Three Life Expectancy¹⁷

Life expectancy	Monash %	Victoria %	Higher, lower or similar to the Victoria average
Female life expectancy at birth 2011-2015	86.7 years	85.2	Higher
Male life expectancy at birth 2011-2015	83.9 years	81.3	Higher

Snapshot 2: Table Four below compiles statistics of injury and avoidable death for Monash, the relative ranking of Monash compared with other Victorian local governments and Victoria and indicates if Monash is higher or lower than the Victorian average.

Snapshot 2: Table Four Injury and Avoidable Death¹⁸

Injury and avoidable death	Monash %	Rank out of the 79 Vic LGAs (highest to lowest)	Victoria %	Higher, lower or similar to the Victoria average
Unintentional injuries treated in hospital per 1,000 population	38.8	67	56.0	Lower
Intentional injuries treated in hospital per 1,000 population	1.6	70	2.9	Lower
Unintentional injuries due to falls	45.5	4	38.4	Higher
Indirect standardised death rate per 1,000 population	4.6	71	5.3	Lower
Avoidable deaths among people aged less than 75 years, all causes, per 100,000 population	158.8	74	219.9	Lower
Avoidable deaths among people aged less than 75 years, cancer, per 100,000 population	21.1	73	28.6	Lower
Avoidable deaths among people aged less than 75 years, cardiovascular diseases, per 100,000 population	20.4	76	33.7	Lower
Avoidable deaths among people aged less than 75 years, respiratory diseases, per 100,000 population	3.4	68	15.6	Lower

Cancer

The five most frequently diagnosed cancers in Victoria are prostate, breast, bowel, lung and melanoma, together accounting for 57% of new cancers and 46% of cancer deaths in 2019. ¹⁹ In 2018, the Monash cancer incidence per 1,000 population was 4.9, which was lower than the Victorian measure of 5.²⁰

Avoidable death

The incidence of avoidable deaths among people aged less than 75 years per 100,000 population in Monash was 21.1 and was much lower than the Victorian measure of 28 (refer Snapshot 2: Table Four).

Diabetes

Diabetes is the fastest growing chronic condition in Australia. Around 1.7 million Australians are estimated to have diabetes including up to half a million people with undiagnosed type 2 diabetes. In 2021 around 11,100 people in Monash were registered with the National Diabetes Service Scheme or 5.3% of people living in Monash, similar to 5.2% of Victorians and 5.3% of Australians. Of these, in Monash 89.6% were type 2 diabetes, higher than Victoria (86.7%) and Australia (86.8%). 22

Stroke

Stroke is one of Australia's biggest killers and a leading cause of disability. In 2020 an estimated 445,000 Australians were living with stroke, this is expected to increase to 820,000 by 2050. The number of first time strokes in 2020 was 27,000, and is expected to increase to 50,600 in 2050.²³

Stroke data is available at Federal Electorate level. The City of Monash is partly in the electorates of Chisholm, Hotham and Higgins, along with nearby suburbs. Both Chisholm and Hotham are among the highest in Australia for the proportion of people who have the stroke risk factors of:

- being overweight or obese (Hotham 13th, Chisholm 16th).
- having high blood pressure (Hotham 14th, Chisholm 13th).
- having high cholesterol (Hotham 14th, Chisholm 9th).²⁴

Chisholm and Higgins Federal electorates also have a slightly higher than average rate of incidence of stroke and of people living with stroke, compared with the rate for metropolitan Australia.²⁵

Cardiovascular Disease

Cardiovascular disease (CVD) refers to all diseases and conditions involving the heart and blood vessels. The main types of CVD in Australia are coronary heart disease, stroke and heart failure/cardiomyopathy. Cardiovascular disease (CVD) is the major cause of death in Australia.

In 2018 around 48 Australians died of CVD each day. CVD can have many different causes, and there are several risk factors, some which cannot be changed (eg. family history, age etc) and some that can be changed. The risk factors that can be changed to reduce the risk of CVD include: "unhealthy eating, being physically inactive, being overweight or obese, smoking, diabetes, high blood pressure, high cholesterol". ²⁶

Birth weight, breastfeeding and immunisation

In 2018 the Department of Health and Human Services reported that in Monash 6.4% of babies are recorded as having low birth weights, compared to 6.6% state-wide. ²⁷ In 2020/21, 64% of babies born in Monash were fully breast fed at 3 months. ²⁸ Data from 2018 shows the state average at 51.8%. ²⁹

As at 31 March 2021 Monash LGA achieved full immunisation of children aged:

- 12-<15 months of 96.11% the State average was 95.40%
- 24-27 months of 92.80% the State average was 93.20%.
- 60-<63 months of 93.86% the State average was 95.80%

Mental Health

In any one year it is estimated that 20% of adults (aged 16-85) will experience a mental health disorder, while 45% of adults will experience a mental health disorder in their lifetime.³⁰ For more detailed analysis of mental health please refer to Snapshot 3 Healthy Minds.

Physical Activity and Health Behaviours

The following table summarises lifestyle and behaviour data provided by the Victorian Department of Health and Human Services 2017 Victorian Population Health Survey.

Snapshot 2: Table Five Monash self-reported lifestyle and behaviour health data aged 18 and over (2017)³¹

Health Behaviours	Monash	Rank out of the 79 Vic LGAs Highest to lowest	Victoria	Higher, lower or similar to Victoria
Sedentary	3.1%	15	2.5%	Higher
Insufficient physical activity	49.5%	9	44.1%	Higher
Physical activity – met guidelines	44.9%	69	50.9%	Lower
Adults at increased lifetime risk of alcohol- related harm	45.1%	77	59.5%	Lower
People aged over 18 who are current smokers	13.6%	66	16.7%	Lower
Adults who did not meet dietary guidelines for either fruit or vegetable consumption	52.6%	44	51.7%	Higher
Adults who met dietary guidelines for fruit consumption only	41.2%	41	43.2%	Lower
Adults who met dietary guidelines for vegetable consumption only	4.2%	66	5.4%	Lower
Adults who drink sugar-sweetened soft drink every day	6.5%	67	10.1%	Lower
Adults who ate take away food more than once per week	14.5%	43	15.3%	Lower
Adults who are overweight (obese or preobese)	42.5%	74	50.8%	Statistically significantly lower
Adults who are obese	13.1%	73	19.3%	Statistically significantly lower
Blood pressure test (last two years)	72.0%	75	79.6%	Lower
Breast cancer screening participation (last two years)	88.6%	4	79.2%	Higher
Blood glucose check	50.8%	32	50.7%	Similar
Bowel cancer screening participation	60.4%	50	60.1%	Similar

Snapshot 2: Table Six below describes the rates in the Inner Eastern Region (which includes the local government areas of Monash, Boroondara, Manningham and Whitehorse) in 2019 of self-reported weight and eating habits, compared with the metropolitan average and Victoria. Data from 2019 is only available at a regional level. Note the Inner Eastern Region is not statistically significantly different to Victoria for any of the measures listed.

Snapshot 2: Table Six Inner Eastern Region self-reported health data aged 18 and weight and eating habits (2019)³²

Self-reported health status, weight and eating habits	Inner Eastern Melbourne (IEM)	Metro areas in Victoria	Victoria	IEM compared with the Victoria average
Physical activity – meets guidelines	56.8	50.9	51.1	Higher
Sedentary	1.0	1.8	1.8	Lower
Insufficient physical activity	39.5	44.4	44.4	Lower
Underweight	2.2	1.7	1.8	Higher
Normal range	40.2	38.7	36.8	Higher
Overweight but not obese	30	30.7	31.3	Lower
Obese	19	19.1	20.3	Lower
Never eats savoury or salty snacks	13	11.6	11.5	Lower
Eats salty or savoury snacks 3+ day/week	24.1	23.9	24.0	Higher
Take away food never	13.2	12.3	11.6	Higher
Take away food > 1 day/week	17.9	19.3	18.8	Lower
Met fruit and vegetable guidelines	5.7	3.2	3.6	Higher
Met vegetable guidelines only	6.8	5.1	5.7	Higher
Met fruit guidelines only	45.4	40.6	40.6	Higher
Did not meet fruit and vegetable eating guidelines	52.3	53.7	53.7	Lower
Adults who drink alcohol either yearly, monthly or weekly at a level that increased lifetime risk of alcohol-related harm	56.3	59.3	59.6	Lower
Risk of alcohol-related injury from a single occasion of drinking (drinking weekly, monthly or yearly)	41.0	42.0	42.6	Lower
Current Smoker	15.5	16.9	16.9	Lower
Daily Smoker	11.2	12.2	12.4	Lower
Blood pressure check	80.6	80.2	80.1	Higher
Blood glucose check	46.8	49.6	49.4	Lower
Blood lipids check	57.8	59.0	56.6	Lower
Bowel cancer screening				Lower
High blood pressure	27.3	25.7	26.0	Higher

Regular physical exercise and activity can have both immediate and long-term benefits to health, improve quality of life and reduce the risk of many diseases. Physical exercise and activity may:

- reduce heart attack risk
- help manage weight

- lower blood cholesterol level
- lower the risk of type 2 diabetes and some cancers
- lower blood pressure
- help strengthen bones, muscles and joints and lower the risk of developing osteoporosis
- lower the risk of falls
- improve recovery from periods of hospitalisation or bed rest
- help people feel better by improving energy, moods, relaxation and sleep
- Help with depression by blocking negative thoughts and worries; increasing opportunities for social contact; and change levels of chemicals in your brain, such as serotonin, endorphins and stress hormones to improve moods and sleep³³

Australian Physical Activity and Sedentary Guidelines

The Australian Government has Physical Activity and Sedentary Guidelines for different life stages.

Australia's Physical Activity and Sedentary Behaviour Guidelines for adults (18-64 years)³⁴ states the following:

- Doing any physical activity is better than doing none. If you currently do no physical activity, start by doing some, and gradually build up to the recommended amount.
- Be active on most, preferably all, days every week.
- Accumulate 150 to 300 minutes (2 ½ to 5 hours) of moderate intensity physical activity or 75 to 150 minutes (1 ¼ to 2 ½ hours) of vigorous intensity physical activity, or an equivalent combination of both moderate and vigorous activities, each week.
- Do muscle strengthening activities on at least 2 days each week.

Australia's Physical Activity Recommendations for Older Australians (65 years and older)³⁵ states the following:

- Older people should do some form of physical activity, no matter what their age, weight, health problems or abilities.
- Older people should be active every day in as many ways as possible, doing a range of physical activities that incorporate fitness, strength, balance and flexibility.
- Older people should accumulate at least 30 minutes of moderate intensity physical activity on most, preferably all, days.
- Older people who have stopped physical activity, or who are starting a new physical activity, should start at a level that is easily manageable and gradually build up the recommended amount, type and frequency of activity.
- Older people who continue to enjoy a lifetime of vigorous physical activity should carry on doing so in a manner suited to their capability into later life, provided recommended safety procedures and quidelines are adhered to.

The Australian Physical Activity, Sedentary Behaviour and Sleep guidelines for Young People (5-17 years)³⁶ includes the following:

Physical Activity

- Accumulating 60 minutes or more of moderate to vigorous physical activity per day involving mainly aerobic activities.
- Activities that are vigorous, as well as those that strengthen muscle and bone should be incorporated at least 3 days per week.
 - Sedentary Behaviour
- Limit sedentary recreational screen time to no more than 2 hours per day.

The Australian 24-Hour Movement Guidelines for the Early Years (birth to 5 years): An Integration of Physical Activity, Sedentary Behaviour, and Sleep³⁷ includes the following:

Physical Activity Recommendations

For healthy growth and development in:

- Infants (Birth to one year) physical activity particularly through supervised interactive floor-based play in safe environments should be encouraged from birth.
- Toddlers (1 to 2 years) and Pre-schoolers (3 to 5 years) should spend at least 180 minutes a day doing a variety of physical activities.
 - Sedentary Behaviour Recommendations
- Infants (Birth to one year), Toddlers (aged 1-2 years) and Pre-schoolers (aged 3-5 years) should not be restrained for more than 1 hour at a time (e.g. in a stroller, car seat or high chair). Infants should also not spend any time watching television or using other electronic media..... For those aged 2 years, screen time should be no more than 1 hour in total throughout the 24-hour period-less is better.

Physical Activity in Monash

The latest Monash level data from the Victorian Population Health Survey 2017 (refer Snapshot 2: Table Five) notes that Monash had less than half of all adults that met the physical activity guidelines (44.9%), which was also lower when compared with Victoria (50.9%).

The more recent 2019 Victorian Population Health Survey shows that in Inner Eastern Melbourne Region data (Monash, Boroondara, Manningham and Whitehorse) reported 56.8% the population met the physical activity guidelines. This was higher than the previous year (50.2% in 2018) and higher than metropolitan areas in Victoria (50.9% in 2019) but this is not considered to be statistically significantly different.

Excess body weight

Overweight and obesity refers to excess body weight. Excess body weight, especially obesity, is a major risk factor for many health conditions and associated with higher rates of premature death. Chronic health conditions that excess weight is a risk factor for include: cardiovascular disease, type 2 diabetes, high blood pressure, asthma, back pain and some cancers.³⁸

Classification of weight in adults (there is a separate measure for children) is calculated using the internationally recognised standard of the Body Mass Index (weight of a person in kilograms divided by the square of their height in metres).

According to the Australian Institute of Health and Wellbeing:

- Australia had the 6th highest proportion of overweight or obese people aged 15+ among 22
 OECD (Organisation for Economic Co-operation and Development) member countries in
 2019 (67% up from 63.4% in 2014-15).
- In Australian in 2017-2018, 38% of people living in the lowest socioeconomic areas were obese, compared with 24% of people living in the highest socioeconomic areas. (Socioeconomic factors such as income, education and occupation are recognised determinants of health.)
- One in four (25%) children and adolescents aged 2–17 were overweight or obese in 2017–18
- In Victoria, by the time children are two years old almost one-quarter are at an unhealthy weight and close to 50 per cent of Australia's young adults 18-24 years of age are overweight or obese.
- By middle age, approximately three-quarters of Victorians are at an unhealthy weight. 39

Obesity & Overweight in Monash

In 2017 the latest Monash level data available indicated that 13.1% of adults within the City of Monash were obese, less than the Victorian measure of 19.3% (refer Snapshot 2: Table One Health Conditions and Wellbeing – Monash and Victoria). The proportion of adults in Monash who were overweight but not obese (pre-obese) in the same year was 29.5%, while for Victoria it was 31.5%. 40 However the proportion of women who are overweight and not obese is slightly higher in Monash (26.6%) compared to Victoria (24.2%) (refer Snapshot 1: Table Two).

Even though Monash had less people who self-report that they are obese compared to the Victorian average, it is important to note that nearly half of the population is considered to be heavier than a healthy weight range (overweight and obese combined).

The 2019 Victorian Population Health Survey reports that the Inner Eastern Region (consisting of four local governments including Monash) has a fairly similar proportion of people who are overweight but not obese (30%), and of people who are obese (19%), when compared with Metropolitan areas and Victoria. Metropolitan areas had 30.7% overweight but not obese and 19.1% obese, while Victoria 29.9% were overweight but not obese and 20.3% obese (refer Snapshot 2: Table Six).

Additionally a study from Victoria University's Australian Health Policy Collaboration in 2017, found that Clayton had the highest rate of children with weight problems with 42.4% being overweight or obese. 41

Nutrition

A balanced diet, including eating sufficient fruit and vegetables, reduces a person's risk of developing long-term health conditions including cardiovascular disease and diabetes.

In 2017 more than half of the Monash population did not meet intake guidelines for both fruit and vegetables (52.6%), comparable with the Victorian measure of 51.7%. 42

In 2018 the latest Victorian Population Health Survey found that 51.4% of people, in both the Inner Eastern Metropolitan Region, and the metropolitan areas of Victoria, did not meet the fruit and vegetable guidelines.⁴³

Daily consumption of sugary drinks was lower in Monash (6.5%) compared with Victoria (10.1%).⁴⁴

In a 2015 Vic Health survey, on average, Monash residents drank 5.5 cups of water per day. This is similar to the Victorian average of 5.4%.

Food Security

Food security occurs when people are able to access safe, affordable and nutritious food. Food security is affected by income level, physical access and other measures of disadvantage, and has an impact on health and wellbeing.

Food insecurity in Melbourne is generally due to financial hardship linked to rising house costs, rising cost of utilities, burden of gambling losses, insufficient storage (i.e. if homeless, in crisis accommodation or overcrowded housing), illness and disability (particularly seen in older people).⁴⁶

It is estimated that one in 20 Australians runs out of food in a 12-month period due to financial constraints and that a further 13% of Victorian adults had 'food insecurity without hunger' (the fear of running out of food). Food insecurity with hunger is strongly linked to a lower social and economic indicator for areas of disadvantage. While Monash has both relatively less disadvantage and less food insecurity with hunger compared to other municipalities in the metropolitan area, People do experience food insecurity.

In the Inner Eastern Region of Melbourne, consisting of the local government areas of Monash, Boroondara, Manningham and Whitehorse, 8.3% of Victorian Population Health Survey respondents said that they had experienced food insecurity (ran out of food, and couldn't afford to buy more) in the previous year. According to the Victorian Agency for Health Information who compile the data, the figure of 8.3% is to be treated with caution due to the relative standard error of this result. In the same survey 95.5% of the Inner Eastern Region report 'never or not often' relying on low-cost food for children, which is statistically significantly higher than for Victoria (84.3%).⁴⁹

Certain groups are noted to be overrepresented in food insecurity and dietary insufficiency, including: "refugees and asylum-seekers, sole-parent families, younger and older people, occupants of rental households, young mothers, homeless people; those with alcohol or other drug problems; people with HIV or other chronic conditions and students." ⁵⁰

In the City of Monash, Council provides community transport to the shops for Commonwealth Home Support Programme clients and older residents with a disability. Several organisations also provide material aid and food relief for people experiencing food insecurity.

Alcohol, Tobacco and other Drugs

The consumption of alcohol, tobacco and other drugs is a major cause of preventable disease and illness in Australia. Direct and/or indirect social, health and economic harms caused by alcohol, tobacco and other drugs affect not only the individual but also the community more broadly. The harms include disease and injury, road trauma, mental health conditions, family and domestic violence, crime and the preventable burden on the health system. ⁵¹

Alcohol

Alcohol is one of the top ten avoidable causes of disease and death in Victoria. The Victorian Population Health Survey 2017, 28.6% of Monash adult respondents were at increased risk of injury from a single occasion of drinking and 45.1% were at an increased lifetime risk of alcohol related harm. This was substantially less than for Victoria, where 43.0% of adults were at increased risk of injury from a single occasion of drinking and 59.5% were at an increased lifetime risk of alcohol related harm. While the Monash population's risk of alcohol related harm is significantly lower than for Victoria, it still represents a sizeable proportion of the population.

The 2019 Victorian Population Health Survey found that for the Inner Eastern Region of Melbourne, that while the rates for alcohol related harm in the Inner East were slightly lower than for

metropolitan area or Victoria, it was still a substantial proportion of the population. Over half of adults drank alcohol at a level that is considered to increase the lifetime risk of alcohol-related harm (56.3%).⁵³

Alcohol related injuries often result in preventable emergency department presentations. Reducing preventable emergency department presentations could substantially increase the ability of emergency departments to meet demand and reduce ambulance bypass rates and waiting times. Monash Council is part of the Eastern Region Local Drug Action Team and the Monash Kingston Local Drug Action team (a partnership of local government, community and health organisations, partly funded by the Alcohol and Drug Foundation) that works towards reducing harm from alcohol in the local community.

The Australian Institute of Health and Wellbeing found in the 2019 National Drug Strategy Household Survey that the current trend is that more Australians are reducing their alcohol intake and that younger people are less likely to smoke, drink or use illicit drugs.⁵⁴

Alcohol Related Hospitalisation and Ambulance Attendances Alcohol-only related ambulance attendances have been increasing in Monash since 2011 from 65 per 100,000 population, to 226 per 100,000 population in 2019. The metropolitan average in 2019 was 358 per 100,000 people. Hospital admissions due to alcohol were 532.3 per 100,000 people in Monash in 2018 (most recent figure available), below the metropolitan average of 549.19/100,000 people. Hospital admissions due to alcohol were 532.3 per 100,000 people in Monash in 2018 (most recent figure available), below the metropolitan average of 549.19/100,000 people.

Tobacco

Tobacco smoking is one of the largest causes of preventable illness and death in Australia. While tobacco use in Australia has more than halved since 1992, mostly due to falling rates of younger people taking up smoking, tobacco smoking still accounts for 9.3% of the burden of disease and more than 1 in every 20 deaths, more than for alcohol and illicit drugs combined.⁵⁷ Second-hand smoke can cause disease in people who do not smoke. There is no level of exposure to second-hand smoke that is free of risk.⁵⁸ In 2017, 13.6% of Monash residents aged over age 18 years were current smokers, less than for Victoria (16.7%).⁵⁹

Illicit Drugs

In 2019, the most commonly used illicit drug, either recent or lifetime use, for people aged 14+ in Australia is cannabis, with more than one in ten using cannabis in the past 12 months. The 2019 National Drug Strategy Household Survey found that: the majority of deaths (excluding alcohol and tobacco) involved opioids, non-medical pharmaceutical use is declining largely due to a fall in the use of pain killers, cocaine use has more than doubled in Victoria between 2016 and 2019, and higher psychological distress is found in drug users compared with non-drug users. ⁶⁰

Drug possession incidents recorded by Police have risen by about 50% since 2015.⁶¹ Connections have been made with the misuse of alcohol/drugs and the impact on families, including family violence. ⁶²

The rate of ambulance attendance due to illicit drug use (including illegal use of legal drugs) has measurably increased in Monash between 2011 and 2019. The rate of ambulance attendance for illicit drug use rose from 43 per 100,000 people in 2011, to 134 in 2019⁶³, while the rate of hospitalisation due to illicit drugs increased from 154 per 100,000 people in 2010 to 256 in 2018.⁶⁴

Gambling - electronic gaming machines (EGMs)

Gambling expenditure on EGMs in Monash for the year ending July 2020 was \$80,541,622 and for the year ending July 2021 was \$62,312,856. This was lower than for previous years as gaming

venues were closed due to pandemic restrictions from 16 March 2020 to 8 November 2020. Monash had the 7th highest gambling losses of all 79 municipalities in Victoria in both years.

Monash Health and Wellbeing Survey (2021) WHAT THE MONASH COMMUNITY SAID:

Health and wellbeing priorities

The ten top health and wellbeing priorities selected by the 375 survey respondents were:

- being physically active (60% of respondents)
- walkable and accessible communities (52%)
- preventing family violence and violence against women (42%)
- accessing the local library's programs and services (42%)
- community activities, events and festivals (42%)
- addressing all forms of discrimination (63% of respondents) (41%)
- healthy active ageing (39%)
- community safety (38%)
- loneliness and feeling connected to my community (37%)
- affordable sport or recreation opportunities (35%)

Barriers to physical activity

The biggest barriers to exercise were (more than one answer possible):

- other priorities (40%)
- lack of time (39%)
- motivation (34%)
- cost (30%)
- the need to cater more for different ages and abilities (20%).

Snapshot 3: Healthy Minds

Positive experiences at key life transition points impact on mental health and set the scene for adjusting well to the next phase of life.

Social Connection

Being connected to others socially is widely considered a fundamental human need and is a crucial factor for well-being. Many of our residents are at risk of feeling socially and culturally isolated for a range of reasons. There are many factors that may contribute to social isolation and disconnection in a community. Some of the strongest factors include living alone, age, language skills and access to opportunities to connect with others.

Around 18.9% of Monash residents live alone.⁶⁶ Monash has an ageing population and, according to the 2016 Census data, 17.2% of Monash residents were aged 65 years and over.⁶⁷ Monash also has a culturally and linguistically diverse community, with 44% of people coming from countries where English was not their first language.⁶⁸ Around 15,000 people in the City of Monash (8.4%) report difficulty in speaking English up from 6.8% in 2011.⁶⁹

For these residents in particular, it is important that we offer opportunities to connect with others and support them to feel that they belong within the community.

Loneliness

Addressing Loneliness in the Community

A strong and connected community provides meaningful relationships and networks which offer support, happiness and resilience, all of which add to an individual's overall wellbeing.

Social inclusion and loneliness are two different things. Loneliness is one of the most prominent risk factors that prevents social inclusion and connectedness.

The antidote to loneliness is social connections. Our *social health* is now being recognised as a fundamental predictor of overall health and wellbeing. So much so that the World Health Organisation has now included social connections as a key determinant of health.

Council is well-placed to offer opportunities for positive social networks and to connect people.

Council has developed an 'Australia-first' (Monash) Loneliness Framework which outlines Council's approach to loneliness and how we will work in partnership with our community, to respond positively, focusing on the impact that loneliness has on the overall health and wellbeing of the community

The term *loneliness* is often interchanged with *isolation* but these are not the same. A person can be isolated but not lonely, and conversely they can be around others and still feel lonely. Loneliness is also different to depression. Long-term loneliness can be linked with depression, anxiety and a range of other mental and physical health diagnoses, but they remain distinctly different.

Monash uses the following, widely accepted definition of Loneliness:

'A subjective, unwelcome feeling of lack or loss of companionship. It happens when we have a mismatch between quantity and quality of social relationships that we have and those that we want' (Perlman and Peplau).⁷⁰

Research on Loneliness

The research in Australia on the public health impact of loneliness is still emerging.

Much research to date has focused on loneliness in older age groups⁷¹, but what we are learning now is that loneliness is profoundly affecting many, across all age groups and backgrounds, from young to old.⁷² Those who experience chronic loneliness, which is experiencing loneliness *most* or *all* of the time, are at risk of serious health harm.⁷³

One in four Australians reported feeling lonely each week, the 2018 Australian Loneliness Report revealed.⁷⁴ One in two sometimes or always feel alone and 30 per cent of people say they don't belong to a friendship group, the report found.

One in 10 Australians currently lack social support, a recent Relationships Australia study found.⁷⁵ Earlier studies found that somewhere between 17 and 60 per cent of Australians say they are lonely.

Exact figures on loneliness and isolation can be hard to obtain because respondents are sometimes reticent to name their loneliness due to stigma.

VicHealth commissioned a survey in 2015 which found that 1 in 8 young people aged 16-25 reported a very high intensity of loneliness.⁷⁶

The health implications of loneliness are stark and far-reaching. Loneliness has been found to trigger a response in the brain akin to physical pain.⁷⁷ The long-term stress of feeling lonely all the time is linked to ill health outcomes. Loneliness significantly increases a person's likelihood of experiencing depression, social anxiety and poor self-esteem.⁷⁸ The physical impact of loneliness can include reduced physical activity, an increased stress response, problems with sleep, poorer cardiovascular health and a faster rate of cognitive decline and dementia in old age.⁷⁹

Loneliness and the lack of social integration and social support increases the risk of early death more than such things as poor diet, obesity, alcohol consumption, and lack of exercise, and is as harmful as smoking 15 cigarettes a day.⁸⁰

Given that one in four Australians are estimated to experience loneliness, in Monash this represents roughly 38,000 people over the age of 15. We will continue to survey and collect relevant data to increase our understanding and build upon our support to the community.

Why are so many people lonely?

Dr Michelle Lim, Swinburne University Academic and the scientific chair of the Australian Coalition to End Loneliness, states that 'chronic loneliness' is increasing in Australia. Reasons for this growing rise of loneliness in Australians across all age groups, relate to:

- quality of relationships
- long commuting distance to work
- living alone / social isolation due to geography, mobility or life circumstance
- discrimination

- social media
- major life events and transitional stages⁸¹

Mental wellbeing

Mental health is a key component of health and goes beyond mental disorders and disability. Mental ill-health is a significant issue for the community and affects everyone, either directly or indirectly.

The World Health Organisation describes mental health as "a state of well-being in which an individual realizes his or her own abilities, can cope with the normal stresses of life, can work productively and is able to make a contribution to his or her community". 82 The definition of mental health recognises good mental health, not just the absence of mental disorders.

Mental Health Disorders

- Mental disorders are very common in Australia, with 1 in 5 adults likely to have experienced a mental disorder in the past year, and nearly half (45%) during their lifetime.
- Mental health disorders have a higher prevalence in young adults around a one third of young women and about one quarter of young men have a mental health disorder.
- Additionally drug use, such as tobacco use, alcohol dependence, misuse of illicit or prescription drugs are all linked with higher incidence of mental health disorders.⁸³
- Mental health disorders cost Australian workplaces over \$11 billion every year in absenteeism, reduced productivity and compensation claims.⁸⁴

The Royal Commission into Victoria's Mental Health System estimated that in each year in Victoria:

- approximately 205,000 people who will experience a severe mental illness
- approximately 302,000 people who will experience a moderate mental illness
- approximately 596,000 people who will experience a mild mental illness
- approximately 1.5 million people may be at risk of developing a mental illness (showing early symptoms of, or have previously experienced, a mental illness).

Some of the things that may contribute to mental health issues are:

- Genetic factors: having a close relative may increase the risk of developing a disorder, but does not mean that someone will develop a disorder.
- Drug and alcohol use.
- Early life events: traumatic events that happen during early childhood, such as neglect or abuse, can have a strong influence on mental health later in life.
- Trauma and stress: there are many events that can impact mental health, such as
 resettlement in a new community, persistent stress from study or work, birth of a child, loss
 of a loved one; social isolation, relationship breakdown, family violence, financial or work
 problems, living in a war zone.
- Personality factors: such as perfectionism and low self-esteem.
- Social determinants such as discrimination (gender, race etc), social disadvantage (such as poverty, homelessness), family violence, low social status and intergenerational trauma.
- Caring for someone with a mental illness. 86,87

Many people with mental health disorders do not receive the treatment and support they need and they then can experience the following *preventable* consequences:

- physical and mental distress
- disruptions in education and employment
- relationship breakdown
- stigma, and
- loss of life satisfaction and opportunities.⁸⁸

In 2020, for the fourth year in a row, the most common issue managed by General Practitioners (GPs) in Australia was mental ill health, with 64% of GPs reporting psychological issues in their top three reasons for patient presentations (up from 61% in 2017).

During 2020, the COVID pandemic and national shutdown appeared to have a greater impact on younger people and women. During the shutdown in 2020 the proportion of younger people in Australia experiencing severe psychological distress increased much more than for older people, and more women than men had a 'moderate to severe' psychological impact.⁸⁹

Addressing the social determinants of mental ill health requires a society that is safe, equitable, respectful and inclusive. ⁹⁰ Mental health support involves community and social supports, primary care and general counselling, and clinical treatment and psychosocial supports.

Mental Health in Monash

Snapshot 3: Table One - Self reported mental health status⁹¹

Mental health % of the population who self- reported the following:	Monash	Victoria	Monash - Higher or lower than Victoria
Mild psychological distress	57.5%	53.9%	Higher
Moderate psychological distress	21.3%	24.7%	Lower
High psychological distress	9.7%	10.6%	Lower
Very high psychological distress	5.5%	4.9%	Higher
Ever diagnosed with anxiety or depression	16.4%	27.4%	Statistically
			significantly lower
Sought help for a mental health problem in the past 12 months	15.1%	17.6%	Lower
Low or medium feelings of life satisfaction	19.1%	20.5%	Lower
High life feelings of life satisfaction	55.5%	50.9%	Higher
Very high feelings of life satisfaction	23.5%	27.0%	Lower
Low or medium feelings of life being worthwhile	15.1%	16.7%	Lower
High feelings of life being worthwhile	48.9%	46.2%	Higher
Very high feelings of life being worthwhile	30.3%	34.0%	Lower

The latest Victorian Population Health Survey data (with Monash specific results from 2017) show that Monash has similar levels of psychological distress to Melbourne in adults, however despite this, significantly less people have ever been diagnosed with anxiety or depression (refer Snapshot 3: Table One). Monash residents also had a similar but slighter lower proportion of people with low or medium feelings of "life satisfaction", and of low or medium feelings of life "being worthwhile" (refer Snapshot 3: Table One).

Monash plays a role in providing direct mental health support and referrals through Monash Council's:

- Early Childhood and Family Services
- Maternal and Child Health
- Youth Services
- Early Childhood Education and Care

Monash Council also supports the local community through providing community places that support mental wellbeing, such as:

- Libraries (including public programs delivered within Libraries and the home Library service)
- Monash Gallery of Art (MGA) (Including exhibitions, education and public programs)
- Sports club (providing sports facilities and sports fields and support to clubs)
- Early child and parenting groups
- Local communities, places and facilities (eg. parks)
- Supporting and/or funding community and cultural groups, art and community groups etc through the Monash Community Grants Program
- Providing a range of social, creative, informative, community and cultural development and/or physical activities through Arts, Culture and Events, Monash Public Library Service, Monash Gallery of Arts (MGA), Active Monash, Children, Youth and Family Services, Age Friendly Monash and Community Strengthening (intercultural development, disability access and inclusion, place making, gender equity, health promotion).

Consultations undertaken by VicHealth in 2015 utilised mental wellbeing indicators. These indicators were level of resilience, indicators of neighbourhood connection and trust, and attitudes to gender equality in relationships. Monash residents reported an average resilience score of 6.2 out of 8. This is similar to Victorian residents, who reported an average resilience score of 6.4. The proportion of Monash residents who agreed that people in their neighbourhood are willing to help each other out was 69.0%, by comparison the Victorian estimate was 74.1%.⁹²

Indicators of Social Capital and Resilience

More recently in 2019, the Monash Annual Community Satisfaction Survey measured indicators of social capital that can be an indicator of community resilience. Monash residents rated that 'the Monash community is accepting of people from diverse cultures' more highly than for Metropolitan Melbourne. While still indicating strong overall agreement with the following statements, Monash was slightly lower than Metropolitan Melbourne for feeling a sense of connection with the local community and neighbours, and opportunities to socialise:

- 'The Monash community is accepting of people from diverse cultures' (Monash 8.12, and Metro Melbourne 7.80)
- 'I / we feel part of the local community' (Monash 7.11, Metro Melbourne 7.37)
- 'I/ we feel connected to our neighbours' (Monash 6.94, Metro Melbourne 7.61)
- 'There are adequate opportunities to socialise and meet people' (Monash 7.82, Metro Melbourne 7.15).⁹³

Life Transitions

Council traditionally plays a significant role in supporting people through life transitions, and in particular:

For children from the time of their birth and through early childhood

- For families of young children and as their children grow
- For young people during adolescence and young adulthood
- For older residents as they age.

Maternal and Child Health

Monash Maternal and Child Health service is a free primary health services for families with children from birth to school age.

The Maternal and Child Health works in partnerships with families within the community to provide a holistic and family centred approach to service delivery ensuring access and inclusion. There is a focused and comprehensive approach for the promotion, prevention and early identification of physical, emotional and social factors that may affect children and their families. The Maternal Child Health nurses provide anticipatory guidance for child health and development, maternal and family health, infant and toddler feeding, sleep and settling, infant and child behaviour, parent/child and family relationships. They also are able to link families with community services and programs.

Currently the City of Monash offers a combined Universal Maternal and Child Health (UMCH), Enhanced Maternal and Child Health (EMCH) service and Outreach (OMCH) service. These services are accessible to families in a range of service delivery modes, both fixed and flexible, to assist in closing the gaps and ensure inclusion and accessibility is available for all. Monash MCH service also provides sleep and settling day stay and education sessions, individual breast feeding and group sessions along with first time and second time parent groups.⁹⁴

See also Snapshot 5: Connected.

Early Years and Family Services

Children's experiences in their earliest years are vital to their ongoing development. Experiences in the early years have a major impact on future achievements at school and later in life.

Monash Council provides support that may assist parents, carers (including grandparents) to be the best parent/carer they can be through warm and friendly flexible playgroup hours run by Council from a range of community facilities including Child and Family Centres.

Additionally Monash Family Services provides counselling and casework to parents/ carers and families who have dependent children 0–17 years, as well as providing information, advocacy, and referral to other agencies and specialist services.

The City of Monash is committed to being a *Child and Young People Friendly City* (CYPFC) and has endorsed the Victorian Charter for Child Friendly Cities and Communities. We have put in place a number of strategies to ensure that we view and interact with children as active citizens of Monash, such as through the Junior Advisory Group and the Monash Student Space Newsletter.

See also Snapshot 5: Connected.

Young People

Young people account for a significant proportion of our community and each level of government is committed to providing better outcomes for our future leaders.

Adolescence is a time of rapid physical, emotional, cognitive and social development. Intensive brain remodelling is underway and this continues through to the mid 20's. Peer influences become an important driver and this can be challenging for family relationships. Culture, ethnicity, gender and sexuality become increasing important for the developing young person.

The Royal Commission into Victoria's Mental Health System noted that youth are highly represented in the presentation of:

- Anxiety, mood, impulse-control and substance use disorders about half of all lifetime cases manifest by the age of 14, and 75 per cent emerge by the age of 24.
- Diagnosed mental illness every year around one in seven children and young people aged 4–17 years of age and one in three females or one in five males aged 15–24 years will experience a mental illness.
- Psychological distress with one in eight 18–24-year-olds experiencing high to very high levels.
- Mental health–related emergency department presentations people aged under 25 years accounted for around a quarter of all presentations in 2017–18 in Victoria.⁹⁵

The Mission Australia survey of young people aged 15-19, distributed nationally to over 25,000 young people and aims to identify the values and issues of concern to young people. In 2020, the top three 'issues of personal concern' of Australian youth were education (34.2%), mental health (17.2%) and COVID-19 (9.3%). ⁹⁶ It is clear the COVID-19 pandemic had an impact on the top issues as identified by young people. In 2019, the top three 'issues of personal concern', and were coping with stress (44.7%), school or study problems (34.3%) and mental health (33.2%). In 2018 the top three 'issues of personal concern' were the same as for 2019. In 2017, the top three issues of personal concern were coping with stress, school or study problems and body image.

In 2020, the top three issues 'facing Australia' were equity and discrimination, COVID-19 and mental health. Around four out of every ten young people identified equity and discrimination (40.2%) and COVID-19 (38.8%) as the most important issues in Australia today. Just under a third of respondents also reported mental health (30.6%) and the environment (29.8%) as the top issues facing Australia. Since 2019, the proportion of young people reporting equity and discrimination as a key issue facing Australia has increased (from 24.8% to 40.2%). At the same time, concerns about alcohol and drugs and mental health have decreased.⁹⁷

Gender differences in identifying the top three issues facing Australia by Victoria respondents were:

- More females than males identified equity and discrimination as the top issue 'facing Australia' (43.4% compared with 34.0%), mental health (36.3% compared with 28.3%) and the environment (32.6% compared with 26.2%).
- More males than females identified COVID-19 (47.6% compared with 39.1%) and the economy and financial matters (19.3% compared with 12.1%) as key issues in Australia⁹⁸

Young People in Monash

Through consultations associated with the development of the City of Monash Youth Plan 2016-2017 (which was incorporated into A Healthy and Resilient Monash: Integrated Plan 2017-2021), Monash young people identified five key focus areas: public safety, libraries, mental health, public transport and young people's constructed environment.⁹⁹

Safety and Health was a key strategic direction arising from this consultation - children and young people should feel safe and confident and have a strong sense of self. Their physical, developmental, social and mental health needs should be supported and developed so that they can adapt to new challenges and changes in their lives.

In 2019 Monash Youth Services consulted with over 2500 young people and found that mental health and the environment were key topics of concern affecting young people in the Monash community. During further focus group research, it was clear that the impacts of climate change, pollution and waste for the future are very real concerns for young people in Monash.

Some of the services and facilities within Monash to support healthy minds in young people include:

- Individual Youth Worker Support for young people aged 10-25 years with a significant connection with the City of Monash.
- Information and supported referrals to free counselling and specialist support services.
- School Focussed Youth Service program that supports students in the 60 primary and secondary schools across Monash who are deemed to be at risk of disengagement
- Capacity building workshops such as understanding mental health.
- Advocacy Monash Youth Services and Monash's Youth Committee successfully advocated for the provision of additional mental health services in Monash, resulting in the establishment of a Headspace service in Syndal.

See also Snapshot 5: Connected.

LGBTIQA+

While most people who identify as LGBTIQA+ (Lesbian, Gay, Bisexual, Transgender, Intersex and Queer/Questioning) live happy, healthy lives, people who identify as LGBTIQA+ are also overrepresented in mental health statistics.

The LGBTI Health Alliance reports that compared to the general population, LGBTQIA+ people are more likely to attempt suicide in their lifetime, specifically:

- LGBTIQA+ young people aged 16 to 27 are five times more likely to attempt suicide.
- Transgender people aged 18 and over are nearly eleven times more likely to attempt suicide.
- People with an intersex variation aged 16 and over are nearly six times more likely to attempt suicide.

• LGBT young people are more likely to attempt suicide if they have experienced abuse and harassment.

Other statistics for LGBTIQA+ populations include:

- 16% of LGBTIQA+ young people aged 16 to 27 reported that they had attempted suicide
- 27.8% of bisexual people aged 18 and over reported having attempted suicide
- 48.1% of transgender and gender diverse people aged 14 to 25 have attempted suicide in their lifetime
- 19% of people with an intersex variation aged 16 and over had attempted suicide on the basis of issues related to their intersex status
- 8% of Same-Gender Attracted and Gender Diverse young people between 14 and 21 years had attempted suicide, 18% had experienced verbal abuse, and 37% of those who experienced physical abuse."¹⁰⁰

LGBTIQA+ youth frequently report facing discriminatory barriers and "can experience issues that impact their health, such as difficulty coming out, finding support and services, managing housing and homelessness, finding sexual health information, managing alcohol and other drug use and maintaining good mental health." ¹⁰¹

Monash Health and Wellbeing Survey (2021)

What young people said about mental health and loneliness

- 72% of young people thought the arts and culture in community life/for was "very important" or "somewhat important" for their mental wellbeing.
- 72% of young people were "very confident" (30%) or "somewhat confident" (43%) to have a conversation with a family or friend about mental health, however 28% were 'not confident".
- 76% know where to seek further information and support if they needed help for a friend or family member with mental health concerns, while 20% were "unsure" and 4% "did not know".
- 54% of young people said they felt lonely "some of the time" and 22% felt lonely "often".

Words young people used when describing feeling lonely

- "Isolating"
- "embarrassed"
- "depressing"
- "difficult"
- "empty"
- "the world around me no longer has any colour or sound to it"
- "don't feel as if I belong"
- "isolating and debilitating"
- "worthlessness and low self-esteem"
- "anxious"
- "hard to breathe"
- "inside a box you can't get out"

Healthy Minds and Older People

Monash Council aims to strengthen our community where older people's skills and experiences are valued and opportunities to participate in all aspects of social, community and public life is available and enhanced.¹⁰²

Monash Council plays an important role in supporting the mental health and wellbeing of older residents through:

- Providing in-home support services funded by the Commonwealth Government
- Coordinating the Positive Ageing Lifestyles Program
- Providing Positive Ageing Centres, with day programs for people with dementia
- Combating ageism

As an Age Friendly Community, Monash has been working toward the recommendations as identified in The Commission for Victorians 'Ageing is everyone's business - a report on isolation and loneliness amongst senior Victorians'. Part of this process is to be aware of and respond to the changing needs and emerging issues that impact our older residents.

Over the next four years social isolation, loneliness, ageism, technology and Dementia Friendly will be priority areas of our Age Friendly journey as we aspire to keep building on our seniors' access to services and involvement in their local community.

Dementia

Dementia describe a collection of symptoms caused by many different disorders that affect the brain. It is not a normal part of ageing, however most people with dementia are older. 104

Dementia is the leading cause of death in Australian females and the second leading cause of death of Australians. ¹⁰⁵ 118,000 Victorians were estimated to be living with dementia in 2020, which is expected to increase to 301,000 people by 2058. ¹⁰⁶

The most recently available data at local government level shows the number of people in the City of Monash with dementia in 2016 was nearly 3,800 people, the third highest of Victorian municipalities. The number of Monash residents estimated to have dementia by 2050 is estimated at almost 7,700, more than double the rate in 2016. 107

Depression

While there is no evidence that ageing itself is a risk factor for depression, and no precise data on rates of depression in older people, the cumulative challenges of risk factors such as chronic illness, decreased mobility and social isolation, increase the risk of depression for older people. It is estimated that 10 to 15% of older people may have depression, and it is even higher for people living in aged care (around 30%). ¹⁰⁸

See also Snapshot 5: Connected.

Monash Health and Wellbeing Survey (2021)

What older people said about mental health and loneliness

Mental health

- 94% of older people who answered the survey were "very confident" (45%) or "somewhat confident" (49%) to have a conversation with a friend or family member about mental health.
- 65% know where to seek further information or support if they needed help for a friend or family member with mental health concerns, while 11% did not and 23% were "unsure".
- 81% thought that the importance of the arts and culture in community life/for their mental wellbeing was "very important" (39%) or "somewhat important" (42%).

Loneliness

- 55% "hardly ever" or "never" felt lonely.
- 40% felt lonely "some of the time"
- 5% felt lonely "often"

Words older people used to describe loneliness

- "wanting people talk to"
- "not being welcomed"
- "difficult"
- "abandoned"
- "Daunting"
- "lost and unconnected to the rest of the world"
- "very lonely"
- "not being able to share happy events and activities with others"
- "isolation"
- "irrelevance to others"
- "worthless and un-needed"
- "unimportant"
- "having no where to go"
- "lack of motivation and interest"
- "sad"
- "feeling alien"
- "anxious"
- "overwhelmed"
- "lonely"
- "hard"
- "Left out"
- "I didn't feel comfortable"
- "feeling down"
- "depressed and unhappy"
- "questioning the point of living"
- "vulnerability"
- "isolation"

Snapshot 4: Healthy Environments

In this snapshot we explore how we foster, develop and build healthy environments that promote health and wellbeing by:

- Creating spaces that ensure community needs, both now and into the future, are central to the physical design of our buildings.
- Providing accessible public open spaces for sport, play, recreation and active transport.
- Enhancing **liveability** by regularly considering how the community measures liveability and refining our approaches based on what the community tells us.

The Department of Health, in partnership with the Municipal Association of Victoria, Victorian Local Governance Association, local governments and other stakeholders, developed the "Environments for Health" framework. The Environments for Health framework for municipal public health planning incorporates an awareness of the social, economic, natural and built environments and their impact on health and wellbeing. The framework encourages municipal public health planning of a high standard and consistency in scope and approach across the State, while still valuing diversity. 109

Social Environment and Health

Monash General Wellbeing

Monash residents reported similar wellbeing to all Victorians in the most recent VicHealth Indicators Survey. Residents gave their wellbeing an average score of 77.2 out of 100, compared to the Victorian average of 77.3. There has been no significant change in subjective wellbeing for Monash between the 2007, 2011 and 2015 surveys.

Life satisfaction measures how people evaluate their life as a whole. When asked to rate their general satisfaction with life on a scale from zero to 10, residents of Monash reported an average score of 7.7. This is similar to the Victorian life satisfaction average score of 7.8. ¹¹¹

Respondents of the Monash City Council 2019 Community Satisfaction Survey were asked to rate their agreement with seven statements regarding the local community and sense of community.

Survey respondents rated their agreement with the following seven statements relatively strongly out of ten:

- Monash community is accepting of people from diverse cultures and backgrounds (weighted average score for agreement out of ten - 8.12)
- Monash community has access to adequate community services (7.46)
- It's easy to find out what services are available for me/us (7.46)
- It's easy to find out about local activities and events available locally (7.25)
- I/we feel part of the local community (7.11)
- I/we feel connected to our neighbours (6.94)
- There are adequate opportunities to socialise and meet people (6.82).

Community Safety – feeling safe

Most (93.3%) Monash residents in the most recent Vic Health 2015 Indicators survey agreed that they felt safe walking alone during the day, which is similar to the Victorian estimate (92.5%). 113 Just

under six out of 10 (58.2%) Monash residents agreed that they felt safe walking alone in their local area after dark, compared to the Victorian estimate (55.1%), indicating that residents in Monash feel slightly safer. ¹¹⁴ There has been no significant change in perceptions of safety for Monash between the 2007, 2011 and 2015 Vic Health Indicators surveys. ¹¹⁵

Similar results have been found in Monash's Community Satisfaction Survey. In 2019, respondents were asked how safe they felt in public areas both during the day and at night, on a scale of 0 "very unsafe" to 10 "very safe". During the day Monash scored a weighted average score out of ten of 8.26 during the day and 6.90 at night for feelings of safety, compared with metropolitan Melbourne which scored a very similar 8.25 during the day and 6.84 at night. 116

Monash Council is committed to safer public places through using Crime Prevention Through Environmental Design (CPTED) principles.

Refer to Snapshot 8: Safe Communties.

Mental/Emotional Wellbeing and Social Capital (resilience)

The mental wellbeing indicators were level of resilience, indicators of neighbourhood connection and trust, and attitudes to gender equality in relationships.

In the most recent Victorian Health Indicators Survey, Monash residents reported an average resilience score of 6.2. This is similar to Victorian residents, who reported an average resilience score of 6.4.¹¹⁷ The proportion of Monash residents who agreed that people in their neighbourhood are willing to help each other out was 69.0%, which is higher than the Victorian estimate (61.0%).¹¹⁸

A similar proportion of Monash residents agreed that people in their neighbourhood can be trusted (69.9%), compared to the proportion of Victorians who agreed (71.9%). ¹¹⁹

The 2019 Victorian Population Health Survey¹²⁰ asked several questions about social capital, with data available at a regional level. Monash is in the Inner Eastern Region, together with Boroondara, Manningham and Whitehorse local government areas. The Inner Eastern Region scored similarly to Melbourne and Victoria for the following:

- 79.5% had spoken with five people or more 'in the previous 24 hours' while 2.7% had spoken to no one.
- Most people said that they have 'family, friends and /or neighbours as social source of support', while 1.2% said they had no source of support.
- 69.5% felt social and emotional support was available 'always or usually', while 8.3% said they 'rarely or never' had social support available.
- Around one in five people said that they were a member of a sports group (23%), a religious group (19%) or a professional group (21.8%).
- 57.7% said 'yes definitely' that they had feelings of safety while walking down their street at night.
- Just over one in five (21.6%) said felt that they 'never' had an opportunity to have a real say on issues important to them, while one in four Victorians (25.3%) felt the same.

In the following categories, the Inner Eastern Melbourne area scored statistically significant and measurably higher than for Victoria, indicating higher levels of social capital.

- 33.4% felt that 'most people could be trusted', compared with 26.4% of Victorians.
- 64.1% agreed that 'multiculturalism made life in their area better' compared with 55.6% of Victorians

Refer also Snapshot 3: Healthy minds for more information

Economic Environment

Employment

The industry that generated the most jobs in Monash (employed in Monash regardless of where employees live) in 2019/2020 is Health Care and Social Assistance, with 20,479 local jobs. The next two largest industry employers are Education & Training, and Manufacturing. 121

In the year ending 2020, the City of Monash's Gross Regional Product represented 3.94% of the Victoria's Gross State Product¹²² and local jobs contributed to 4.3% of Victoria's employment.¹²³

City of Monash resident workers (employed residents regardless of where they work) top three industry employers are Health care and social assistance, Professional, scientific and technical services, and Retail trade. The top three professions are Professionals, Clerical & Administrative Workers, and Managers. 125

Income

The City of Monash local labour force has a higher proportion of people with medium high and high incomes than Victoria. In 2016, 29.8% of the local Monash labour force income was in the highest quartile of income, compared with 25% for Victoria. City of Monash resident workers are also more likely to have a higher income with 28.3% earning in the top quartile (25%) of income distribution in Victoria. 127

Housing Valuation in Monash

At June 2018 the median house value in the City of Monash was \$1,244,926, substantially higher than that for Victoria (\$670,061). 128

Transport Access and Use

The City of Monash is served by the Monash Freeway, Dandenong Road, North Road, Wellington Road and the Dandenong and Glen Waverley railway lines, 35 bus routes and several bike paths.

The State Government has announced their intent to build a new suburban rail loop, with the first stop starting near Southland in Cheltenham and connecting to Box Hill, passing through the City of Monash, with stations at Glen Waverley, Monash University and Clayton.¹²⁹

Travel to work patterns in 2016 are similar when compared with Greater Melbourne, but with more using the train in Monash (15.1% compared with 11.5% for Greater Melbourne), slightly more using bus (2.1% compared with 1.5%) and less using walking only (2.3% compared with 3.0%) or bicycle (0.7% compared with 1.4%). 130

In 2017 Council adopted Monash's Integrated Transport Strategy 2017-2037. This strategy provides an overarching framework to ensure that our city remains an accessible and vibrant place with sustainable transport choices for years to come.¹³¹

Natural Environment and Health

Land Usage

The City of Monash is a predominantly residential area, with substantial industrial, commercial and recreational areas. The City encompasses a total land area of 81 square kilometres. Monash is known for its 'garden city' character. In total around 14% of land in Monash is open space. This includes Council land and other public land owned or managed by other authorities such as Parks Victoria, VicRoads and Melbourne Water, as well as private open space used by the public (such as golf courses). Monash also has committed to increasing canopy vegetation coverage to 30% of the municipality on both public and private land by 2030. More trees and a green environment keeps areas cooler and provide positive mental health benefits. 133

Open Space and Recreational Precincts

There are numerous bike paths including: Scotchman's Creek Trail, Waverley Rail Trail, Gardiner's Creek Trail, The Djerring Trail and Dandenong Creek Trail. 134

Walking Trails

Walking is one the most vital things you can do for your mental and physical well-being. New physical activity guidelines suggest we should aim for at least 60 minutes of physical activity per day. Walking can increase cardiovascular fitness, strengthen bones, reduce excess body fat, and boost muscle power and fitness. ¹³⁵

Monash offers local parks, bushland areas and reserves for residents to enjoy the sights, physical and psychological benefits of walking and spending time in nature. The City of Monash also has a range of walking trails including: Damper Creek Path, Freeway Reserve – Fitness by the Freeway, Gardiners Creek Trail, Glen Waverley Historical Walk, Dandenong Creek trail, Oakleigh Historical Walk, Scotchman's Creek Trail, Valley Reserve Path and other walks in Monash. 136

Environmental Sustainability, Climate Change and Health

Climate Change

Victoria is already experiencing the impacts of a changing climate. This has been validated by long-term scientifically measured records, and is impacting us in the following ways:

- The average temperature across Victoria has warmed by just over 1.0°C since 1910.
- Victoria's cool season rainfall has declined over the last 30 years
- The average sea level has risen by approximately 2mm per year since 1966 for Melbourne.
- Both dangerous fire weather and the length of the fire season across southern Australia has increased.¹³⁷

If the current rate of climate change continues, by the 2050's Victoria is likely to experience "double the number of very hot days each year compared to the 1986–2005 average" (refer figure one).

In some areas of Monash, temperatures are up to 10 degrees hotter due to a lack of vegetation and predominance of heat absorbing artificial surfaces. 139

Physical Health Effects

The health impacts of Climate Change relate to mitigating effects and community adaptation to the effects of climate change. There are both direct and indirect effects of climate change on health.

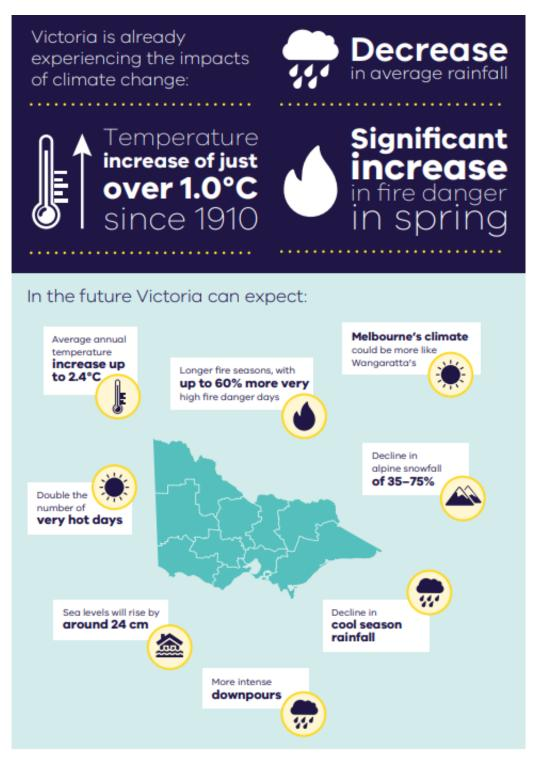
Direct effects of climate change that affect health include an increase in extreme heat days, bushfires, floods and drought. Indirect effects of climate change that affect health include incidents of poorer air and water quality or hardship disproportionately felt by those lower socio-economic resources, age and other factors, such as less ability to mitigate heat effects (refer Snapshot Four: Figure 2).

Snapshot 4: Figure 2 describes the range of health conditions that can be exacerbated by climate change:

- respiratory diseases
- cardiovascular diseases
- infectious diseases
- mental illness
- allergies
- injuries
- poisoning
- undernutrition

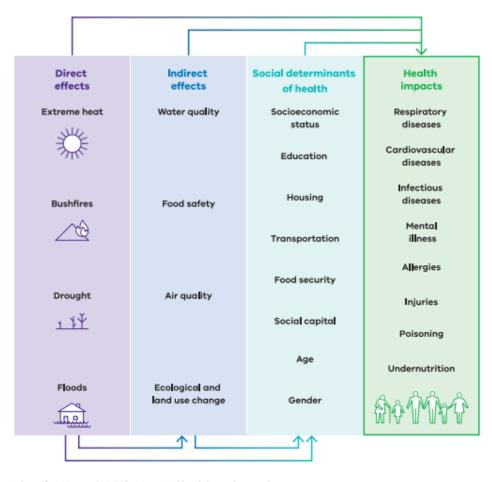
For example, the most significant health impact likely to occur is an increase in deaths and strokes due to heatwaves.

"In Victoria during the heatwave of 2009, there were 374 excess deaths* and a 12 per cent increase in public hospital emergency department presentations." ¹⁴⁰



By 2050s under high emissions, compared to 1986–2005

Snapshot 4: Figure 1 Victoria's Climate Science Report 2019 expected climate change 141



Adapted from Watts et al. 2015, The Lancet, Health and climate change: policy responses to protect public health²

Snapshot 4: Figure 2 Direct and indirect effects of climate change on health 142

Heat waves particularly affect groups who are less able to regulate their temperature, such as babies and children, older people and people with cardiovascular and chronic respiratory diseases. Possible health impacts of heatwaves include heatstroke, stroke, exacerbation of existing medical conditions and death. It is estimated that there may be around 400 deaths each year due to heatwaves by 2050. 143

Mental Wellbeing Impacts

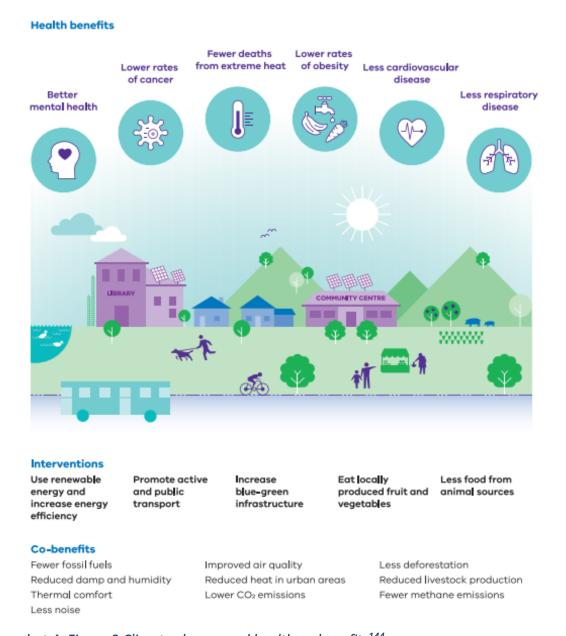
Mental health impacts can be a result of social, economic and environmental disruptions due to climate change, such as stress from: physical health impacts, bushfires, floods, drought, financial and relationship stress, food and water shortages, changes to employment, damage to infrastructure, displacement of communities. Bushfire survivors report experiencing post-traumatic stress disorder.

Research conducted by Monash Council found that nearly two thirds of local community members worry about climate change "always" or "often".

Health benefits of adapting to and/or mitigating climate change

There are many health benefits to adapting to climate change and in behaviours that mitigate climate change.

Snapshot 4: Figure 3 describes how healthy behaviours such as increasing physical activity and eating more nutritious food is also good for the environment. Behaviours that reduce fossil fuel use, improve air quality and increase plant shade are also good for physical and mental health.



Snapshot 4: Figure 3 Climate change and health co-benefits¹⁴⁴

The following behaviours are both good for physical health, mental health and wellbeing, and are beneficial to the environment:

- eating more fruit and vegetables and less foods from animal sources
- eating less packaged foods and more local foods
- using renewable energy and increasing energy efficiency
- using your car less and walking and cycling more, and
- spending more time in natural environments (including gardening, planting more vegetation, especially canopy trees, and valuing nature) (Refer Figure 3).

Increasing these healthy behaviours above will likely *improve* mental health and *decrease* respiratory and cardiovascular diseases, heat related deaths, rates of some cancers and obesity (refer Figure 3).

Nature, Health, Wellbeing and Children

Spending time nature has many benefits for children (refer Snapshot 4: Figure 4) including:

- better growth
- better eyesight
- increased Vitamin D levels
- increased physical activity
- reduced stress.

NATURE CAN IMPROVE HEALTH AND WELLBEING

Spending time in nature provides children with a wide range of health benefits.

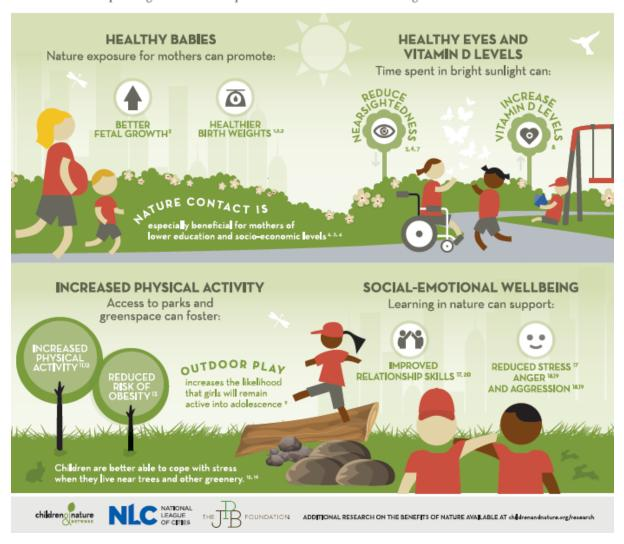


Figure 4: Nature, Health, Wellbeing and Children 145

Monash Council

The Climate Change Act requires local government to have regard to climate change when preparing statutory municipal public health and wellbeing plans under the Public Health and Wellbeing Act. 146

Council has set strategic directions related to climate change through **Monash Council's Environmental Sustainability Strategy 2016-2026**, that explores the current and emerging sustainability issues facing the City of Monash and its residents. The strategy sets Council's environmental goals for the future and proposes actions that will help to reach these goals. The tenyear Strategy provides direction and actions required to integrate sustainability practices into Council operations, as well as its community programs and services. ¹⁴⁷ The Strategy's seven priority areas are:

- 1. Built Environment
- 2. Urban Ecology
- 3. Climate Change
- 4. Waste and Resource Management
- 5. Integrated Water Management
- 6. Partnerships and Leadership
- 7. Education, Engagement and Reporting

Some actions from this strategy include:

- Maintaining and improving the municipality's tree canopy cover and ecological health, on average we plant 7,000 trees and 100,000 shrubs, trees and grasses each year.
- Reducing the amount of waste sent to landfill through recycling of food and packaging, community education to encourage avoidance and use of recycled content materials.
- Appointment of Water Sensitive Urban Design Officer to optimise the use of water across the
 environment to create relaxing blue and green spaces like rain gardens, and reduce Council's
 use of fresh water through storm water capture and reuse, and create.
- Business Energy Saver program to assist businesses to reduce costs through low or no cost energy efficiency measures.
- Encourage more environmental sustainable design so our buildings are more resilient to climate change.
- Increasing knowledge of (and encouraging) Council staff and our community to understand environmental sustainability concepts and to implement solutions and integrate into strategic documents
- The Environmental Upgrade Finance program to assist Monash businesses to save money and improve their economic and environmental performance. Six business to date have invested in 1.5MW of solar and other energy efficiency measures.
- Monash Gardens for Wildlife and Green Shoots program
- Actively addressing dumped rubbish (part of a Council performance measure)
- Composting (discounted compost bins or worm farms)
- Energy Projects we have installed solar on 8 Council buildings
- Solar Savers for community and business
- Sustainable lighting we have upgraded 8,200 street lights to environmentally efficient lighting plus upgraded lighting on some sportsgrounds to environmentally efficient LEDs.
- Advocating we advocate to state and federal governments on climate change issues through the Eastern Alliance for Greenhouse Action with seven other Councils.

In 2020 Monash Council pledged to achieving net zero carbon emissions by 2025 as part of a raft of strategies to tackle climate change. A clear path to achieving net zero carbon is set out in the Monash Zero Net Carbon Action Plan. The Action plan also addresses community greenhouse gas emissions, including the role of waste reduction and adaptation as well as urban forestry. Since July 2021, council is sourcing 100% renewable electricity, reducing emissions by 60% for all our buildings including community facilities and libraries. Monash Urban Biodiversity Strategy – a ten year plan for increasing biodiversity, particularly in Council's 260ha of bushland reserves, and wetlands and waterways. Actions include the Greenshoots program to create awareness of the benefits of connection to nature.

Other key Monash plans relating to environmental sustainability include the:

- Monash Open Space Strategy
- Urban Landscape and Canopy Vegetation Strategy
- Street Tree Strategy
- Integrated Transport Strategy

Monash Council has an Environmental Advisory Committee to guide council climate and environmental action from a community perspective. Council also works in partnership with many organisations to create positive change across the municipality: Department of Environment, Land, Water and Planning (DELWP); Eastern Alliance for Greenhouse Action (EAGA); LG Pro Behaviour Change Network (BCN); Melbourne Water; Metropolitan Waste and Resource Recovery Group (MWRRG); Monash University; Municipal Association of Victoria (MAV); Parks Victoria; Port Phillip and Western Port Catchment Management Authority; Sustainability Victoria; and The University of Melbourne.

Climate change poses a challenge and an opportunity for improving the health and wellbeing of Monash residents. A healthy environment is essential to the health of the Monash community.

Monash Health and Wellbeing Survey (2021)

What the community said.

In the Monash Health and Wellbeing Survey (2021) 86% of the 375 survey respondents said that they worry about climate change 'always', 'often' or 'sometimes'.

The most important priorities for Council to do to support residents in addressing climate change, as deemed by the survey respondents, were:

- More green spaces, supporting a rich biodiverse environment to enjoy (82%)
- More tree canopy cover to provide cleaner air and shade (76%)

What primary school children said when asked 'do you worry about climate change?' as part of the Monash Health and Wellbeing Plan 2021-2025 consultation.

- "I am a bit worried about climate change, like if it causes droughts or floods."
- "Yes because the animals are dying."
- "I'm not that worried about climate change, but it is getting more hot."
- "I'm worried about climate change because it impacts us and others, plants and animals."
- "Yes I am worried about it, it affects many people. And affects animals too!"
- "Yes because I don't want the polar bears to DIE!"
- "Yes because of the polar bears."
- "Yes, because it will eventually change the world, and impacts our everyday lives."
- "Yes because I don't like earth getting hotter and hotter. We need cold weather sometimes."
- "Yes because people who are in poverty can get cold if they have no shelter."
- "Yes I am worried about climate change because it can affect peoples and animals lives."
- "Yes I do, there is no planet B! And I don't want Antarctica to melt."
- "No because I think the grownups will think of something."

Comments from Monash residents about trees from "National Tree Day 2020, Residents share their favourite local trees":

"We must not destroy nature with too much concrete, buildings or roads. The birds, butterflies and insects need the trees to survive. People need nature so that they can enjoy walking and

Monash Health and Wellbeing Survey (2021)

What the community said.

relaxing. To view flowers, nests in trees and raindrops on the leaves is more pleasant, compared to watching road signs, poles and traffic lights, as these are more stressful." - Deborah

"...In summer, the difference between walking or sitting under a tree when it is really hot is just amazing, and always a great reminder of how much more bearable the temperature is when you are in the shade. It never ceases to surprise me." - Veronica

Snapshot 5: Connected

A City which actively listens, engages and values community voice in shaping its own future.

In this snapshot we explore how Monash residents participate in their community. We are interested to understand the different ways our community is engaged, the types of programs and activities they participate in, including creative expression.

Participation is important. Being part of a community can have a positive effect on mental health and emotional wellbeing and can provide a sense of belonging and social connectedness. There is a strong link between inclusion and mental health.¹⁴⁸

"By providing opportunities for people to connect with others, join a group and be engaged in local activities, councils can improve the mental health and wellbeing of their residents. Communities with high levels of social cohesion, including participation by individuals in community organisations and activities, typically have better health than those with low levels". 149

Participation is also strongly linked to belonging and loneliness.

For more information about belonging and loneliness, refer to Snapshot 3: Loneliness

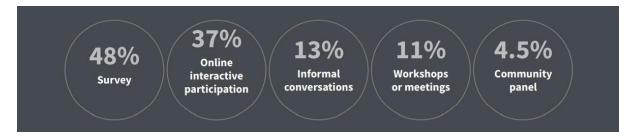
Monash Community Engagement

Monash Council recognises that the involvement of the community in making decisions and plans is fundamental to good governance. The Monash community is culturally diverse and engaged, rich with experience and expertise. Community participation in the democratic process is important. An empowered community is one that contributes to and actively participates in decisions that affect their lives.

Monash Council is committed to providing opportunities for our community to influence the decisions, policies and plans of Council by their participation in the community engagement process, lending us their experience and expertise. Community engagement describes the range of activities aimed at increasing community awareness and participation. Monash Council has both a Community Engagement Policy¹⁵⁰ and a Community Engagement Framework¹⁵¹.

The Community Engagement Framework applies to the projects and decisions you find on Council's Shape Monash webpage¹⁵². Shape Monash is Council's website for the community to tell us what they think to help shape our city and is guided by the Monash Community Engagement Policy and section 55 of the Local Government Act 2020.

When creating the Community Engagement Framework, the community told us that they prefer to participate by survey (48%), online interactive participation (37%), informal conversations (13%), workshops or meetings (11%) and a community panel (4.5%) (refer Snapshot 5: Figure 1). The community also told us that they are most interested in participating in decisions on the physical environment (26%), Council plans and policies (20%), community wellbeing services (20%), research and evaluation (15%) and Council regulations (12%) (refer Snapshot 5: Figure 2).



Snapshot 5: Figure 1 How the Monash community like to participate in Council community engagement

Decisions about the physical environment	26%
Council plans and policies	20%
Community wellbeing services	20%
Research and evaluation	15 %
Council regulations	12%

Snapshot 5: Figure 2 What the community is willing to participate in engagement on

Engaging with different groups in Monash

The City of Monash has programs to specifically engage and consult with different groups.

Council's Multicultural Ambassadors (as part of the Hello Neighbour Project, part funded by the Victorian Government), Youth Ambassadors and Age Friendly Ambassadors are volunteers that are trained and supported to specifically seek the views of people from culturally and linguistically diverse backgrounds, young people and seniors.

Monash has a number of advisory committees that are an important link between Council and community interest groups, to provide feedback on local projects and a way for Council to engage with the local community. Advisory committees and reference groups that support the implantation of Council's Municipal Public Health and Wellbeing Plan include:

- Monash Disability Consultative Committee
- Gender Equity Advisory Committee
- Monash Youth Committee
- Multicultural Advisory Committee
- Positive Ageing Network Forum
- Positive Ageing Reference Group
- Monash Gallery of Art Community Asset Committee
- LGBTIQA+ Advisory Committee

As part of the 2017–2021 A Healthy & Resilient Monash: Integrated Plan, the City of Monash is committed to being a Child and Young People Friendly City (CYPFC) and has endorsed the Victorian Charter for Child Friendly Cities and Communities. As a result, we have put in place a number of strategies to ensure that we view and interact with children as active citizens of Monash, including:

- Junior Advisory Group Council undertook an 18 month trial of a Junior Advisory Group
 giving primary school students the opportunity to be active citizens and engage with Council.
 The idea for the Junior Advisory Group came from consultation on the Child and Young
 People Friendly City project. The aim is to allow all residents of Monash, regardless of their
 age, to be included and participate in decision making and the future vision for Monash.
- Monash Student Space Newsletter content for each newsletter is selected and written by children, and most of the decisions regarding the look and feel of the bulletin are made by the committee of students that oversee the publication of each newsletter. All primary school and high school students from the Monash community are welcome to submit content.

Community Participation

Our residents however participate in the community in a range of ways that do not necessarily involve a contribution to Council's decision making but are just as important.

There are a number of measures that can help provide an understanding of the level of engagement in our community, such as the level of volunteerism, attendance at community events, membership of a group and Library visitation (refer to Snapshot 5: Tables One and Two below).

Snapshot 5: Table One Type of engagement 153,154

TYPE OF ENGAGEMENT	Monash %	Victoria %
Volunteers	19.3%	17.6%
Attended a local community event	44.2%	55.7%
Are members of a sports group	23.4%	26.5%
Are members of a religious group	22.5%	17.9%

Monash City Council client data provides some insight into Monash resident participation in these types of activities. Note the data below was taken from 2018/19 to give insight into usual participation. Due to the COVID-19 pandemic restrictions in in 2020 and 2021, numbers were different to a typical year. Library visits were significantly impacted by the lockdowns in 2020/21 with 293,525 visits and 28,132 attendances at live and online events and programs.

Snapshot 5: Table Two: Participation in selected Council services and programs¹⁵⁵

ACTIVITY	VISITS
Leisure and Aquatic Facilities	1,658,685
Library visits	975,596
Library events and programs	75,000+
Arts, Culture and Events programs	45,000+
Monash Youth Service Events	3,800+

The positive impacts of artistic, creative and cultural activity/participation

There are many proven health and wellbeing benefits of engaging in cultural and creative activities, including improved physical and mental health and developing social connection to others.

A range of studies have found that access to cultural and creative experiences helps to build social cohesion and results in multiple positive outcomes: "community, belonging, and trust; enhances empathy and inclusion; helps combat the growing issues of loneliness and isolation; assists individuals and communities to recover from disasters and trauma; and makes cities, suburbs and regions more liveable." 156

There is substantial evidence that arts and culture improve the health and wellbeing of communities and act positively on the social determinants of health. Furthermore, active involvement in arts and cultural programs has been found to mitigate the risks of dementia.¹⁵⁷

Used in education, arts and culture have been shown to mitigate disadvantage, particularly with students who are socio-economically disadvantaged and/or at risk of disengaging from school or expressing behavioural difficulties. 158

Australians value culture and creativity. More than four in five Australians attended cultural venues in 2017-18. Research shows that nearly a third of Australians are active in personal creative pursuits. Involvement with arts and culture, either through actively participating or more passive appreciation, has been found to "increase feelings of wellbeing, belonging and happiness; help individuals process trauma and overcome conflicts with others; and help develop intellectual and social skills, as well as building social and cultural capital." ¹⁵⁹

Monash Gallery of Art (MGA)

An initiative of the City of Monash, MGA opened in 1990. Located in Wheelers Hill, MGA is a key cultural facility and a popular destination for those interested in art and photography from across Melbourne.

MGA is the Australian home of photography and inspires audiences to embrace, explore and value photography. MGA is the only cultural institution in the country whose collection is focussed solely on Australian photography and MGA engages local, national and international audiences in arts and cultural experiences.

MGA holds a collection of almost 3400 nationally significant Australian photographic works.

On average, MGA stages four large exhibition seasons and one art prize each year. The William and Winifred Bowness Photography Prize aims to promote excellence in photography.

A range of innovative and stimulating public programs and special events are held in conjunction with exhibitions, including artist talks, guided tours for schools and community groups, a dementia friendly program in partnership with a local aged care facility and concerts.

MGA also presents works from its important collection to a national audience through travelling exhibitions.

Arts, Culture and Events

Monash's Arts, Culture and Events - delivers a variety of cultural services to the Monash community, including cultural development, public art, community art projects, festivals and events.

Arts and cultural projects celebrate cultural diversity, encouraging artistic expression, critical thinking, new learning, inspiration and providing opportunities for community to participate in activations that enhance understanding and appreciation of the arts.

Our Community Arts Projects included:

- Annual NAIDOC Week cultural program to celebrate the past and contemporary heritage, culture and achievements of Aboriginal and Torres Strait Islander peoples
- A community animation with Kutcha Edwards
- Corporate Portraits: Caregivers Mural
- Flavours of Monash Community Cookbook, podcast series and cook-along videos
- Bunjil paper animation video
- Post your Postcard Project
- Street Art Projects
- Digital Stories Project
- Euneva Art Project

Council also holds several festivals and events each year for the community to enjoy, including opportunities to showcase local performing and visual artists. Events include: Clayton Festival, Carols by Candlelight, Live at Warrawee, Winter Concert Series, Australia Day activities and the Monash Arts Expo.

In addition to MGA, Monash also has several arts venues and facilities, including:

- The Track Gallery at Mount Waverley Community Centre, providing exhibition opportunities to local artists and community groups.
- The Clayton Theatrette at Clayton Community Centre, that is available to hire for small theatre and dance productions, movie screenings and community events.
- Temporary performance, exhibitions or activations available in open space.

Neighbourhoods and Place

Council recognises that one of the most important factors to influence a person's well-being is whether they feel that they belong. It is important to Council that members of the community feel accepted and connected with the people and places where they live. When people feel that they belong, they are more willing to participate and inspired to show leadership within their neighbourhoods and local communities. Monash Council delivers a range of programs and services that encourage residents to engage with their community and support those around them.

Council developed community action plans and continues to implement these plans, together with the local community, for:

- Oakleigh¹⁶⁰
- Ashwood Chadstone¹⁶¹
- Mulgrave¹⁶²
- Notting Hill¹⁶³

Although delayed by COVID-19, Council is also in the process of developing a Glen Waverley Community Action Plan.

These are all place-based plans, developed in consultation with the community, for implementation through Council and community partnerships including local leadership groups in Oakleigh and Mulgrave. By facilitating direct participation and local leadership from members of these neighbourhoods, Council brings people together and fosters greater pride in the places where people live, work and play.

Neighbourhood Houses

Neighbourhood houses

Neighbourhood Houses have a key role in providing inclusive programs and activities in their local community. In 2019/20, in the most recent survey data available from Neighbourhood Houses Victoria, 184,900 Victorians visit Neighbourhood Houses across the state in an average week. In 2019, 457,000 people attended events run by neighbourhood houses, including markets and festivals.¹⁶⁴ During the COVID pandemic of 2020, a number of the Neighbourhood Houses provided food relief to their local communities. They responded to requests for food parcels and other support materials across the municipality.

Neighbourhood houses play a crucial role in creating a sense of belonging amongst local residents, particularly those that may feel socially isolated. Neighbourhood houses welcome people from all walks of life, all abilities and all ages to create connections they may not otherwise have made. ¹⁶⁵ Neighbourhood houses bring people together to connect, learn and contribute in their local community, using a community development approach.

Monash's 10 neighbourhood houses provide supportive and friendly spaces where people can come together to share mutual interests, learn new skills, and support one another. They each offer a unique and broad range of social, educational, recreational and support programs and activities. ¹⁶⁶

Monash's neighbourhood houses are all not for profit, community-managed organisations and their programs are developed in consultation with and in response to the local needs and interests of the community around them.

Membership of groups

Our residents participate in the community in a range of ways that do not necessarily involve Council. The 2016 Census found that nearly one in five who live in the City of Monash volunteer (19.3% of Monash residents, 17.6% of Greater Melbourne residents).

The 2019 Victorian Population Health Survey found that in the Inner Eastern Region (the lowest level that data is available at and includes City of Monash) shows that membership of a group is higher than for Metropolitan Melbourne (refer Table Three below).

Snapshot 5: Table Three Membership of an organised group, inner eastern Melbourne¹⁶⁷

Membership of an organised group		Metropolitan areas in Victoria %
Sports	23.0	22.6
Religious	19.0	16.2

Membership of an organised group		Metropolitan areas in Victoria %
School	10.8	11.8
Professional	21.8	20.9
Other	20.2	18.1

^{*} Note: Inner Eastern Melbourne comprises of the Cities of Monash, Boroondara, Manningham and Whitehorse.

Every stage of life brings its own unique opportunities and challenges.

As a community, we need to ensure that every person in their early years is given the very best start to life, as this is the foundation for who they will become. Young people have opportunities to feel valued and included. Families in all of their many forms require a range of supports in a busy world to assist them in being as strong as they can be. Adults may require a new type of assistance to support them into retirement and older age so that they can remain independent, healthy and active contributors to the community.

Included amongst all these stages are every variation of individuality. People experience different opportunities and challenges at different stages throughout their lives, and at Monash our goal is to support them all.

Monash Children, Young People and Families

Families form a significant part of the Monash community, with almost half of all households being homes where there are children or young people (45.6% of all households)¹⁶⁸. Children and young people in Monash are growing up in a place where they are highly valued, with strong communities and networks to support them to grow, learn and thrive from the time that they are born until early adulthood.

Council recognises that parents and family have the most significant influence on a child and young person's learning, development and wellbeing. Council is ideally placed to have a profound impact on the quality of life experienced by Monash children, young people and their families. We aim to provide Monash families with access to services that are family centred and responsive to their needs

In Monash, around 1600 new babies are born each year.

In 2021, there were 650 children enrolled in three year old kindergarten, and 1150 enrolled in four year old kindergarten.

In 2020 in the City of Monash around 13,500 students are enrolled in state primary school, 400 students enrolled in state special schools, 11,000 enrolled in state secondary schools, another 7,400 enrolled in Catholic schools and 4,150 in Independent schools. The last Census of Population and Housing showed 24,500 Monash residents were enrolled at University or TAFE. The last Census of Population and Housing showed 24,500 Monash residents were enrolled at University or TAFE.

Council supports children, young people and families during key life transition points through services such as:

- Maternal and Child Health
- Enhanced Maternal and Child Health
- Supported Playgroups

- Monash Family Services
- Brine Street Childcare and Kindergarten
- Monash Youth Services

Monash Council also facilitates the Monash Youth Committee (formerly Monash Young Persons Reference Group) and Youth Ambassadors and Junior Advisory Group.

Monash Maternal and Child Health supports the health and wellbeing of parents, carers and babies as a free health service offering information, guidance and support for:

- child health and development
- maternal and family health
- infant feeding including breast feeding, transition to solids and toddler foods
- community information and local supports
- safety and injury prevention
- sleep and settling
- toilet training
- infant and child behaviour
- child and parent relationships

as well as running:

- breastfeeding support services
- new parents groups (including in languages other than English)
- a sleep and settling program
- outreach and Enhanced MCH service

Early Years and Family Services

Supporting children's learning and health and wellbeing before they begin school will give them a greater chance of positive future. For children learning through play alongside the people that mean the most to them is a really positive experience for children.

Monash Council provides support that may assist parents, carers (including grandparents) to be the best parent/carer they can be through warm and friendly flexible playgroup hours run by Council at Child and Family Centres.

Council offers supported playgroups and maintains the kindergarten registry for the City of Monash.

Council supports early years education through the provision of three and four year old kindergarten facilities and through Brine St Child Care and Kindergarten.

Additionally Monash Family Services provides counselling and casework, as well as providing information, advocacy, and referral to other agencies and specialist services.

Child and Young People Friendly City of Monash

As part of the 2017–2021 A Healthy & Resilient Monash: Integrated Plan, the City of Monash is committed to being a Child and Young People Friendly City (CYPFC) and has endorsed the Victorian Charter for Child Friendly Cities and Communities.

As a result, we have put in place a number of strategies to ensure that we view and interact with children as active citizens of Monash, such as:

- Monash Student Space Newsletter
- Junior Advisory Group
- Volunteering opportunities for children
- The Victorian Charter for Child Friendly Cities and Communities

Council also has a Safeguarding Children and Young People Policy Statement and implemented Child Safe Standards. *Refer to Snapshot 8: Safe Communities*.

Monash Youth Services

In 2021 it is estimated there are 43,000 Monash young people aged 10-25 years, accounting for in nearly a quarter (23.5%) of all Monash residents.¹⁷¹ In the last Census Monash had a much larger proportion of 15-24 year olds (16.6%) compared with Greater Melbourne (13.4%).¹⁷²

Monash young people aged over the age of 15 are more likely to have completed year 12 or equivalent (67.9%) when compared to Greater Melbourne (59.4%).¹⁷³

Monash Youth Services provides generalist youth support, available to young people aged 10-25 years with a significant connection with the City of Monash.

Some of the services and programs within Monash to support young people include:

- Youth worker support, information and supported referral.
- School Focused Youth Service program that supports students in the 60 primary and secondary schools across Monash who are deemed to be at risk of disengagement.
- Programs and workshops that create opportunities for a youth voice, civic participation, capacity building and skill development including: Activate, Monash Youth Committee, Quiksound Productions, Youth Ambassadors and Monash Young Woman's/Men's Leadership Programs.
- Coordination of the Monash Youth Workers Network for youth workers in schools and community agencies.
- Power Neighbourhood House in Chadstone delivers a 'Connecting Teens' program for young people seeking to build confidence and social network.
- Advocacy.

Monash Positive Ageing

Ageing in Australia

Like most developed countries, Australia's population is ageing due to sustained low birth rates and increasing life expectancy. In Australia:

- 15% of people are aged 65 years and over
- around half of older people are women
- three in ten people aged over 65 years were born overseas (the majority in a non-English speaking country)
- one in eight older people were engaged in education, training or employment in 2016
- men and women who were aged 65 years in 2014 were statistically likely to live another 20 (20 years for men and 22 years for women).¹⁷⁴

Ageing in Monash

Monash has a relatively ageing population. In Monash in the 2016 Census:

- 17% of Monash residents were aged 65 years and over which is slightly higher than for Melbourne (14%) and Victoria (15%)¹⁷⁵. (In 2021 it is estimated that 16.4% of people in Monash, or 33,500 people, are aged 65 years and over, compared with 16.8% of Victorians).¹⁷⁶
- Many Monash residents aged 65 years and over were from a non-English speaking background (44%).¹⁷⁷
- Nearly one in every five people aged over 65 in Monash lives alone. The 2016 Census of Population and Housing found that, of approximately 31,200 people aged 65 and over living in a private dwelling in Monash, 5,900 lived alone (12% of men and 24% of women).
- Of older people who lived alone, 18%, or over 1000 people, also had a disability status. 179
- Compared with other Victorian Local Government areas, in 2016 Monash had the second highest number of people aged 85 years and over and the third highest number of people aged 65 years and over.¹⁸⁰

Monash residents have significantly higher life expectancy than the state average. The life expectancy of people born in 2007 is 85.8 years for females and 81.5 years for males, compared to 80.3 years (males) and 84.4 years (females) for Victorians. 181

In 2016, the City of Monash had one of the highest prevalence in dementia numbers (refer Snapshot 3: Healthy Minds).

In the 2019/2020 financial year, Monash Council delivered community based aged care services to around 3,600 residents. The largest service in terms of funding and demand was for domestic assistance.

Positive Ageing

Monash Council values the importance of maximising opportunities for older residents to participate in healthy activities and develop and maintain healthy lifestyles.

Monash Council plays an important role in supporting the health and wellbeing of older residents through:

- Providing in-home support services funded by the Commonwealth Government
- Coordinating the Positive Ageing Lifestyles Program
- Coordinating the Age Friendly Volunteers and activities, such as the increasing Places to Rest project
- Supporting The Positive Ageing Reference Group
- Providing Positive Ageing Centres, with day programs for people with dementia
- Running Age Friendly health, wellbeing and capacity building workshops and activities, and
- Advocacy
- Supporting healthy ageing in all policies
- Combating ageism

In 2021 Council conducted a comprehensive *Age Friendly Survey*. Over 1300 responses were received, including hard copy and online surveys, surveys in languages other than English and telephone surveys. The overall results of the survey were not available at the time of writing, however the telephone survey of 300

residents is available and found that Monash residents who participated in the telephone survey defined age friendly as one:

- that is equally inclusive, welcoming and accepting of all ages (29%).
- where facilities and services are accessible to older residents (15%).
- that looks after, cares for, and supports older people (15%). 182

Other responses included: being friendly and respectful to older residents (11%), catering for ease of mobility (including transport and parking) (9%), is comfortable, safe and secure (7%) and a city that aims communications at older residents (5%) and encourages social participation (5%).¹⁸³

Other findings from the telephone survey include:

- A majority (63%) of older people surveyed agreed that older people feel they are treated respectfully by the community as a whole.
- Most (59%) also reported that they sometimes face discrimination because of their age.
- More older people agreed than disagreed that older people are recognised by the community for their contributions (48% agree).
- Most (87%) agreed that a range of health and community support services are accessible and available.
- The majority agreed that older people are encouraged to remain engaged in their community (61%), and that a range of interesting volunteering opportunities available (60%).
- Less than a quarter (23%) of residents agree that older people are well represented on local boards and committees, while more report that they are either neutral (29%) or don't know (27%).
- More than twice as many residents disagree (45%) than agree (17%) that there is a range of paid employment opportunities for older people.
- While more than a third (35%) agree there is support for people at risk of loneliness or social isolation, many are neutral (13%) or don't know (30%). 184

Age Friendly Cities

The City of Monash is an Age Friendly City. The World Health Organisation defines active ageing as the process of optimising Organisation's (WHO), 'Age Friendly Cities' framework.

The WHO Global Network of Age Friendly Cities seek to improve the living experience of its senior residents and the Age Friendly Cities supports their older adults in the following eight domains:

- 1. Community and Health Care
- 2. Transportation
- 3. Housing
- 4. Social Participation
- 5. Outdoor Spaces and Buildings
- 6. Respect and Social Inclusion
- 7. Civic Participation and Employment
- 8. Communication and Information ¹⁸⁵

As an Age Friendly Community, Monash has been working toward the recommendations as identified in The Commission for Victorians 'Ageing is everyone's business - a report on isolation and loneliness amongst senior Victorians'. 186

Part of this process is to be aware of and respond to the changing needs and emerging issues that impact our older residents.

Over the next four years social isolation, loneliness and ageism will be priority areas of our Age Friendly journey as we aspire to building on our seniors' access to services and involvement in their local community.

See also Snapshot 3: Healthy Minds.

Lifelong Learning

The City of Monash is host to a vast array of learning opportunities for all ages.

Monash Public Library Service

Libraries make a significant contribution to the social cohesion and wellbeing of the community.

They are safe and welcoming spaces that provide free access to services, programs and technology as well as opportunities for social interaction, reducing loneliness and inclusivity. They are also creative places that generate curiosity and play, learning and discovery and access to knowledge, ideas and connection.

"As part of the health and well-being support they offer, libraries also provide a safe place to maintain good mental health, recover from mental illness and find respite". 187

The Monash Public Library Service offer a broad range of learning and development opportunities free to the public for all ages, including access to English and other language learning resources

Library collections are available in traditional print, audio visual and online formats. Programs focus on breaking down the digital divide, supporting diversity and building social connections. Refer to www.monlib.vic.gov.au/Home

Education

Monash has 32 Kindergartens within the municipality.

Monash is also home to 23 primary, 9 secondary and 3 (P-12) specialist state schools. In addition there are 10 primary and 4 secondary catholic education schools, another 4 (k-12) independent schools and a further 4 independent alternative schools.

Monash University, its students and its staff play a pivotal role within the community, with the student body alone comprising a population of over 20,000.

Holmesglen TAFE also provide a significant presence within the City of Monash, along with a broad range of private training institutions.

The City of Monash is well supported by 10 Neighbourhood houses that provide a range of formal and informal learning opportunities. For more information refer www.monash.vic.gov.au/Leisure/Neighbourhood-Houses.

Separate U3A groups provide additional learning and development opportunities for retirees and seniors across Monash. Information and resources relating to U3A can be found at: www.u3aonline.org.au/home

What the Monash Community Ambassadors said about their participation (April 2021)

"Serving the community and empowering vulnerable members of Monash public gives immense satisfaction and sense of belonging to this great community."

"Participating in the Community Ambassador and Hello Neighbour project has provided me with immense opportunity to learn about and to contribute to other communities in Monash. The program enabled me to apply my professional skills and knowledge to the benefits of our local community. I feel privileged to work with other community contributors through whom I have learned about diverse cultural communities living in Monash."

"Becoming a Community Ambassador has afforded me the wonderful opportunity of experiencing the richness each culture brings to this municipality, while also helping others gain greater insight into my cultural background. I truly believe celebrating cultural diversity is a gift in and of itself!"

"I feel pride when I see our valuable efforts bring happiness and have a positive impact in our community".

"I feel valued to have the opportunity to contribute to my local community."

Snapshot 6: Supported

A city which actively listens, engages and values community wisdom in shaping its own future.

Supporting the health and wellbeing of our residents through direct service provision, through a community grants program and by working in partnership with community based services is a key element of our approach.

In this snapshot we explore how Monash residents are supported by Council and its partners. A local support service can often mean the difference between experiencing challenges with daily life tasks and thriving in the community.

Monash regular seeks feedback from service users and engages the community to shape service delivery and respond to local needs, through a range of evaluation methods, surveys, ongoing communication and partnerships to ensure that while supporting the community we are actively listening, engaging and valuing community wisdom in shaping our community.

Monash Council

Each year Council's Community Services directorate delivers services and activities that support the health and wellbeing of thousands of residents.

The **Aged and Community Support** department is responsible for a range of service delivery and service planning activities that directly support seniors and people with disabilities to remain living independently in their own homes. Additionally, this department facilitates and supports seniors to remain active and celebrated participants in all aspects of community life.

The Monash Public Library Service supports the community by encouraging lifelong learning, increased literacy and building strong resilient communities across the City of Monash. The library had 30,052 active borrowers in 2019/20. Activities and services include:

- an extensive library collection with specialist collections in 21 languages and a website, which provides 24/7 access to our online catalogue and databases
- a Home Library Service for vulnerable community members
- story time both online and in person, including in culturally and linguistically diverse languages and AUSLAN
- outreach programs with cultural and community organisation that increase digital literacy competencies, reduce loneliness and build social connection.
- lifelong learning and creative programs Maternal and Child Health Baby Book Program, 1,000 Books Before School, Digital Mentors Program, Financial Literacy, Skills for Work, MonashFlix, book groups, Monash Writers Group, online health and wellbeing programs, Cyber Safety Week initiatives, Creative Monash, WordFest, Creative Spaces Exhibition Program, local history learning and STEAM workshops and initiatives that inspire new thinking, creativity and enhance knowledge.

Children, Youth and Family Services delivers a range of services for children and young people to have the best opportunities to grow, learn and thrive in a strong and supported community, where they are nurtured by capable, confident families from the time they are born until they reach adulthood, such as:

- Maternal and Child Health Service Provides support to families with young children from birth to school age and is located across a number of centres within the municipality. Other services include an outreach program and enhanced maternal and child Health for vulnerable families with young children.
- **Immunisation Service** Provides infant, youth and adult vaccines across the municipality as well as immunisation for all secondary colleges.
- **Kindergartens** Council provides a central enrolment system for kindergartens, most of which are operated from Council-owned buildings.
- **Brine St Childcare and Kindergarten** A centre based early learning & child care centre operated by Council.
- Monash Youth Services (MYS) Provides generalist individual youth support, supported referrals, opportunities for youth voice and civic participation, as well as capacity building and skill development programs to young people aged 10-25 years.
- Early Years & Integrated Family Support Provides support and planning to early years services across the municipality, including kindergartens, childcare centres, playgroups and toy libraries. It also offers family support to parents/carers of children aged 0-17 years and parenting support programs.

Active Monash

Monash owns and operates three aquatic and recreation facilities: Clayton Aquatics & Health Club, the Monash Aquatic & Recreation Centre in Glen Waverley and the Oakleigh Recreation Centre. Each facility provides a range of health, fitness, wellbeing and recreational opportunities for everyone, including: splash and play areas for young children, adult and children's swimming lessons, court sports competitions, health club memberships, personal training, group exercise classes and aqua aerobics.

Due to COVID-19, in 2020 Active Monash moved to delivering online services, including group fitness classes and seminars. Between July 2020 and May 2021, we saw over 10,000 hours of content viewed from our community, with a total reach of over 37,000.

The following table is a snapshot of the annual support Council provides to various groups of service users throughout Monash.

Snapshot 7: Table One Indicative service use¹⁸⁸

Service Area	2018/19	2019/20	2020/21
Aged and Community Support clients	3,600	3,744	3,195
Young people supported (Youth Worker support and supported referrals)	110	110	73
Youth Development Program Participants	2,236	1,515	1,161

Service Area	2018/19	2019/20	2020/21
Children Supported at Brine Street Child Care	115	114	117
Families Supported (Counselling)	40	40	96
Families Supported by Maternal & Child Health (MCH)	6,600	6,000	6,730
MCH Ages and Stages appointments	15,300	15,000	14,250
Inclusion Support for Children (plus their Families and Educators)	128	128	128
Families Supported in Playgroups (face to face and virtual playgroups)	1,000	1,200	3,865
Early Years Educators Supported in a Community of Practice	30	30	60
Schools involved in School-based Civic Program	8	7	9
Young People Contributing to/Editing the 'Monash Student Space'	15	43	54
Children Immunised (between 6 weeks & 19 years)	16,000	15,200	18,784

Monash Community Grants Program

Monash provides more than \$2.5m annually in cash and in-kind grants to a broad range of local community groups and organisations through the Monash Community Grants Program (MCGP). These funds enable groups to provide projects, services, regular activities and events to reduce social isolation and strengthen community to foster a sense of belonging.

The overall MCGP¹⁸⁹ objectives are focused on bringing people together and creating opportunities for positive outcomes that reduce social isolation, encourage cohesion and local participation.

Funding categories are:

- Active Projects
- Arts & Cultural Projects
- Community Events
- Community Strengthening
- Community Strengthening Hall Only
- Major Festivals
- Positive Ageing

- Neighbourhood House
- Specialist Services

The MCGP is highly competitive and there is a very strong demand for community funding each round. In 2021/22 MCGP Council allocated \$2.44 million of cash and in-kind support to 183 community groups and organisations to provide 207 projects, services, programs and events to the Monash community.

In addition to the annual community grants program, \$60,000 has been allocated for the continuation of the successful Quick Response Grant program, which provides one-off funding for individual projects throughout the funding year, and \$50,000 for a Community Resilience and Recovery Response Grants program that will enable Council to directly assist the community's recovery from COVID-19.

Homelessness

At the time of the 2016 census, Monash had 755 people recorded as homeless. This was the highest number of people recorded in the Eastern metropolitan region. 190

In addition to people who are without a home, there are also people who are in housing stress and are at risk of losing their home, or living in severely overcrowded conditions. Housing stress is when the cost of housing is a large proportion of a lower income and there is little money left over after rent to pay for basic needs such as food and utilities.

Lack of affordable housing supply is due to low wages, lack of low cost private rental stock and the undersupply of social housing. In June 2021 only 3% of Monash rental properties (and 9% of metropolitan rental properties) were affordable to a family of two adults and children, on Centrelink benefits. In June 2001, twenty years ago, 23% of Monash rentals were affordable to a family of two adults and children, on Centrelink benefits, and 37% were in metropolitan areas. ¹⁹¹

Homelessness is more likely to affect certain groups within our community. Groups that are overrepresented in homelessness data include, but is not limited to:

- people experiencing family violence (especially women and children)
- children and young people
- asylum seekers and refugees
- people who identify as LGBTIQA+ (particularly youth)
- indigenous Australians
- older people, particularly women
- people who have a disability
- people living with a mental illness
- people experiencing repeated homelessness
- people exiting from care or institutions into homelessness

Many people experience several of these risk factors to homelessness at the same time. This compound disadvantage requires an intersectional approach, which acknowledges the intersection of a series of determinants that create disadvantage. ¹⁹²

The definition of homelessness according to the Australian Bureau of Statistics is when a person does not have suitable accommodation alternatives they are considered homeless if their current living arrangement has any of the following attributes:

- is in a dwelling that is inadequate
- has no tenure
- if their initial tenure is short and not extendable
- does not allow them to have control of, and access to, space for social relations. ¹⁹³

It is important to Council that all people in our community are offered an opportunity to belong and feel valued by their community and it is acknowledged that people without a home are facing highly challenging and isolating circumstances.

Council has invested in an officer to provide a local response and a coordinated approach to supporting rough sleepers in the municipality. Council has introduced an internal protocol 'Our Approach to Homelessness' which is a reference for staff, outlining the support we are able to offer rough sleepers through outreach.

The <u>Monash Social Housing Framework 2020-2025</u>¹⁹⁴ is part of a suite of three key documents which detail Council's commitment to addressing homelessness, the housing affordability crisis and advocacy for social housing as a solution to ending homelessness. The framework sits alongside the Regional Local Government Homelessness & Social Housing Charter.

There are 14 organisations that provide financial and material aid or meals within the City of Monash. In addition, community organisations such as neighbourhood houses provide outreach, information and referrals to community members who are in need of emergency relief and associated support services. These organisations are independent of Council.

International Students

In 2016 the Census found 29% of people in the City of Monash attended an educational institution. Of these, 24,625 students were enrolled in post-secondary education. 195

A study conducted in 2020 estimated that in 2019, before the spread of COVID-19, there were around 18,000 international students living in the City of Monash, with almost half living in Clayton. ¹⁹⁶

Monash is home to tertiary and vocational institutions, the largest of these is Monash University followed by Holmesglen Institute. While significant support is provided by Monash University for its international students (including residential accommodation) and by Holmesglen Institute, these students can often experience social isolation and loneliness.

Recently arrived residents

One group of people who might require more support than others in accessing services in their community are recently arrived residents. For Monash, in 2019 there were 4,357 newly arrived migrants. This was the 6th highest number of recently arrived residents in the state. 197

Partnerships

Partnerships are crucial to supporting our community on its own. By sharing our resources and pooling our skills, our community will get high quality services and responses to issues of concern.

Some organisations we work in partnership with include:

- 10 Neighbourhood Houses
- Alcohol and Drug Foundation
- Bestchance Child and Family Care
- Clayton Traders Association
- Department of Health
- Department of Families, Fairness and Housing
- Eastern Metropolitan Region Councils
- KOGO (knit one, Get one)
- Link Health and Community
- Inner and Outer Eastern Metropolitan Region Primary Care Partnerships
- MiCare
- Monash Health
- Monash Multicultural & Settlement services Network
- Monash University
- Municipal Association of Victoria
- PRONIA
- Salesian College
- South East Volunteers
- State Library Victoria
- The Glen
- Victoria Police
- Victoria University
- Wavecare
- Women's Health East

It is through our direct services, our community grants and with our partners that we support our community.

Snapshot 7: Inclusive for All

A city where every single member of the community is valued and respected.

This Section highlights how Council engages, communicates with and provides services and programs to the diverse community in Monash. Council has a strong commitment to access and equity and particularly as this relates to cultural diversity, gender equity and library services and programs.

Gender Equity

Gender equity is the process of being fair to people of all genders. We recognise that people may not identify with binary definitions of male and female, and that gender is a socially constructed idea about what it means to be a man or a woman, regardless of biological sex.

Gender equity recognises that within all communities, women, men and people who identify as non-binary have different benefits, access to power, resources and responsibilities. Achieving gender equity is critical to improving the health and wellbeing of individuals, families and communities and is a core principle of a fair, safe and inclusive community.

Despite achieving significant gains in gender equity in Australia in recent decades, inequalities for women remain across many areas of life, restricting their ability to fully and equally participate in community life including:

On average, Australian women earn \$242.90 less per week than men¹⁹⁸ and retire with just under half the superannuation savings of men.¹⁹⁹

Fifty percent of women report experiencing discrimination due to pregnancy, parental leave, or return to work.²⁰⁰

Low levels of female representation in elected positions and executive leadership;

There are cultural and structural barriers to women participating in sport. The Victorian participation rate in sport for females (10%) is nearly half of that for males (17%).²⁰¹

Boys receive 11% more pocket money and 8 times more attention in classrooms than girls.²⁰²

Gender inequality in Monash

In 2015 (the time of the last VicHealth survey), 35.7% of Victorians and 45.4% of Monash residents expressed low support for gender equality in relationships.²⁰³ Monash residents were more likely than Victorians to have low support for gender equity in relationships.

Monash City Council

Monash City Council has a strong and long-term commitment to the promotion of gender equity. Council is currently developing a Gender Equity Framework to replace the Monash Council Gender Equity Strategy (2015-2020) and its Action Plan. The implementation of these priorities are supported by our Gender Equity Advisory Committee.

In 2020 Monash was one of 10 Local Governments to pilot Gender Impact Assessment in preparation for the inaugural Gender Equality Act, to commence in 2021. This historic legislation aims to improve gender equality in Victoria.

LGBTIQA+

Gender, sexuality, physiological sex characteristics and health

'LGBTIQA+' is an evolving acronym that stands for lesbian, gay, bisexual, transgender, intersex, queer/questioning, asexual and many other terms (such as non-binary and pansexual) that people use to describe their experiences of their gender, sexuality, and physiological sex characteristics.

While there are common health and inclusion issues within the LGBTIQA+ communities, LGBTIQA+ is an umbrella term that encompasses many distinct communities with different experiences, needs and priorities. It is reported that when LGBTIQA+ individuals require health and wellbeing services, there can be access and inclusion issues, resulting in a barrier to using critical services. As a result, they can experience poorer health and wellbeing outcomes than their non-LGBTIQA+ peers.²⁰⁴

A survey of LGBTIQ people conducted across Australia in 2020 found that:

- Nearly one-third (31%) of participants assessed their health as 'poor' or 'fair' compared with 15% of the general community.
- 'High' or 'very high' levels of psychological stress among 57% of participants, which is much greater than recorded among the general population (13%).
- Over half (57%) of the participants felt they had been treated unfairly at some time in the previous year due to their sexual orientation, and 76% due to their gender identity.
- Respondents also reported experiencing violence, abuse and harassment in the previous year due to their sexual orientation or gender identity, including social exclusion, verbal abuse, harassment and written threats.²⁰⁵

Most participants felt accepted at LGBTI events and venues (67%) or at work (61%). By contrast, 43% felt accepted at health services, 35% at social events, 31% in public, 29% at mainstream events, and 11% at religious events. ²⁰⁶

Monash City Council

Monash City Council has a strong commitment to better recognising, representing and connecting with people in our community who identify as LGBTIQA+. Council is currently developing an LGBTQA+ Action Plan in conjunction with our new LGBTIQA+ Advisory Committee. Council has also resolved to work towards organisation-wide Rainbow Tick Accreditation.

Cultural Diversity

The City of Monash is one of the most culturally and linguistically diverse municipalities in Victoria.

Some key characteristics include:

- 0.2% of the population is of Aboriginal and/or Torres Strait Islander origin.²⁰⁷
- 50.1% speak a language other than English at home with most frequently spoken
- languages being Mandarin, Greek, Cantonese and Sinhalese and Italian. 8.4% of population have low English proficiency.²⁰⁸
- Around half of residents have been born in another country. The top five overseas countries of birth are China (12.5%), India (5.3%), and Sri Lanka (3.6%), Malaysia (3.3%), Greece 2.4%).²⁰⁹

- Monash residents agree strongly with the statement that "the Monash community is accepting of people from diverse cultures" scoring 8.12 out of 10, above the metropolitan Melbourne score of 7.80.²¹⁰
- 58.2% of the population believe multiculturalism makes life better.²¹¹

Disability

Definition of disability

The Commonwealth Disability Discrimination Act 1992 defines disability as:

- Total or partial loss of the person's bodily or mental functions
- Total or partial loss of a part of the body
- The presence in the body of organisms causing disease or illness
- The malfunction, malformation or disfigurement of a part of the person's body
- A disorder or malfunction that results in the person learning differently from a person without the disorder or malfunction, and
- A disorder, illness or disease that affects a person's thought processes, perception of reality, emotions or judgment or results in disturbed behaviour.²¹²

This includes a disability that:

- Presently exists
- Previously existed but no longer exists
- May exist in the future, and
- Is imputed to a person (meaning it is thought or implied that the person has a disability but does not).²¹³

Types of disability

The majority of people with disability have a physical disability (83.9%), 11.3% have a mental or behavioural disability and 4.8% have an intellectual or development disability.²¹⁴

The breadth of impairments and medical conditions covered by the Disability Discrimination Act comprise of:

- Physical affects a person's mobility or dexterity
- Intellectual affects a person's abilities to learn
- Mental illness affects a person's thinking process
- Sensory affects a person's ability to hear or see
- Neurological affects a person's brain and central nervous system
- Physical disfigurement
- Immunological the presence of organisms causing disease in the body²¹⁵

Demographics

In Monash, 5.1% of people have a disability, while 53% of people over the age of 85 have a disability. ²¹⁶

In the 2016 Census, in Monash 16,996 carers were providing unpaid assistance to a person with a disability, long term illness or old age. This represents 11.1% of the population aged 15 and over.²¹⁷

In 2021, 3,231 Monash residents received the disability support payment, 3,515 received a carer allowance and 1,201 received a carer payment from the Centrelink.²¹⁸

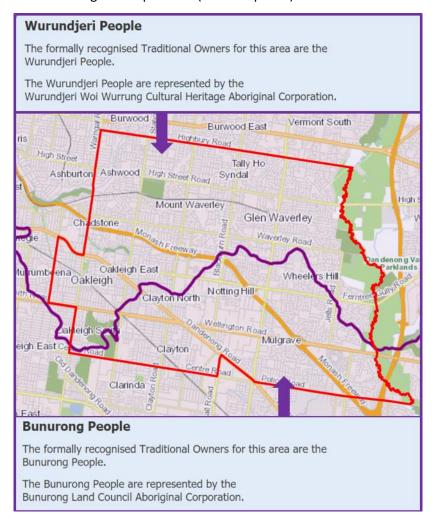
National Disability Insurance Scheme

The National Disability Insurance Scheme (NDIS) is a national program that provides a new way to deliver services and support for people with permanent and significant disability in Australia.

With the NDIS, people with a disability can choose supports and services to meet their individual needs, rather than using a non-size-fits-all system.²¹⁹

Reconciliation

The City of Monash is located on the traditional lands of the Wurrundjeri and Bunurong peoples of the Kulin Nation. In 2021 the Formally Recognised Traditional Owners were identified by Victorian Aboriginal Heritage Council for the City of Monash. The formally Recognised Traditional Owner corporations are the Wurundjeri Woi Wurrung Cultural Heritage Aboriginal Corporation and the Bunurong Land Council Aboriginal Corporation (refer Map One).²²⁰



Map One: Formally Recognised Traditional Owners for the City of Monash²²¹

The Federal Government, in partnership with State Governments, committed to the Closing the Gap strategy, a shared commitment to closing the gap in Indigenous disadvantage across a range of priority areas. The shared commitment acknowledges the ongoing strength and resilience of

Aboriginal and Torres Strait Islander people in sustaining the world's oldest living cultures. The Strategy is "underpinned by the belief that when Aboriginal and Torres Strait Islander people have a genuine say in the design and delivery of policies, programs and services that affect them, better life outcomes are achieved. It also recognises that structural change in the way governments work with Aboriginal and Torres Strait Islander people is needed to close the gap." ²²² In Victoria, the target to have 95 per cent of all Indigenous four-year-olds enrolled in early childhood education by 2025 is on track. ²²³

The City of Monash acknowledges and respects Aboriginal and Torres Strait Islander peoples as the First Australians and recognises their diverse knowledge, culture, histories, languages and resilience. Council acknowledges that access and connection to country, knowledge and people supports everyone's wellbeing.

Monash Council has a strong commitment to its community, supporting cultural diversity and justice for all. Monash Council has been a leading advocate on multicultural and social justice issues, including those relating to support for Aboriginal and Torres Strait Islander people.

Many Council departments have embedded cultural awareness and advocacy into their existing programs and activities, including Community Strengthening, Sustainability, Monash Public Library Service, Social Inclusion, Children, Youth & Families, Arts & Culture and Horticulture. These teams currently deliver a range of very successful annual community programs and events, all of which acknowledge Indigenous culture, offer educational value and highlight Indigenous heritage, as relevant to Monash.

Monash Council is committed to developing a Reconciliation Action Plan (RAP) to place a high level of strategic importance on the way that Council continues to work towards reconciliation and cultural understanding and competency. The RAP will outline what Council will do to progress reconciliation and consideration of Aboriginal and Torres Strait Islander people in all that we do, both within our community and within our organisation.

The Monash Reconciliation Action Plan will assist Council to engage with Aboriginal and Torres Strait Islander communities to better understand their experiences, strengthen partnerships with Aboriginal & Torres Strait Islander communities and organisations, and work collaboratively to improve outcomes across a broad range of areas including cultural awareness and respect, civic participation, cultural heritage and social and economic wellbeing.

Age Friendly

Monash Council is a recognised Age Friendly City and is further developing a whole-of-community approach to addressing ageism and preventing elder abuse, including by actively participate in the Easter Metropolitan Region and Municipal Association of Victoria Every Age Counts campaign.

The Monash Health and Wellbeing Survey (2021) found that the most commonly experienced form of discrimination by survey respondents was age discrimination, with 17% of all respondents having experienced aged discrimination. Of survey respondents who were aged 65 years and over, 27% said they had experienced age discrimination locally.²²⁴

Elder abuse has a substantial impact on the health and wellbeing of older people in our community. Most elder abuse is intra-familial and intergenerational. Financial abuse is the most common form of elder abuse experienced by older people. There is a lack of comprehensive evidence base about the prevalence of elder abuse in Australia. The Australian Institute of Family Studies suggests, based

on the international experience, that "it is likely that between 2% and 14% of older Australians experience elder abuse in any given year, with the prevalence of neglect possibly higher". 225

Snapshot 8: Safe Communities

A safe community is one where everyone works together in a coordinated and collaborative way to increase safety and reduce the fear of harm.

In this snapshot we explore both the actual and perceived safety of Monash residents. This encompasses the specific safety concerns for (i) women and their children where they may be victims of violence, (ii) protecting children and young people from harm, and (iii) feeling and being safe as we go about our day to day business in our local community.

Feeling and being safe is important because feelings of safety, real or perceived, influence how people go about their daily lives and how they engage with their community.

Neighbourhoods which are perceived as safe inspire community activity and participation, physical activity and community connectedness. They pave the way for positive community health and wellbeing outcomes.

The safer people feel, the more likely they are to participate in, and enjoy community life; all of which leads to greater health and prosperity of local communities and environments.

Keeping Women Safe

Violence against women

Violence against women is any act of gender based violence that causes or could cause physical, sexual or psychological harm or suffering to women, including threats of harm or coercion, in public or in private life. Violence against women is not only or always physical. It includes psychological, economic, emotional and sexual violence and abuse, and a wide range of controlling, coercive and intimidating behaviours e.g. stalking. 227

Violence against women occurs across the whole community, though women with disabilities, Aboriginal and/or Torres Strait Islander women, women in rural and remote areas, and culturally and linguistically diverse (CALD) women experience much higher rates of male violence than others.²²⁸

Furthermore, these risks increase when women experience additional forms of inequality and discrimination related to their identity (e.g. racism, ableism, colonialism, homophobia). This concept is known as intersectionality, recognising that not all women's experiences of violence are the same.²²⁹

Impacts of violence against women

Violence against women and their children takes a profound and long-term toll on women and children's health and wellbeing, on families and communities, and on society a whole. Exposing children to violence against women is a recognised form of child abuse that causes significant harm to them, with potential impacts on their attitudes to relationships and violence, as well as behavioural, cognitive and emotional functioning, social development, and - through a process of 'negative chain effects' – education and later employment prospects.²³⁰

Intimate partner violence contributes to more premature death, disability and illness in women aged 15 to 44 than any other preventable risk factor.²³¹ Intimate partner violence has wide-ranging and persistent effects on women's physical and mental health.²³² The greatest of these is mental illness – anxiety and depression – which make up 58% of the disease burden resulting from violence.²³³

Family violence against women is the single largest driver of homelessness for women, with 55% of women with children presenting to specialist homelessness services nominated escaping violence as their main reason for seeking help.²³⁴ Family violence is also a common factor in child protection notifications. Children exposed to family violence are classified as experiencing 'emotional abuse', a broader category that is the most commonly substantiated type of harm (39%) in child protection notifications across Australia.²³⁵ Violence against women results in a police call-out on average once every two minutes across the country.²³⁶

In Victoria 44% of the clients seeking support from homeless services reported they had experienced family violence.²³⁷

Above all, violence against women is a fundamental violation of human rights, and one that Australia has an obligation to prevent under international law.²³⁸

Economic costs of violence against women

The combined health, administration and social welfare costs of violence against women have been estimated to be \$21.7 billion per year, with projections suggesting that if no further action is taken to prevent violence against women, costs will accumulate to \$323.4 billion over a thirty year period from 2014-15 to 2044-45.²³⁹

Causes of violence against women

Although violence against women has no single cause, there is substantial evidence that higher levels of violence against women are consistently associated with lower levels of gender equality in both public life and personal relationships.

Within this broader context, Our Watch's national evidence based primary prevention framework titled Change the Story: A shared framework for the primary prevention of violence against women and their children in Australia - identifies four specific, gendered drivers of violence against women including:

- 1. condoning violence, particularly by excusing or trivialising it, or 'blaming the victim'
- 2. men's control of decision-making, and limits to women's independence in public life and relationships
- 3. rigid gender roles and stereotyped constructions of masculinity and femininity, and
- 4. male peer relations that emphasise aggression and disrespect towards women.²⁴⁰

Given the evidence, Victorian councils are increasingly acknowledging their role in the prevention of violence against women, particularly given their involvement in creating healthy and safe communities. Our Watch advocates for addressing the deep seated drivers of inequality, including rigid stereotypes and the unequal value afforded to women and men, as key to preventing men's violence against women.

Other factors such as harmful use of alcohol or condoning of violence in general interact with or reinforce gender inequality to make violence against women worse, but do not drive violence against women in and of themselves.²⁴¹

Violence against men

All violence is wrong, regardless of the gender of the victim or perpetrator. But there are distinct gendered patterns in the perpetration and impact of violence. For example, both women and men are more likely to experience violence at the hands of men, with around 95% of all victims of violence in Australia reporting a male perpetrator.²⁴²

While men are more likely to experience violence by other men in public places, women are more likely to experience violence from men they know, often in the home.²⁴³

The Australian Bureau of Statistics' Personal Safety Survey estimates that 5.3 per cent of men (that is, one in 19) have experienced physical or sexual violence perpetrated by a current or previous partner since the age of 15.²⁴⁴

The overwhelming majority of acts of family violence and sexual assault are perpetrated by men against women.

Violence against people with a disability

Violence can affect anyone, but some people, such as those with disability, may be especially overrepresented in having experienced violence. One in two (47%) adults with disability have experienced violence after the age of 15. ²⁴⁵

Family violence and LGBTIQA+ communities

In intimate LGBTIQA+ relationships, violence occurs at similar rates to the rest of the community, however rates appear to be significantly higher against trans and gender diverse and bisexual people.

People from LGBTIQA+ communities may be at greater risk of family violence from other family members, including parents, siblings and children, due to entrenched homophobia, biphobia and transphobia. ²⁴⁶ They may also be at risk of specific types of family violence that focus more on a person's sexuality, gender identity or expression or intersex status, and may feel shut out from services and support for family violence.²⁴⁷

Prevalence of violence against women

Violence against women is now recognised to be a serious and widespread problem in Australia, with enormous individual and community impacts and social costs.

This significant social problem is preventable. To prevent violence against women we first need to understand it.

National Context

The following basic statistics help demonstrate the prevalence and severity of violence against women:

- On average, at least one woman a week is killed by a partner or former partner in Australia and the majority of homicides (58%) are classified as intimate partner.²⁴⁸
- One in three Australian women has experienced physical violence, since the age of 15.²⁴⁹
- One in four Australian women has experienced physical or sexual violence by an intimate partner.²⁵⁰

- One in four Australian women has experienced emotional abuse by a current or former partner.²⁵¹
- One in five Australian women has experienced sexual violence.²⁵²
- Women are at least three times more likely than men to experience violence from an intimate partner.²⁵³
- Women are five times more likely than men to require medical attention or hospitalisation as
 a result of intimate partner violence, and five times more likely to report fearing for their
 lives.²⁵⁴
- Of those women who experience violence, more than half have children in their care. 255
- Violence against women is not limited to the home or intimate relationships. Every year in Australia, over 300,000 women experience violence – often sexual violence – from someone other than a partner.²⁵⁶
- Eight out of ten women aged 18 to 24 were harassed on the street in the past year.²⁵⁷
- Young women (18 24 years) experience significantly higher rates of physical and sexual violence than women in older age groups. 258
- Women with disabilities are at a greater risk of experiencing violence compared to both women without disabilities and men with disabilities.²⁵⁹
- Aboriginal and/or Torres Strait Islander women experience both far higher rates and more severe forms of violence compared to other women.²⁶⁰

State Context

In Victoria in 2019-20, police responded to 88,214 family violence incidents with over 7,000 children aged under 18 years directly affected. Charges were laid in 22,159 incidences. Around three quarters of reported family violence victims in Victoria are female.²⁶¹

In 2015, the Victorian Government recognised the impacts that family violence has on the Victorian community and instigated a Royal Commission into Family Violence, the first in Australia (and worldwide). The Royal Commission into Family Violence found that gender inequality is one of the key drivers behind family violence. It identified that the large majority of victims are women and that to effectively address and end violence against women, then we must begin by addressing gender inequality.²⁶²

Family violence costs the Victorian economy more than \$3.4 billion per year. Closing Australia's gender employment gap – including the pay gap and number of women in the paid workforce – would boost the GDP by 11 per cent.²⁶³

Local Context

In Monash in 2019-20, there were 1,446 family violence incidents recorded by Victoria Police. The rate was 710.4 per 100,000 population, compared with the Victorian rate of 1315.4.²⁶⁴

Sexual Assaults

Sexual assault is both a consequence and a reinforcer of the power disparity existing between men and women and children. One in five women have experienced sexual violence since the age of 15 years.²⁶⁵

The impact of sexual assault and family violence on the lives of survivors is multi-faceted and complex. It includes emotional, social, psychological, legal, health, spiritual, economic and political consequences.

There were 142 reports made to Police in the City of Monash in the year ending June 2020. The data in the table below shows that while Monash has a relatively lower rate of sexual offences when compared to the State Average with around 70 reported sexual offences per 100,000 people compared with 132 for Victoria. Monash was similar, but slightly higher, to the Metro Inner Eastern Region which had 67 reported offences per 100,000 people in the same year.

Refer to Snapshot 8: Table One Monash Sexual Offences Reported Incidences for a summary of the number of victim reports received in the year ending June 2020.

Snapshot 8: Table One Sexual Offences Report, Year ending June 2020 Rate (per 100,000 population)²⁶⁶

Area	Females	Males	Total
Monash	111.0*	35.9*	69.8
Metro Inner East Average	** Not available	** Not available	66.6
Victorian State Average	217.6	41.5	131.6

^{*}approximate rate not supplied from Crime Statistics Victoria and based on a different population source (Source: Population and household forecasts, 2016 to 2041, prepared by .id (informed decisions), February 2019)

Monash City Council

Monash City Council has a strong and long-term commitment to the prevention of violence against women and the promotion of gender equity.

Monash Council was the lead partner in the Generating Equality and Respect Program, an innovative three year prevention of violence against women partnership program. The program was implemented from 2012 - 2015 with a partnership between Council, Link Health and Community and Vic Health. This program aimed to prevent violence against women before it occurs by building communities, cultures and organisations that are gender equitable and promote equal and respectful relationships between men and women through addressing the underlying drivers of violence against women.²⁶⁷

Further information about the Generating Equality and Respect program can be found at:

www.vichealth.vic.gov.au/search/generating-equality-and-respect-resources

Since then, Monash Council has continued its commitment to promoting gender equity and preventing violence against women through its Gender Equity Strategy, embedding Gender Equity within the Municipal Health and Wellbeing Plan, Gender Equity Advisory Committee, and other initiatives. Achieving gender equity is critical to improving the health and wellbeing of individuals, families and communities and is a core principle of a fair, safe and inclusive community.

Safeguarding Children

Monash Council's Safeguarding Children and Young People Policy Statement (2019)²⁶⁸ articulates Council's strong commitment to keeping children and young people safe and having practices in place to protect their wellbeing. Likewise, the Victorian Government is committed to the safety and wellbeing of all children and young people.

As part of the Victorian Government's commitment to implementing the recommendations of the Betrayal of Trust report that found that more must be done to prevent and respond to child abuse in

the community, there is a new regulatory landscape surrounding child safety, underpinned by the Child Safe Standards.²⁶⁹

The Child Safe Standards are compulsory minimum standards for all Victorian early childhood services and schools, to ensure they are well prepared to protect children from abuse and neglect. They apply to all organizations (including Monash Council) with a duty of care to children and young people whilst delivering a service or activity to them and/or their families. The Child Safe Standards are designed to systematically build the capacity of organisations to keep children and young people safe from abuse and exploitation by staff, volunteers or other relevant related individuals.

Monash Council received the Australian Childhood Foundation's (ACF) Safeguarding Children Certification in 2017.²⁷⁰ ACF provides the resources to support organisations including Monash Council to meet evidence based standards that ultimately reduce the risk of abuse of children and young people by employees and volunteers. It achieves this through facilitating organisations to:

- Recognise the factors that increase a child's vulnerability to maltreatment.
- Be aware of the vulnerabilities which may indicate a need to assess, monitor or curtail the behaviour of individuals in relation to children and young people within organisations.
- Create an environment which limits the opportunity for children to be maltreated.
- Develop and maintain a culture that is child-focused, transparent and respectful.

And

• Implement a comprehensive framework that ensures appropriate policies and guidelines for all individuals associated with an organisation.

In complying with the child safe standards an applicable entity to which the standards apply must include the following principles as part of their response to each standard:

- Promoting the cultural safety of Aboriginal children.
- Promoting the cultural safety of children from culturally and/or linguistically diverse backgrounds.
- Promoting the safety of children with a disability.

To create and maintain a child safe organisation, an applicable entity to which the standards apply must have:

Standard 1: Strategies to embed an organisational culture of child safety, including through effective leadership arrangements.

Standard 2: A child safe policy or statement of commitment to child safety.

Standard 3: A code of conduct that establishes clear expectations for appropriate behaviour with children.

Standard 4: Screening, supervision, training and other human resources practices that reduce the risk of child abuse by new and existing personnel.

Standard 5: Processes for responding to and reporting suspected child abuse.

Standard 6: Strategies to identify and reduce or remove risks of child abuse.

Standard 7: Strategies to promote the participation and empowerment of children.

Community Safety

A safe community is one in which all sectors of the community work together in a coordinated and collaborative way, forming partnerships to promote safety, manage risk, increase the overall safety of all its members and reduce the fear of harm.²⁷¹

Perceptions of Safety

VicHealth's most recent comprehensive Health Indicators Survey 2015 confirmed that most Monash residents (93.3%) agreed that they felt safe walking alone during the day, which was higher than the Victorian estimate of 92.5%. Just under six out of 10 (58.2%) Monash residents agreed that they felt safe walking alone in their local area after dark, which was higher than the Victorian estimate (55.1%), indicating that Monash residents feel relatively safer. There were no significant changes in perceptions of safety for Monash between the 2007, 2011and 2015 surveys.²⁷²

More recently in Monash's 2019 Annual Community Satisfaction Survey, questions about safety were asked, "On a scale of 0 (lowest) to 10 (highest), how safe do you feel in public areas in the City of Monash?" during the day and at night. (These questions were not included in the same survey in 2020, therefore this data is Council's most up-to-date information.)

Almost four-fifths (79.4%) of respondents felt "very safe" in the public areas of the municipality during the day and only 2.4% felt "unsafe". At night just under half (45.5%) felt "very safe" at night, with 10.6% feeling "unsafe" in public areas at night.²⁷³

Crime in Monash

Monash continues to be a relatively safe municipality with below average crime. Monash is ranked 46th out of the 79 local government areas for the rate of reported criminal incidents in the year ending March 2021, when ranked from highest to lowest crime rate.²⁷⁴

The most common crimes occurring in Monash are property and deception crimes. The most common incident of crime is 'steal from a motor vehicle' (1,539 recorded incidents). 'Public health and safety offences' was the next most common crime in 2021 due to pandemic relevant offences (840 recorded incidents), followed by 'other theft' (729 recorded incidents), 'obtain benefit by deception' (654 incidents) and 'residential non-aggravated burglary' (575 recorded incidents).²⁷⁵

Council and Community Safety

Monash Council is committed to working with our community, Victoria Police and agency partners to continue to create safe neighbourhoods, places, and spaces where people feel happy and empowered to lead fulfilling lives. Safety is a fundamental human right and is essential to health, wellbeing, and enjoyment of community life.

Monash residents have identified that feeling safe is a high priority for the community. 'Safety, policing and crime' was the sixth most frequently selected issue in responses to 'what you consider to be the top three issues for the City of Monash at the moment?', selected by 6.7% or respondents in 2019. In 2020 and 2021 the response of "Safety, policing and crime' were halved at 3.2% in 2020 and 3.1% in 2021 and it was the ninth most selected issue in 2021. Note: responses may have been influenced by both the pandemic restrictions and the change of survey engagement to telephone interviews rather than in person interviews.²⁷⁶

In the municipal-wide planning survey the Monash Health and Wellbeing Survey (2021), community safety was the eighth most important health and wellbeing priority as deemed by survey participants.²⁷⁷

This is consistent with previous surveys that found community safety is given high priority by the community, and is considered fundamental to health and wellbeing and the enjoyment of community life in Monash.

During the development of the Monash Community Safety Framework, the Monash community identified the top three most important aspects of community safety below:

- feeling safe in the community/local neighbourhood is of high importance
- feeling safe generally is important to health and wellbeing
- respect is an important component of feeling safe²⁷⁸

The Community Safety Framework is due to be updated in 2021.

Environmental Design

Monash Council has committed to leading the way in creating safe physical, urban and natural environments through adherence to Safer Design principles including Crime Prevention Through Environmental Design (CPTED), where residents feel inspired to actively participate in community life and to go about their daily activities.²⁷⁹

Council is committed to and has been highly successful in securing funding opportunities through the State and Federal governments to implement community safety, public safety infrastructure and crime prevention programs in partnership with Victoria Police and other leading partner agencies.

Monash City Council Health and Wellbeing Survey 2021

WHAT THE COMMUNITY SAID

Respondents were asked to rank their three most important health and promotion priorities from each of three lists under the headings 'Active and Healthy', 'Engaged, Confident and Connected' and 'Safe and Respectful'.

'Preventing family violence and violence against women' was the top priority selected under 'Safe and Respectful' and the third highest priority overall, chosen by 159 people or 42% of respondents.

The 375 survey respondents were asked to prioritise gender equity priorities for Council.

The most important priority for Council in supporting gender equity, as selected by survey respondents, was in "health, family and community organisations" (65%) followed by "education and care settings for children and young people" (59%).

Almost half of respondents deemed "sports, recreation, social and leisure spaces" (48%) to be important, followed closely by "public spaces, transport, infrastructure and facilities" (46%).

Around a quarter selected "Universities, TAFEs and other tertiary educational settings" and "Monash Council as a workplace".

References

¹ Australian Bureau of Statistics (2017) 2016 Census Quick Stats retrieved 22/10/2018, http://quickstats.censusdata.abs.gov.au/census services/getproduct/census/2016/quickstat/LGA24970

- ³ Australian Bureau of Statistics Census of Population and Housing 2016 compiled and presented by .id The population experts (2018) *City of Monash Community Profile Population Highlights*, retrieved 22/10/2018, https://profile.id.com.au/monash/highlights-2016
- ⁴ Australian Bureau of Statistics (2017) 2016 *Census QuickStats Monash* (C) and *Greater Melbourne* (GCCSA) Australian Bureau of Statistics, retrieved 22/10/2018, http://www.censusdata.abs.gov.au/census services/getproduct/census/2016/quickstat/LGA24970?opendocu ment
- ⁵ Australian Bureau of Statistics Census of Population and Housing 2016 compiled and presented by .id the population experts *City of Monash Community Profile Birthplace (2018)* retrieved 22/10/2018, https://profile.id.com.au/monash/birthplace
- ⁶ Australian Bureau of Statistics Census of Population and Housing 2016 compiled and presented by .id the population experts *City of Monash Community Profile Birthplace* (2018) retrieved 22/10/2018, https://profile.id.com.au/monash/birthplace
- ⁷ Australian Bureau of Statistics Census of Population and Housing 2016 compiled and presented by .id the population experts *City of Monash Community Profile Language* (2018) retrieved 22/10/2018, https://profile.id.com.au/monash/language
- ⁸ Australian Bureau of Statistics Census of Population and Housing 2016 compiled and presented by .id the population experts, City of Monash, *Community Profile Overseas arrivals* (2018) retrieved 22/10/2018, https://profile.id.com.au/monash/overseas-arrivals
- ⁹ City of Greater Dandenong/VLGA (2020) *Asylum seekers by gender age and birthplace updated to December 2020* in Statistical Data for Victorian Communities City of Greater Dandenong retrieved 26/04/2021, http://www.socialstats.com.au/
- ¹⁰ City of Greater Dandenong/VLGA (2018) *Births and Birth Rates* in Statistical Data for Victorian Communities City of Greater Dandenong retrieved 22/10/2018, http://www.greaterdandenong.com/document/18464/statistical-data-for-victorian-communities
- ¹¹ Australian Bureau of Statistics, <u>Labour force survey</u> catalogue number 6202.0, and Department of Employment, Small Area Labour Markets. Compiled and presented in economy.id by <u>.id (informed decisions)</u>. id the population experts (2018), *City of Monash Community Profile Unemployment*, retrieved 18/08/2021, http://economy.id.com.au/monash/unemployment
- ¹² .id the population experts (2018), *City of Monash Community Profile Need for assistance*, retrieved 22/10/2018, https://profile.id.com.au/monash/assistance
- ¹³ .id the population experts (2018), *City of Monash Community Profile Unpaid care*, retrieved 22/10/2018 https://profile.id.com.au/monash/unpaid-care?BMID=20

² Australian Bureau of Statistics Census of Population and Housing 2016 compiled and presented by .id The population experts (2018) *City of Monash Community Profile Population Summary*, City of Monash, retrieved 22/10/2018, https://profile.id.com.au/monash/population

¹⁴ Aboriginal Victoria (2021) *Map of formally recognised Traditional Owners*, Victorian Government, retrieved August 2021 from https://achris.vic.gov.au/weave/wca.html

- ¹⁵ DHS (2020) Victorian Population Health Survey 2017 Quick statistics for local government areas time series and age group data retrieved 23/01/2020, www2.health.vic.gov.au/public-health/populationhealth-survey/victorian-population-health-survey/victorian-population-health-survey-2017
- ¹⁶ DHS (2020) Victorian Population Health Survey 2017 Quick statistics for local government areas and gender retrieved 23/01/2020, www2.health.vic.gov.au/public-health/population-health-systems/health-status-of-victorians/survey-data-and-reports/victorian-population-health-survey/victorian-population-health-survey-2017
- ¹⁷ Victorian Government *Victorian Health Information Surveillance System Life Expectancy* retrieved 27/02/2020, hns.dhs.vic.gov.au/3netapps/vhisspublicsite/ReportParameter.aspx?ReportID=163&TopicID=1&SubtopicID=31
- ¹⁸ DHS, 2018 Monash Profile, unpublished
- ¹⁹ Cancer Council of Victoria, *Cancer in Victoria Statistics and Trends* (2020 retrieved 27/02/2021, www.cancervic.org.au/downloads/cec/cancer-in-vic/Cancer-in-Victoria-statistics-and-trends-2019.pdf
- ²⁰ Victorian Cancer Registry, Dec 2020, unpublished
- ²¹ Diabetes Australia, retrieved 19/01/2020, <u>www.diabetesaustralia.com.au/diabetes-in-australia</u>
- ²² National Diabetes Service Scheme, *Diabetes Map*, retrieved 18/08/2021, <u>map.ndss.com.au/#!/</u>
- ²³ Deloitte Access Economics (2020) *No postcode untouched Stroke in Australia 2020*, Stroke Foundation, retrieved 19/02/2020, <u>strokefoundation.org.au/What-we-do/Research/No-Postcode-Untouched</u>
- ²⁴ Deloitte Access Economics (2020)
- ²⁵Deloitte Access Economics (2020) *No postcode untouched Stroke in Australia 2020*, Stroke Foundation, retrieved 19/02/2020, <u>strokefoundation.org.au/What-we-do/Research/No-Postcode-Untouched</u> and *No Postcode Untouched map*, accessed 19/01/2020, <u>http://maps.strokefoundation.com.au/</u>
- ²⁶ Heart Foundation (2020) *What is Coronary Heart Disease*, retrieved 20/01/2020, www.heartfoundation.org.au/conditions/coronary-heart-disease
- ²⁷ DHS, 2018 Monash Profile, unpublished
- ²⁸ Council Maternal and Child Health data 2020, unpublished
- ²⁹ DHS Monash Profile 2018, unpublished
- ³⁰ Australian Bureau of Statistics. (2009) *National Survey of Mental Health and Wellbeing: Summary of Results,* 4326.0, 2007. ABS, Canberra retrieved 11/12/2018
- ³¹ DHS (2020) *Victorian Population Health Survey 2017 Dashboard* retrieved 23/01/2020, www2.health.vic.gov.au/public-health/population-health-systems/health-status-of-victorians/survey-data-and-reports/victorian-population-health-survey/victorian-population-health-survey-2017
- ³² Victorian Agency for Health Information (2020) *Victorian Population Health Survey 2019 Dashboard* retrieved 18/08/2021, https://www.bettersafercare.vic.gov.au/reports-and-publications/vphs2019

³³ Better Health Channel (2020) *Physical Activity, it's important, Department of Health & Human Services*, State Government of Victoria, retrieved 20/01/21, www.betterhealth.vic.gov.au/health/healthyliving/physical-activity-its-important

- ³⁴ Department of Health (2021) *Australia's Physical Activity and Sedentary Behaviour Guidelines and the Australian 24-Hour Movement Guideline*, Commonwealth of Australia, retrieved 20/01/20, www1.health.gov.au/internet/main/publishing.nsf/content/health-pubhlth-strateg-phys-act-guidelines
- 35 Department of Health (2021)
- ³⁶ Department of Health (2021)
- ³⁷ Department of Health (2021)
- ³⁸ Australian Institute of Health and Wellbeing (2020) *Overweight and Obesity: an interactive insight,* Australian Government, retrieved 20/01/21, www.aihw.gov.au/reports/overweight-obesity/overweight-and-obesity/overweight-and-obesity
- ³⁹ Australian Institute of Health and Wellbeing (2020) *Overweight and Obesity: an interactive insight,*Australian Government, retrieved 20/01/21, www.aihw.gov.au/reports/overweight-obesity/overweight-and-obesity-an-interactive-insight/data and Australian Institute of health and welfare. National health survey
 2017-2018. Retrieved 18/02/2020 from: www.abs.gov.au/statistics/health/health-conditions-and-risks/national-health-survey-first-results/latest-release
- ⁴⁰ DHS (2020) Victorian Population Health Survey 2017 Quick statistics for local government areas time series and age group data retrieved 28/03/2020, health-survey-victorian-population-health-survey-2017
- ⁴¹ The Age (2017), *Healthtracker: Where you live could be making your children fat*, retrieved, 2 May 2017, http://www.theage.com.au/victoria/health-tracker-where-youlive-could-be-making-your-childrenfat-20170430-gvvurs.html
- ⁴² DHS (2020) *Victorian Population Health Survey 2017 Dashboard* retrieved 23/01/2020, www2.health.vic.gov.au/public-health/population-health-systems/health-status-of-victorians/survey-data-and-reports/victorian-population-health-survey/victorian-population-health-survey-2017
- ⁴³ Department of Health (2021) *Victorian Population Health Survey 2018, VPHS dashboard,* retrieved 18/01/2021, www.bettersafercare.vic.gov.au/reports-and-publications/vphs2018
- ⁴⁴ DHS (2020) *Victorian Population Health Survey 2017 Dashboard*, retrieved 20/03/2020 www2.health.vic.gov.au/public-health/population-health-systems/health-status-of-victorians/survey-data-and-reports/victorian-population-health-survey/victorian-population-health-survey-2017
- ⁴⁵ Vic Health (2016) *Indicators Survey 2015 Results*, retrieved 15/11/2016 from www.vichealth.vic.gov.au/-/media/VHIndicators/Middle-metro/Vic161 Monash indicator v5.pdf?la=en&hash=B787E798AC8184EDABD4BB0AEE95D6D76228562D
- ⁴⁶ Brown, H. (2019) Research Findings and Commentary about Healthy Nutrition and Food Security,pp25-35, City of Greater Dandenong
- ⁴⁷ Brown, H. (2019) pp22-23
- ⁴⁸ Brown, H. (2019) pp25
- ⁴⁹ Victorian Agency for Health Information (2020) *Victorian Population Health Survey 2018*, Department of Health, retrieved 02/02/2021 from www.bettersafercare.vic.gov.au/reports-and-publications/vphs2018

⁵⁰ Brown, H. (2019) pp30

- ⁵² DHS (2020) Victorian Population Health Survey 2017 Quick statistics for local government areas time series and age group data retrieved 23/01/2020, www2.health.vic.gov.au/public-health/population-health-survey/victorian-population-health-survey/victorian-population-health-survey/victorian-population-health-survey-2017
- ⁵³Victorian Agency for Health Information (2020) *Victorian Population Health Survey 2019 Dashboard,* Department of Health, retrieved 06/09/2021, https://www.bettersafercare.vic.gov.au/reports-and-publications/vphs2019
- ⁵⁴ AIWH (2020), *2019 National Drug Strategy Household Survey*, retrieved 08/02/2021 from www.aihw.gov.au/reports/illicit-use-of-drugs/national-drug-strategy-household-survey-2019/contents/summary
- ⁵⁵ Turning Point (2019) *AOD Stats*, Eastern Health, retrieved 06/09/2021, https://aodstats.org.au/explore-data/ambulance-attendances/
- ⁵⁶ Turning Point (2019) *AOD Stats*, Eastern Health, retrieved 06/09/2021, https://aodstats.org.au/explore-data/hospital-admissions/
- ⁵⁷ AIWH (2020), *2019 National Drug Strategy Household Survey*, retrieved 09/02/2021 from www.aihw.gov.au/reports/illicit-use-of-drugs/national-drug-strategy-household-survey-2019/contents/summary
- ⁵⁸ Quit Victoria, Diseases related to second-hand smoke and-disease-from-smoking
- ⁵⁹ DHS *Victorian Population Health Survey 2017 Dashboard* retrieved 23/01/2020, www2.health.vic.gov.au/public-health/population-health-systems/health-status-of-victorians/survey-data-and-reports/victorian-population-health-survey/victorian-population-health-survey-2017
- ⁶⁰ AIWH (2020), *2019 National Drug Strategy Household Survey*, retrieved 08/02/2021 from www.aihw.gov.au/reports/illicit-use-of-drugs/national-drug-strategy-household-survey-2019/contents/summary
- ⁶¹ Crime Statistics Victoria (2021) *Crime by Location*, retrieved 27/04/2021 from https://www.crimestatistics.vic.gov.au/crime-statistics/latest-crime-data-by-area
- ⁶² Australian Institute of Family Studies (2010) *Issues for the safety and wellbeing of children in families with multiple and complex problems*, Australian Government, retrieved 16/02/21 from aifs.gov.au/cfca/publications/issues-safety-and-wellbeing-children-families/how-do-drug-and-alcohol-misuse-mental
- ⁶³ Turning Point (2019) *AOD Stats*, Eastern Health, retrieved 06/09/2021, https://aodstats.org.au/explore-data/ambulance-attendances/
- ⁶⁴ Turning Point (2019) *AOD Stats*, Eastern Health, retrieved 06/09/2021, https://aodstats.org.au/explore-data/hospital-admissions/
- ⁶⁵ Victorian Commission for Gambling Regulation (2021) *Current monthly Iga data release*, retrieved 06/09/2021, www.vcglr.vic.gov.au/resources/data-and-research/gambling-data/gaming-expenditure-local-area
- ⁶⁶ Australian Bureau of Statistics, <u>Census of Population and Housing</u> 2011 and 2016. Compiled and presented by <u>.id</u> (informed decisions), retrieved 25/02/21 from <u>profile.id.com.au/monash/households</u>

⁵¹ DoH (2017) *The National Drug Strategy 2017–2026* Canberra: Commonwealth of Australia.

⁶⁷Australian Bureau of Statistics, <u>Census of Population and Housing</u> 2011 and 2016. Compiled and presented by .id (informed decisions), retrieved 25/02/21 from profile.id.com.au/monash/five-year-age-groups

- ⁶⁸Australian Bureau of Statistics, <u>Census of Population and Housing</u> 2011 and 2016. Compiled and presented by <u>.id</u> (informed decisions), retrieved 25/02/21 from <u>profile.id.com.au/monash/birthplace</u>
- ⁶⁹ Australian Bureau of Statistics, <u>Census of Population and Housing</u> 2011 and 2016. Compiled and presented by <u>.id</u> (informed decisions), retrieved 25/02/21 <u>profile.id.com.au/monash/speaks-english</u>
- ⁷⁰ Perlman and Peplau, 1981. Toward a Social Psychology of Loneliness. In S Duck and R Gilhour, Eds. Personal Relationships in Disorder. London: Academic Press. Pp 31-56.
- ⁷¹ UK Government 2018, *A connected society: A strategy for tackling loneliness laying the foundations for change,* Department for Digital, Culture, Media and Sport, p.18, retrieved 6 May 2020, p.18 assets.publishing.service.gov.uk/government/uploads/system/uploads/attachment data/file/750909/6.4882 DCMS Loneliness Strategy web Update.pdf
- ⁷² Vichealth 2019, *Loneliness: a new public health challenge emerges,* Vichealth, retrieved 6 May 2020, www.vichealth.vic.gov.au/letter/articles/vh-letter-47-loneliness
- ⁷³ UK Government 2018, *A connected society: A strategy for tackling loneliness laying the foundations for change,* Department for Digital, Culture, Media and Sport, p.18, retrieved 6 May 2020, assets.publishing.service.gov.uk/government/uploads/system/uploads/attachment_data/file/750909/6.4882_DCMS_Loneliness_Strategy_web_Update.pdf
- ⁷⁴ Australian Psychological Society and Swinburne University (2018) *Australian Loneliness Report*, retrieved 25/02/21 from psychweek.org.au/2018-archive/loneliness-study/
- ⁷⁵ Relationships Australian (2018) *New research reveals depth of Australian loneliness epidemic* retrieved 25/02/21 from www.relationships.org.au/news/media-releases/Media-Release-RA-loneliness-research-Sept-2018
- ⁷⁶ VicHealth (2015) *Young Victorians' resilience & mental wellbeing,* retrieved 25/02/21 from www.vichealth.vic.gov.au/young-victorians-survey
- ⁷⁷ Smith, Jo 2018, *Loneliness on its way to becoming Britain's most lethal condition,* The Conversation, retrieved 7 May 2020, <u>theconversation.com/loneliness-on-its-way-to-becoming-britains-most-lethal-condition-94775</u>
- ⁷⁸ Vichealth 2019, *Loneliness: a new public health challenge emerges,* Vichealth, retrieved 6 May 2020, www.vichealth.vic.gov.au/letter/articles/vh-letter-47-loneliness
- ⁷⁹ Vichealth 2019
- ⁸⁰ Haslam, A, Haslam C & Cruwys 2019, T, *Loneliness is a social cancer, every bit as alarming as cancer itself,* The Conversation, retrieved 6 May 2020, <u>theconversation.com/loneliness-is-a-social-cancer-every-bit-as-alarming-as-cancer-itself-126741</u>
- ⁸¹ Jennings-Edquist, G 2018, Feeling isolated? You're not alone. Here's why 1 in 4 of us is lonely, ABC Life, retrieved 13 May 2020, https://www.abc.net.au/life/social-isolation-why-are-we-so-lonely/10493414
- ⁸² The World Health Organisation (2021) *Global Observatory on Health R&D*, retrieved 18/02/2020 from www.who.int/research-observatory/analyses/mentalhealth/en/

⁸³ Australian Bureau of Statistics (2011) *National Survey of Mental Health and Wellbeing*, accessed 10/02/2021 www.abs.gov.au/statistics/health/mental-health/national-survey-mental-health-and-wellbeing-summary-results/2007

- ⁸⁴ Society for Mental Health, retrieved 18/02/2021 from www.smhr.org.au/welcome
- ⁸⁵ Productivity Commission, Mental Health, *Inquiry Report*. 2020, page 27-28 retrieved 18/02/2021 from www.pc.gov.au/inquiries/completed/mental-health/report/mental-health-volume1.pdf
- ⁸⁶ Health Direct, What is mental illness, retrieved 18/02/2021 from www.healthdirect.gov.au/mental-illness
- ⁸⁷ Royal Commission into Victoria's Mental Health System, 2020, *Interim report*, Victorian Government Printer, retrieved 10/02/2021 from rcvmhs.vic.gov.au/
- ⁸⁸ Productivity Commission, *Mental Health, Inquiry Report*. 2020, retrieved 10/02/2021 from www.pc.gov.au/inquiries/completed/mental-health/report/mental-health-volume1.pdf
- ⁸⁹ Royal Australian College of General Practitioners, *General Practice Health of the Nation 2019*, retrieved 10/02/2021, www.racgp.org.au/FSDEDEV/media/documents/Special%20events/Health-of-theNation-2019-Report.pdf
- ⁹⁰ Victorian Mental Illness Awareness Council as cited in the *Royal Commission into Victoria's Mental Health System, Interim report*, Victorian Government Printer, retrieved 10/02/2021 from rcvmhs.vic.gov.au
- ⁹¹ Department of Health (2020) *Victorian Population Health Survey 2017 dashboard LGA quick stats: mental health and wellbeing,* retrieved, 23/02/2021 from https://www2.health.vic.gov.au/public-health/population-health/population-health-survey-data-and-reports/victorian-population-health-survey-2017
- ⁹² Vic Health, *Indicators Survey 2015 Results*, retrieved 15/11/2016, <u>www.vichealth.vic.gov.au/-</u>/media/VHIndicators/Middle-metro/Vic161_Monash_indicator_v5.pdf?la=en&hash=B787E798AC8184EDABD4BB0AEE95D6D76228562D
- ⁹³ Metropolis Research (2019) Monash City Council, *2019 Annual Community Satisfaction Survey*, July 2019, retrieved 22/02/2021 from www.monash.vic.gov.au/files/assets/public/about-us/council/performance/monash-2019-annual-community-satisfaction-survey-final-september-2019.pdf
- ⁹⁴ Department of Health and Humans Service (2019) *Maternal and Child Health Service guidelines,* State Government of Victoria.
- ⁹⁵ Victorian Institute of Forensic Mental Health, *Submission to the RCVMHS*, and Department of Health and Human Services, Victoria's Mental Health Services Annual Report 2017–18, p. 53. as cited in Royal Commission into Victoria's Mental Health System, 2020, Interim report, page 41, Victorian Government Printer, retrieved 18/02/2021 from rcvmhs.vic.gov.au/
- ⁹⁶ Mission Australia (2020) *Mission Australia Youth Survey Report 2020*, page 5, retrieved 22/02/21 from www.missionaustralia.com.au/publications/youth-survey
- ⁹⁷ Mission Australia (2020) *Mission Australia Youth Survey Report 2020*, page 5, retrieved 22/02/21 from www.missionaustralia.com.au/publications/youth-survey
- ⁹⁸ Mission Australia (2020) *Mission Australia Youth Survey Report 2020*, page 179, retrieved 22/02/21 from www.missionaustralia.com.au/publications/youth-survey
- ⁹⁹ City of Monash, 2016, Children, Young People and Family Strategy 2016-2017

¹⁰⁰ National LGBTI Health Alliance (2020) Snapshot of mental health and suicide prevention statistics for LGBTI people, retrieved 22/02/21 from www.lgbtiqhealth.org.au/statistics/

- ¹⁰¹ Health.vic (2021) Working with LGBTI children and young people, retrieved 22/02/21 from https://working-with-lgbti-children-and-young-people
- ¹⁰² City of Monash, Age Friendly Monash: a Positive Ageing Plan 2015-2019, <u>www.monash.vic.gov.au/About-Us/Council/Publications/Plans-and-Strategies/Age-Friendly-Monash</u>
- ¹⁰³ The Commission for Senior Victorians, 2016, Ageing is everyone's business a report on isolation and loneliness amongst senior Victorians
- ¹⁰⁴ Dementia Australia (2021) *Information: What is dementia,* 25/05/21 from https://www.dementia.org.au/about-dementia/what-is-dementia
- ¹⁰⁵ Australian Bureau of Statistics (2020) *Causes of death, Australia, Cat. No. 3303.0*, retrieved 19/05/2021, https://www.abs.gov.au/statistics/health/causes-death/causes-death-australia/latest-release
- ¹⁰⁶ Dementia Australia (2018). *Dementia Prevalence Data 2018-2058*, commissioned research undertaken by NATSEM, University of Canberra as cited in Dementia Australia, *Dementia in Australia prevalence estimates 2020-2058* retrieved 19 Jan 2021 from https://www.dementia.org.au/sites/default/files/documents/2020-2058 dem prev S T update.pdf
- ¹⁰⁷ IEPCP (2017) The Health and Wellbeing Needs of Older People Living in the Eastern Region of Melbourne
- ¹⁰⁸ Better Health Channel, *Depression and ageing*, State Government of Victoria accessed 23/02/21 from <a href="https://www.betterhealth.vic.gov.au/health/conditionsandtreatments/depression-and-ageing#:~:text=There%20are%20many%20types%20of%20psychological%20therapies%20that,effective%20approach%20to%20treating%20depression%20in%20older%20people
- ¹⁰⁹ Department of Human Services (2001) *Environments for Health, Municipal Public Health and Planning Framework*, retrieved 31 October 2016, www.healthyplaces.org.au/userfiles/file/Environments%20for%20Health%20Victoria.pdf
- ¹¹⁰ VicHealth 2016, *Monash LGA Profile Vic Health Indicators Survey 2015 Results*, Vic Health, Melbourne retrieved 16 December 2016, www.vichealth.vic.gov.au/programs-and-projects/vichealth-indicators-lga-profiles-2015
- ¹¹¹ VicHealth (2016)
- ¹¹² Metropolis Research (2019), *Monash Council 2019 Annual Community Satisfaction Survey Report*, retrieved 20/04/2020, www.monash.vic.gov.au/files/assets/public/about-us/council/performance/community-satisfaction-survey-report-2019-final.pdf
- ¹¹³ VicHealth (2016)
- ¹¹⁴ VicHealth (2016)
- ¹¹⁵ VicHealth (2016)
- ¹¹⁶ Metropolis Research (2019) Monash City Council, *2019 Annual Community Satisfaction Survey*, July 2019, retrieved 22/02/2021 from www.monash.vic.gov.au/files/assets/public/about-us/council/performance/monash-2019-annual-community-satisfaction-survey-final-september-2019.pdf
- ¹¹⁷ VicHealth (2016)
- ¹¹⁸ VicHealth (2016)
- ¹¹⁹ VicHealth (2016)

¹²⁰ Victorian Health Agency (2020) *Victorian Population Health Survey 2019*, Department of Health, retrieved 06/09/2021 from www.bettersafercare.vic.gov.au/reports-and-publications/vphs2019

¹²¹ National Institute of Economic and Industry Research (NIEIR) 2018, Compiled and presented in economy.id by .id the population .id, City of Monash Economic Profile, retrieved 06/09/2021, www.economy.id.com.au/monash/employment-by-industry

- ¹²² National Institute of Economic and Industry Research (NIEIR) 2018, Compiled and presented in economy. id by .id the population .id, City of Monash Economic Profile, retrieved 06/09/2021, www.economy.id.com.au/monash
- ¹²³ National Institute of Economic and Industry Research (NIEIR) 2018, Compiled and presented in economy.id by .id the population .id, City of Monash Economic Profile, retrieved 06/09/2021, www.economy.id.com.au/monash/local-jobs
- ¹²⁴ Australian Bureau of Statistics, Census of Population and Housing 2016, compiled and presented by .id the population experts, City of Monash Economic Profile, accessed 06/09/21 www.economy.id.com.au/monash/labourforce-key-statistics?WebID=10
- ¹²⁵ Australian Bureau of Statistics, Census of Population and Housing 2016, compiled and presented by .id the population experts, City of Monash Economic Profile, accessed 06/09/21 www.economy.id.com.au/monash/local-jobs
- ¹²⁶ Australian Bureau of Statistics, Census of Population and Housing, compiled and presented in economy.id by .id the population experts, City of Monash Economic Profile, retrieved 26/04/2020 www.economy.id.com.au/monash/workers-income-quartile?WebID=10
- ¹²⁷ Australian Bureau of Statistics, Census of Population and Housing 2016, compiled and presented by .id, the population experts, City of Monash Economic Profile, accessed 26/04/2020 www.economy.id.com.au/monash/labourforce-key-statistics?WebID=10
- ¹²⁸ Hometrack 2013-2017, Housing Valuation System compiled and presented by id The Population Experts, City of Monash Economic Profile, retrieved 26/04/2020 economy.id.com.au/monash/housing-values
- ¹²⁹ State Government of Victoria (2021) *Suburban rail loop*, retrieved 24/02/2021 from <u>suburbanrailloop.vic.gov.au/</u>
- ¹³⁰ Australian Bureau of Statistics, Census of Population and Housing 2016, compiled and presented by .id, the population experts, *City of Monash Community Profile*, accessed 15/01/2019 profile.id.com.au/monash/travel-to-work?BMID=20&WebID=10
- ¹³¹ Monash Council (2017) *Integrated Transport Strategy 2017-2037*, retrieved 15/01/2019 www.monash.vic.gov.au/files/assets/public/about-us/council/publications/transport/monash-integrated-transport-strategy-2017.pdf
- ¹³² Monash City Council (2017) *Monash Open Space Strategy,* retrieved 22/04/2021 from https://www.monash.vic.gov.au/files/assets/public/building-amp-planning/strategic-planning/open-space-strategy/adopted-monash-open-space-strategy-october-2018.pdf
- ¹³³ Monash City Council (2018) *Monash Urban Landscape and Canopy Vegetation Strategy*, retrieved 22/04/2020 from www.monash.vic.gov.au/files/assets/public/building-amp-planning/strategic-planning/urban-landscape-and-canopy-vegetation/mulcvs-final-full-low-res.pdf
- ¹³⁴ Monash City Council, *Bike Trails*, retrieved 24/02/21 from www.monash.vic.gov.au/Leisure/Sports-Hobbies/Cycling/Bike-trails
- ¹³⁵Monash City Council, *Walking Tracks*, retrieved 24/02/21 from <u>www.monash.vic.gov.au/Leisure/Sports-</u>Hobbies/Walking-Tracks

¹³⁶ Monash City Council, *Walking Tracks*, retrieved 24/02/21 from www.monash.vic.gov.au/Leisure/Sports-Hobbies/Walking-Tracks

- ¹³⁷ Department of Environment, Land, Water and Planning (2020) *Victoria's Climate Science Report*, State Government of Victoria, p8 retrieved 24/02/2021 from www.climatechange.vic.gov.au/ data/assets/pdf file/0029/442964/Victorias-Climate-Science-Report-2019.pdf
- ¹³⁸ Department of Environment, Land, Water and Planning (2020) p8
- ¹³⁹ DELWP (2019) *Mapping and analysis of vegetation, heat and land use,* retrieved 2/01/2020 from www.planning.vic.gov.au/policy-and-strategy/planning-for-melbourne/plan-melbourne/cooling-greening-melbourne/mapping-and-analysis-of-vegetation,-heat-and-land-use
- ¹⁴⁰ Department of Health and Human Services (2012) *January 2009 Heatwave in Victoria: an Assessment of Health Impacts* Victoria, Australia DHHS as cited in Health Protection Branch, Department of Health and Human Services (2020) *Tackling climate change and its impacts on health through municipal public health and wellbeing planning: Guidance for local government*, p10, State Government of Victoria
- ¹⁴¹ Department of Environment, Land, Water and Planning (2020) p9
- ¹⁴² Health Protection Branch, Department of Health and Human Services (2020) *Tackling climate change and its impacts on health through municipal public health and wellbeing planning: Guidance for local government*, State Government of Victoria, p8
- ¹⁴³ Health Protection Branch, Department of Health and Human Services (2020) *Tackling climate change and its impacts on health through municipal public health and wellbeing planning: Guidance for local government*, p10, State Government of Victoria
- ¹⁴⁴ Health Protection Branch, Department of Health and Human Services (2020) p15
- ¹⁴⁵ Children and Nature Network, *Nature can improve health and wellbeing*, accessed 22/04/21 from www.childrenandnature.org/wp-content/uploads/CNN NatureImprove 16-10-27 O newlogo.pdf
- ¹⁴⁶ Health Protection Branch, Department of Health and Human Services (2020) p19
- ¹⁴⁷ Monash City Council (2016) *Environmental Sustainability Strategy 2016 2026,* retrieved 23/02/21 from www.monash.vic.gov.au/files/assets/public/our-services/environment/environmental-sustainability-strategy-2016_2026.pdf
- ¹⁴⁸ Head to Health, *Purposeful activity getting involved,* Department of Health, Australian Government, retrieved 24/02/2021 from headtohealth.gov.au/meaningful-life/purposeful-activity/getting-involved
- ¹⁴⁹ VicHealth (2012) *Increasing social connections: local government action guide No.4,* retrieved 25/02/2021 from web.pdf?la=en&hash=5479969FE07EC98CF2121FEF678BFD600CEB60D1
- ¹⁵⁰ Monash City Council, *Community Engagement Policy,* retrieved 25/02/2021 from www.monash.vic.gov.au/About-Us/Council/Governance/Policies-and-Procedures/Monash-Community-Engagement-Framework
- ¹⁵¹ Monash City Council, *Community Engagement Framework*, retrieved 25/02/2021 from https://www.monash.vic.gov.au/About-Us/Council/Governance/Policies-and-Procedures/Monash-Community-Engagement-Framework
- ¹⁵² Monash City Council, *Shape Monash*, retrieved 25/02/21 from shape.monash.vic.gov.au/
- ¹⁵³ Australian Bureau of Statistics, Census of Population and Housing, 2016 (Usual residence data). Compiled and presented in profile.id by .id (informed decisions), retrieved 25/02/21 from profile.id.com.au/monash/volunteering

¹⁵⁴ DHS, Monash C Statistical Profile for Monash LGA, Health Status and Wellbeing Indicators, retrieved 16/01/2019 from www2.health.vic.gov.au/about/publications/data/eastern-metro-region-2015

- ¹⁵⁵ Monash City Council (2019) *Annual Report 2018-2019*, retrieved 1/05/2020, https://www.monash.vic.gov.au/files/assets/public/about-us/council/publications/annual-report-2018-2019.pdf and Monash City Council (2019) *A Healthy and Resilient Monash Year Two Evaluation highlights video* retrieved 1/5/2020, https://www.monash.vic.gov.au/Services/Health-Safety/A-Healthy-and-Resilient-Monash-Integrated-Plan-2017-2021
- ¹⁵⁶ Australian Academy of Humanities (2019) *Transformative impacts of culture and creativity,* retrieved 3/3/21, https://www.humanities.org.au/new-approach/report2/
- ¹⁵⁷ Australian Academy of Humanities (2019)
- ¹⁵⁸ Australian Academy of Humanities (2019)
- ¹⁵⁹ Australian Academy of Humanities (2019)
- ¹⁶⁰ Monash City Council (2015) Oakleigh *Community Action Plan* https://www.monash.vic.gov.au/About-Us/Council-Projects/Oakleigh-Community-Action-Plan
- ¹⁶¹ Monash City Council(2015) *Ashwood Chadstone Community Action Plan* <u>www.monash.vic.gov.au/About-Us/Council/Publications/Plans-and-Strategies/Ashwood-and-Chadstone-Community-Action-Plan</u>
- ¹⁶² Monash City Council (2019) *Strengthening Mulgrave Community Action Plan* www.monash.vic.gov.au/About-Us/Council/Publications/Plans-and-Strategies/Strengthening-Mulgrave-Community-Action-Plan
- ¹⁶³ Monash City Council (2019) *Strengthening Notting Hill Community Action Plan* www.monash.vic.gov.au/About-Us/Council/Publications/Plans-and-Strategies/Strengthening-Notting-Hill-Community-Action-Plan
- ¹⁶⁴ Neighbourhood Houses Victoria (2020) *Annual Report 2019-20,* p10, retrieved 25/02/2021 from www.nhvic.org.au/annual-report
- ¹⁶⁵ Neighbourhood Houses Victoria, *What's a Neighbourhood House*, retrieved 25/02/2021 from www.nhvic.org.au/whats-a-neighbourhood-house
- ¹⁶⁶ Monash Council, *Neighbourhood Houses*, retrieved 25/02/21 from www.monash.vic.gov.au/Leisure/Neighbourhood-Houses
- ¹⁶⁷ Victorian Agency for Health Information (2021) *Victorian Population Health Survey 2019,* Department of Health, retrieved 06/09/21 from www.bettersafercare.vic.gov.au/reports-and-publications/vphs2019
- ¹⁶⁸ Source: Australian Bureau of Statistics, <u>Census of Population and Housing</u> 2011 and 2016. Compiled and presented by <u>.id</u> (informed decisions) Households with children, retrieved 1/3/21 from profile.id.com.au/monash/households-with-children
- ¹⁶⁹ Department of Education (2020) *Statistics on Victorian schools and teachings: Schools and enrolments July 2020.xls*, retrieved 1/3/2020 from www.education.vic.gov.au/about/department/Pages/factsandfigures.aspx
- ¹⁷⁰ Source: Australian Bureau of Statistics, Census of Population and Housing 2011 and 2016. Compiled and presented by <u>.id</u> (informed decisions) *Educational Institute attending,* retrieved 1/3/21 from profile.id.com.au/monash/education

- ¹⁷¹ .id, the Population Experts 2019, *Population and Household forecasts, 2016 to 2041,* retrieved 22/02/21 from forecast.id.com.au/monash/population-age-structure-map?CustomAgeFrom=10&CustomAgeTo=24&mYear1=2021&mYear3=2041
- ¹⁷² Australian Bureau of Statistics, Census of Population and Housing 2016, compiled and presented by .id, the population experts How old are we? Age structure -five year age groups in Community Profile, accessed 1/03/2021, profile.id.com.au/monash/five-year-age-groups
- ¹⁷³ Australian Bureau of Statistics, Census of Population and Housing 2016. Compiled and presented by .id, the population experts *Who are we? Highest level of schooling in Community Profile*, City of Monash, accessed 20/11/2018 from profile.id.com.au/monash/schooling
- ¹⁷⁴ Australian Institute of Health and Wellbeing (2018) *Older Australia at a glance,* retrieved 22/02/21 from www.aihw.gov.au/reports/older-people/older-australia-at-a-glance/contents/demographics-of-older-australians
- ¹⁷⁵ Australian Institute of Health and Wellbeing
- ¹⁷⁶ .id (informed decisions (2019) *Population and household forecasts, 2016 to 2041*, prepared by .id (informed decisions) retrieved 22/02/21 from forecast.id.com.au/monash/population-age-structure-map?CustomAgeFrom=65&CustomAgeTo=85&mYear1=2021&mYear3=2041
- ¹⁷⁷ Australian Institute of Health and Wellbeing
- ¹⁷⁸ ABS 2016 Census of population and housing, compiled and presented by the City of Greater Dandenong Statistics for Victorian Communities: Lone persons 65+, unpublished.
- ¹⁷⁹ ABS 2016 Census of population and housing, compiled and presented by the City of Greater Dandenong Statistics for Victorian Communities: Lone persons 65+, unpublished.
- ¹⁸⁰ ABS Census of Population and Housing, compiled and prepared by the City of Greater Dandenong & VLGA, Social Statistics for Victorian Communities, 2018, Profile of Older Residents by Municipality, City of Greater Dandenong & VLGA, unpublished.
- ¹⁸¹ Department of Health, *Life expectancy at birth: tables and charts 2007,* State Government of Victoria, retrieved 2/3/21 from www2.health.vic.gov.au/public-health/population-health-systems/health-status-of-victorians/administrative-data-and-reports-health-of-victorians/life-expectancy-estimates-and-tables
- ¹⁸² JWS Research (2021) *Age Friendly City Survey*, unpublished.
- ¹⁸³ JWS Research
- 184 JWS Research
- ¹⁸⁵ World Health Organisation (WHO) *The WHO Age-friendly Cities Framework Age Friendly World*, retrieved 23/02/2021 from <a href="mailto:extranet.who.int/agefriendlyworld/age-friendly-cities-framework/#:~:text=The%20WHO%20Age-friendly-cities-framework/#:~:

 $\frac{friendly \% 20 Cities \% 20 framework \% 20 developed \% 20 in \% 20 the, These \% 20 domains \% 20 overlap \% 20 and \% 20 interact \% 20 with \% 20 each \% 20 other$

- ¹⁸⁶ The Commission for Senior Victorians, 2016, Ageing is everyone's business a report on isolation and loneliness amongst senior Victorians
- ¹⁸⁷ Victoria's public libraries (2020) *Libraries change lives: Victorian State Budget submission 2020-2021*, retrieved 7/4/21 from

www.grlc.vic.gov.au/sites/default/files/Libraries%20Change%20Lives Victorian%20State%20Government%20 Bid 2020 21.pdf

¹⁸⁸ Monash City Council client data, unpublished.

- ¹⁸⁹ Monash Council *Monash Community Grants Program*, <u>www.monash.vic.gov.au/About-Us/Awards-</u>Grants/Community-Grants-Program
- ¹⁹⁰ Council to Homeless Persons (2019) *Making a Difference Effective Local Government Responses to Homelessness*, p5 commissioned by Monash Council 2019
- ¹⁹¹ Office of Housing (2021) *Rental Report*, Government of Victoria, retrieved 09/06/21, www.dhhs.vic.gov.au/publications/rental-report
- ¹⁹² Multicultural Centre for Women's Health, *Intersectionality Matters: A guide to engaging immigrant and refugee communities to prevent violence against women*, accessed 29/04/2020 from www.mcwh.com.au/publications/
- ¹⁹³ Australian Bureau of Statistics (2012) *4922.0 Information Paper A Statistical Definition of Homelessness*, retrieved 25/02/2021 from www.abs.gov.au/AUSSTATS/abs@.nsf/Latestproducts/4922.0Main%20Features22012#:~:text=The%20ABS%20 has%20never%20before%20had%20a%20definition,is%20in%20a%20dwelling%20that%20is%20inadequate;% 20or
- ¹⁹⁴ Monash City Council (2020) *Monash Social Housing Framework 2020-2025,* retrieved 25/02/2021 from www.monash.vic.gov.au/files/assets/public/about-us/council/council-meetings/2020-15-december/2.2a-attachment-1-council-meeting-15-december-2020.pdf
- ¹⁹⁵ Australian Bureau of Statistics, Census of Population and Housing 2016, compiled and presented by .id, the population experts, *City of Monash Community Profile*, accessed 8/02/2019 profile.id.com.au/monash/education
- ¹⁹⁶ The Mitchell Institute as cited in The Conversation (2020) *Interactive: international students make up more than 30% of population in some Australian suburbs,* retrieved 13/09/2021, https://theconversation.com/interactive-international-students-make-up-more-than-30-of-population-in-some-australian-suburbs-140626
- ¹⁹⁷ Source: Department of Social Services, compiled and presented by Social Statistics For Victorian Communities, *Migrant Settlement: Permanent settlers in Victoria by Municipality and Stream 2019,* retrieved 1/02/21 from www.socialstats.com.au/
- ¹⁹⁸ Australian Government Workplace Gender Equality Agency (2020), *Australia's Gender Pay Gap Statistics*, retrieved 2/3/21, www.wgea.gov.au/data/fact-sheets/australias-gender-pay-gap-statistics
- ¹⁹⁹ Hetherington, D. & Smith, J. (2017) *Not So Super, For Women: Superannuation and Women's Retirement Outcomes*, retrieved 9/6/20, <u>percapita.org.au/our_work/not-so-super-for-women/</u>
- ²⁰⁰ Australian Human Rights Commission (2012), *Working Without Fear Results of the Sexual Harassment National Telephone Survey 2012*, Australian Human Rights Commission, Sydney retrieved 10/8/17 www.humanrights.gov.au/sites/default/files/content/sexualharassment/survey/SHSR 2012%20Web%20Versi on%20Final.pdf
- ²⁰¹ VicHealth, (2018), *Sport participation in Victoria Research Summary Part 1*, retrieved 2/2/21, www.vichealth.vic.gov.au/media-and-resources/publications/victorian-participation-in-organised-sport
- ²⁰² State Government of Victoria (2016), *Safe and Strong: A Victorian Gender Equality Strategy*, retrieved 9/6/20, www.vic.gov.au/our-gender-equality-strategy
- ²⁰³ Vic Health (2016), *Monash LGA Profile, VicHealth Indicators Survey 2015* Results retrieved 10/8/17 www.vichealth.vic.gov.au/~/media/VHIndicators/Middle%20metro/Vic161_Monash_indicator_v5.pdf?la=en

- ²⁰⁴ Pride in Health and Wellbeing (2021) *About us*, retrieved 2/3/21, www.prideinhealth.com.au/about-us/
- ²⁰⁵ Hill, A. O., Bourne, A., McNair, R., Carman, M. and Lyons, A. (2020). Private Lives 3: The health and wellbeing of LGBTIQ people in Australia. Australian Research Centre in Sex, Health and Society.
- ²⁰⁶ Hill, A. O., Bourne, A., McNair, R., Carman, M. and Lyons, A. (2020). Private Lives 3: The health and wellbeing of LGBTIQ people in Australia. Australian Research Centre in Sex, Health and Society.
- ²⁰⁷ Census of Population and Housing 2016, compiled and presented by .id The population experts (2018) City of *Monash Community Profile Population Summary*, retrieved 22/10/2018, profile.id.com.au/monash/population
- ²⁰⁸ Census of Population and Housing 2016, compiled and presented by .id The population experts (2018) *City of Monash Community Profile Who are we?*, retrieved 22/10/2018, profile.id.com.au/monash/speaks-english
- ²⁰⁹ Census of Population and Housing 2016, compiled and presented by .id The population experts (2018) *City of Monash Community Profile, Who are we?* retrieved 22/10/2018, profile.id.com.au/monash/birthplace
- ²¹⁰ Metropolis Research, 2019, *Monash 2019 Annual Community Satisfaction Survey*, retrieved 2/3/21, https://www.monash.vic.gov.au/files/assets/public/about-us/council/performance/monash-2019-annual-community-satisfaction-survey-final-september-2019.pdf
- ²¹¹ Department of Health, *Statistical profiles of each LGA in region*, retrieved 22/9/16, www2.health.vic.gov.au/about/publications/data/eastern-metro-region-2015
- ²¹² Australian Network on Disability, retrieved 20/10/16, www.and.org.au/pages/what-is-a-disability.html
- ²¹³ Australian Network on Disability
- ²¹⁴ Australian Network on Disability
- ²¹⁵ Australian Network on Disability
- ²¹⁶ Social Statistics for Victorian Communities, *Disability by age and sex*, retrieved 2/3/21, www.socialstats.com.au/
- ²¹⁷ Source: Australian Bureau of Statistics, <u>Census of Population and Housing</u> 2011 and 2016. Compiled and presented by <u>.id</u> (informed decisions), retrieved 2/3/21, <u>profile.id.com.au/monash/unpaid-care</u>
- ²¹⁸ Social Statistics for Victorian Communities, *Centrelink Payments*, retrieved 06/09/21, www.socialstats.com.au/
- ²¹⁹ National Disability Insurance Scheme 2016, retrieved 16/12/16 ndis.gov.au/
- ²²⁰ Victorian Aborginal Hertiage Council (2021) *Welcome to County and Acknowledgements Map*, retrieved 06/09/2021, https://achris.vic.gov.au/weave/wca.html
- ²²¹ Victorian Aboriginal Heritage Council (2021)
- ²²² Australian Government (2018) Closing the Gap, retrieved 06/09/2021, www.closingthegap.gov.au
- ²²³ Australian Government (2018) *Closing the Gap,* retrieved 06/09/2021, <a href="https://pmc.gov.au/sites/default/files/reports/closing-the-gap-2018/executive-summary.html#:~:text=The%20Closing%20the%20Gap%20framework%20was%20established%20in,clear%20that%20continued%20effort%20and%20action%20is%20required
- ²²⁴ Monash City Council (2021) Monash Health and Wellbeing Survey 2021
- ²²⁵ Australian Institute of Family Studies (2018) *Elder Abuse*, retrieved 06/09/2021, https://aifs.gov.au/publications/elder-abuse/export

²²⁶ Our Watch (2016), *Understanding Violence Facts and Figures* retrieved 15/8/17, www.ourwatch.org.au/understanding-violence/facts-and-figures

²²⁷ Our Watch

- ²²⁸ Better Health Channel, *Family Violence and Aboriginal and Torres Strait Islander women,* retrieved 2/2/21, www.betterhealth.vic.gov.au/health/healthyliving/Family-violence-and-aboriginal-and-torres-strait-islanderwomen
- ²²⁹ Victorian State Government, (2017), *Diversity and Intersectionality Framework*, State of Victoria, retrieved 9 June 2020, <a href="https://www.vic.gov.au/victorian-family-violence-data-collection-framework/intersectionality-and-family-violence-data-collection-framework/intersectionality-and-family-violence-data-collection-framework/intersectionality-and-family-violence-data-collection-framework/intersectionality-and-family-violence-data-collection-framework/intersectionality-and-family-violence-data-collection-framework/intersectionality-and-family-violence-data-collection-framework/intersectionality-and-family-violence-data-collection-framework/intersectionality-and-family-violence-data-collection-framework/intersectionality-and-family-violence-data-collection-framework/intersectionality-and-family-violence-data-collection-framework/intersectionality-and-family-violence-data-collection-framework/intersectionality-and-family-violence-data-collection-framework/intersectionality-and-family-violence-data-collection-framework/intersectionality-and-family-violence-data-collection-framework/intersectionality-and-family-violence-data-collection-framework/intersectionality-and-family-violence-data-collection-family-violence-dat
- ²³⁰ Frederick, J. and Goddard, C. (2007), *Exploring the relationship between poverty and childhood adversity and abuse from the perspective of adulthood*, Child Abuse Review $16(5):323 341 \cdot \text{September 2007 retrieved } 15/8/17$,
- www.researchgate.net/publication/229544159 Exploring the relationship between poverty and childhood adversity and abuse from the perspective of adulthood
- ²³¹ VicHealth (2004), *The health costs of violence: Measuring the burden of disease caused by intimate partner violence*, Victorian Health Promotion Foundation, Melbourne retrieved 15 August 2017 www.vichealth.vic.gov.au/media-and-resources/publications/the-health-costs-of-violence
- VicHealth (2016), *Preventing Violence Against Women*, retrieved 15 August 2017, www.vichealth.vic.gov.au/our-work/preventing-violence-against-women
- ²³³ VicHealth
- ²³⁴ Australian Institute of Health and Welfare (2012), Specialist homeless services data collection 2011-12, Cat. No. HOU 267, Australian Institute of Health and Welfare, Canberra as cited at Our Watch, *Understanding Violence Facts and Figures* retrieved 15 August 2017, www.ourwatch.org.au/understanding-violence/facts-and-figures
- ²³⁵ Australian Institute of Health and Welfare (2015), Child Protection Australia 2013-14, Child Welfare Series No. 61, Cat. No.CWS 52, Australian Institute of Health and Welfare, Canberra. as cited at Our Watch, *Understanding Violence Facts and Figures* retrieved 15August 2017, www.ourwatch.org.au/understanding-violence/facts-and-figures
- ²³⁶ Blumer, C (2016) *Police across Australia dealt with domestic violence every two minutes*, ABC, retrieved 3/2/21, www.abc.net.au/news/2016-04-21/domestic-violence/7341716?nw=0
- ²³⁷ Australian Institute of Health and Welfare (2012), *Specialist Homeless Services 2011-12* Cat. No. HOU267, Australian Government, Canberra retrieved 15/8/17, www.aihw.gov.au/publication-detail/?id=60129542549&tab=2
- ²³⁸ The elimination of violence against women is also a specific target of the new United Nations Sustainable Development Goals, to which Australia is committed: United Nations (2015) Sustainable Development Goals as cited at Our Watch (2016), *Understanding Violence Facts and Figures* retrieved 15 August 2017, www.ourwatch.org.au/understanding-violence/facts-and-figures
- ²³⁹ Price Waterhouse Coopers (2015), A high price to pay: The economic case for preventing violence against women, Price Waterhouse Coopers retrieved 15 August 2017, www.pwc.com.au/publications/economic-case-preventing-violence-against-women.html
- ²⁴⁰ Our Watch (2015), *Change the Story,* Our Watch, Melbourne retrieved 15/8/17, www.ourwatch.org.au/change-the-story/

²⁴² Australian Bureau of Statistics (2013), Australian Bureau of Statistics (2013) *Personal Safety, Australia 2012*, Cat. No. 4906.0, Australian Bureau of Statistics (ABS), Canberra retrieved 15/8/17 www.abs.gov.au/ausstats/abs@.nsf/Lookup/4906.0Chapter1002012

- ²⁴⁵ Australian Institute of Health and Welfare, *People with a disability in Australia*, retrieved 2/3/21, www.aihw.gov.au/reports/disability/people-with-disability-in-australia/contents/summary
- ²⁴⁶ Victorian Government, Family violence support for LGBTIQ+ communities, <u>www.vic.gov.au/family-violence-support-lgbtiq-communities</u>
- ²⁴⁷ Better Health, Family Violence and the LGBTIQ communities, www.betterhealth.vic.gov.au/health/healthyliving/Family-violence-and-the-LGBTIQ-communities
- Australian Institute of Criminology (AIC) (2015), *Homicide in Australia: 2010–11 to 2011–12: National Homicide Monitoring Program Report No 23*, AIC retrieved 15/8/17 www.aic.gov.au/publications/mr/mr23
- ²⁵⁰ Cox, P (2015), *Violence against women: Additional analysis of the Australian Bureau of Statistics' Personal Safety Survey 2012*, Horizons Research Report, Issue 1, Australia's National Research Organisation for Women's Safety (ANROWS), Sydney, retrieved 15/8/17, apo.org.au/node/58140; and Woodlock, D., Healey, L., Howe, K., McGuire, M., Geddes, V. and Granek, S.(2014), *Voices against violence paper one: Summary report and recommendations*, Women with Disabilities Victoria, Office of the Public Advocate and Domestic Violence Resource

 Centre

 Victoria

 retrieved

 15

 August

 2017, apwd.org.au/documents/Voices/20Against/20Violence/20Paper/20One/20Executive/20Summary.pdf
- ²⁵¹ Australian Bureau of Statistics (ABS), 2012 as cited in Our Watch, *Understanding Violence Facts and Figures* retrieved 15 August 2017, www.ourwatch.org.au/Understanding-Violence/Facts-and-figures
- ²⁵² Cox, P (2015), Violence against women: Additional analysis of the Australian Bureau of Statistics' Personal Safety Survey 2012, Horizons Research Report, Issue 1, Australia's National Research Organisation for Women's Safety (ANROWS), Sydney, retrieved 15/8/17, apo.org.au/node/58140; and Woodlock, D., Healey, L., Howe, K., McGuire, M., Geddes, V. and Granek, S. (2014), Voices against violence paper one: Summary report and recommendations, Women with Disabilities Victoria, Office of the Public Advocate and Domestic Violence Resource

 Centre

 Victoria

 retrieved

 15

 August

 2017, apo.org.au/documents/Voices%20Against%20Violence%20Paper%20One%20Executive%20Summary.pdf
- ²⁵³ In 2012, 17% of all women and 5% of men had experienced violence by a partner since the age of 15. Australian Bureau of Statistics (2013), Australian Bureau of Statistics (2013) Personal *Safety, Australia 2012*, Cat. No. 4906.0, Australian Bureau of Statistics (ABS), Canberra retrieved 15/8/17 www.abs.gov.au/ausstats/abs@.nsf/Lookup/4906.0Chapter1002012
- Mouzos, J. (1999), *Femicide: An overview of major findings,* No. 124, Australian Institute of Criminology, Canberra, pp. 1-6; Statistics Canada (2003), Family violence in Canada: A statistical profile 2003, Canadian Centre for Justice Statistics, Ministry of Justice, Canada retrieved 15 August 2017 www.statcan.gc.ca/pub/85-224-x/85-224-x/85-224-x2003000-eng.pdf

²⁴³ Australian Bureau of Statistics

²⁴⁴ Australian Bureau of Statistics

²⁵⁵ National Crime Prevention (2001), Young people and domestic violence: National research on young people's attitudes and experiences of domestic violence, Crime Prevention Branch, Commonwealth Attorney-General's Department, Canberra retrieved 15/8/17 trove.nla.gov.au/work/9857165; and Cox, P (2015), Violence against women: Additional analysis of the Australian Bureau of Statistics' Personal Safety Survey 2012, Horizons Research Report, Issue 1, Australia's National Research Organisation for Women's Safety (ANROWS), Sydney, retrieved 15/8/17, apo.org.au/node/58140

- ²⁵⁶ ABS (2013), Australian Bureau of Statistics (2013) *Personal Safety, Australia 2012*, Cat. No. 4906.0, Australian Bureau of Statistics (ABS), Canberra. Survey extrapolated to population figures on the basis of 3.8% of all women surveyed reporting having experienced physical or sexual violence from a non-partner in the past 12 months (and approximately 9 million women over the age of 18 in Australia) retrieved 15/8/17, www.abs.gov.au/ausstats/abs@.nsf/Lookup/4906.0Chapter5002012
- ²⁵⁷ Johnson, M. and Bennett, E. (2015), Everyday sexism: Australian women's experiences of street harassment, The Australia Institute, Canberra retrieved 15/8/17, www.tai.org.au/content/everyday-sexism
- ²⁵⁸ Australian Bureau of Statistics (2013) Personal Safety, Australia 2012, Cat. No. 4906.0, Australian Bureau of Statistics (ABS), Canberra. Survey extrapolated to population figures on the basis of 3.8% of all women surveyed reporting having experienced physical or sexual violence from a non-partner in the past 12 months (and approximately 9 million women over the age of 18 in Australia) retrieved 15/8/17, www.abs.gov.au/ausstats/abs@.nsf/Lookup/4906.0Chapter1002012
- ²⁵⁹ Cox, P (2015), *Violence against women: Additional analysis of the Australian Bureau of Statistics' Personal Safety Survey 2012*, Horizons Research Report, Issue 1, Australia's National Research Organisation for Women's Safety (ANROWS), Sydney, retrieved 15/8/17, apo.org.au/node/58140; and Woodlock, D., Healey, L., Howe, K., McGuire, M., Geddes, V. and Granek, S. (2014), *Voices against violence paper one: Summary report and recommendations*, Women with Disabilities Victoria, Office of the Public Advocate and Domestic Violence Resource

 Centre

 Victoria

 retrieved

 15

 August

 2017, wdv.org.au/documents/Voices%20Against%20Violence%20Paper%20One%20Executive%20Summary.pdf
- ²⁶⁰ Steering Committee for the Review of Government Service Provision (2014) as cited in Our Watch, *Understanding Violence Facts and Figures* retrieved 15 August 2017, www.ourwatch.org.au/understanding-violence/facts-and-figures
- ²⁶¹ Crime Statistics Agency (2021), *Family Violence Data Portal*, Data Tables -Victoria Police, retrieved 06/09/2021, www.crimestatistics.vic.gov.au/family-violence-data-portal/download-data-tables
- ²⁶² Royal Commission into Family Violence (2015), Summary and Recommendations, retrieved 2/3/21, refv.archive.royalcommission.vic.gov.au/Report-Recommendations.html
- ²⁶³ Victorian Government (2016), *Safe and Strong: A Victorian Gender Equity Strategy*, retrieved 15/3/21 www.vic.gov.au/safe-and-strong-victorian-gender-equality
- ²⁶⁴ Crime Statistics Agency (2019), *Family Violence Data Portal, Data Tables* -Victoria Police, retrieved 1/5/2020, www.crimestatistics.vic.gov.au/family-violence-data-portal/download-data-tables
- ²⁶⁵ Australian Institute of Health and Welfare (2018) *Family, domestic and sexual violence in Australia, 2018,* retrieved 3/2/21, <u>www.aihw.gov.au/reports/domestic-violence/family-domestic-sexual-violence-in-australia-2018/summary</u>
- ²⁶⁶ Crime Statistics Victoria (2021) Sexual offences and rate in Monash, unpublished.
- ²⁶⁷ City of Monash (2016), *Prevention of Violence Against Women,* City of Monash, retrieved 15 August 2017, www.monash.vic.gov.au/Services/Health-amp-Safety/Prevention-of-Violence-Against-Women

²⁶⁸ Monash City Council (2017) *Monash Safeguarding Children and Young People Policy Statement*, retrieved 19/03/2019, www.monash.vic.gov.au/files/assets/public/our-services/children-and-family/safeguarding-children-and-young-people-policy-statement-feb2019.pdf

²⁶⁹ Department of Human Services (2020) *Child Safe Standards*, State Government of Victoria, retrieved 2/3/21, <a href="www.dhhs.vic.gov.au/publications/child-safe-standards#:~:text=The%20Child%20Safe%20Standards%20form%20part%20of%20the,the%20oversight%20body%20for%20the%20Child%20Safe%20Standard

- ²⁷⁰ Australian Childhood Foundation *Safeguarding Children Certification*, retrieved 2/3/21, professionals.childhood.org.au/safeguarding-children-services-old/certification-program/
- ²⁷¹ Australian Safe Communities Foundation, *Becoming a safe community*, retrieved 6/10/16, www.safecommunities.net.au/index.php/becoming-a-safe-community
 ²⁷² Vic Health, *Indicators Survey 2015 Results*, retrieved 15/11/16, www.vichealth.vic.gov.au/media-and-
- resources/publications/vichealth- indicators-lga-profiles-2015 www.vichealth.vic.gov.au/media-and-profiles-2015
- ²⁷³ Metropolis Research (2019) *Monash City Council 2019 Annual Community Satisfaction Survey*, Monash City Council, retrieved 2/3/21, www.monash.vic.gov.au/files/assets/public/about-us/council/performance/monash-2019-annual-community-satisfaction-survey-final-september-2019.pdf
- ²⁷⁴ Crime Statistics Victoria (2021) *Data Tables LGA Criminal Incidents year ending March 2021*, retrieved 06/09/21, www.crimestatistics.vic.gov.au/crime-statistics/latest-victorian-crime-data/download-data
- ²⁷⁵ Crime Statistics Victoria
- ²⁷⁶ Metropolis Research (2019) *Monash City Council 2019 Annual Community Satisfaction Survey,* Monash City Council, retrieved 2/3/21, www.monash.vic.gov.au/files/assets/public/about-us/council/performance/monash-2019-annual-community-satisfaction-survey-final-september-2019.pdf and

Metropolis Research (2020) *Monash City Council – 2020 Annual Community Satisfaction Survey*, Monash City Council, retrieved 2/3/21, www.monash.vic.gov.au/files/assets/public/about-us/council/performance/monash-2020-annual-community-satisfaction-survey-report-final.pdf and

Metropolis Research (2021) *Monash City Council -2021 Annual Community Satisfaction Survey,* Monash City Council, retrieved 06/09/2021, www.monash.vic.gov.au/files/assets/public/about-us/council/performance/monash-2021-annual-community-satisfaction-survey-report-final 1.pdf

- ²⁷⁷ Monash City Council (2021) *Monash Health and Wellbeing Survey,* unpublished.
- ²⁷⁸ City of Monash (2015) *Community Safety Framework 2015-20*, retrieved 31 October 2016, www.monash.vic.gov.au/files/assets/public/about-us/council/publications/community-safety-framework-2015-2020.pdf
- ²⁷⁹ City of Monash