ADVERTISED COPY - CITY OF MONASH

This copied document is made available for the sole purpose of enabling its consideration and review as part of a planning process under the Planning and Environment Act.

The document must not be used for any purpose which may breach copyright.

7

CLAUSE 58 ASSESSMENT



(Smallest value for Ext storage if more than 1 apt in the type)

	apt in the type)														
APT TYPE	APT NUMBER	N.ROOMS	NUMBER	Bedrm Size	Living Area m ²	Apt Depth	Windows	Balc. Depth	Balc. Area m²	Accessible	Int Storage m ³	Min Ext Storage m ³	Total Storage m ³	Storage Standard	Ventilation
T01	305 - 1805 (Typ)	2 BED 2 BATH	16	✓	✓	✓	✓	✓	✓	✓	14.7	0	14.7	✓	-
T02	306 - 906 (Typ)	3 BED	7	~	✓	✓	~	~	✓	~	16.91	0	16.91	✓	✓
T03	309 - 909 (typ)	2 BED 2 BATH	7	~	✓	✓	~	~	✓	-	14.09	0	14.09	✓	✓
T04	301 - 901 (Typ)	2 BED 2 BATH	7	~	✓	✓	~	~	✓	-	13.06	3.88	16.94	✓	-
T04a	1001 - 2001 (Typ)	2 BED 2 BATH	11	~	✓	✓	~	~	✓	-	12.47	3.88	16.35	✓	-
T05	902 - 2002 (Typ)	2 BED 2 BATH	18	~	✓	✓	~	~	✓	-	12.72	2.07	14.79	✓	✓
T06	1007 - 1807 (Typ)	2 BED 2 BATH	9	~	✓	✓	~	~	✓	~	11.1	3.19	14.29	✓	-
T06a	307 - 907 (Typ)	2 BED 2 BATH	7	~	✓	✓	~	~	✓	~	10.48	3.88	14.36	✓	-
T06b	308 - 908 (Typ)	2 BED 2 BATH	7	~	✓	~	~	~	✓	~	10.15	3.88	14.03	✓	-
Т06с	303 - 2003 (Typ)	2 BED 2 BATH	18	~	✓	~	~	~	✓	~	14.52	0	14.52	✓	-
T07	304 - 1804 (Typ)	2 BED 2 BATH	16	~	✓	~	~	~	✓	-	12.39	3.47	15.86	✓	✓
T08	1006 - 1806 (Typ)	3 BED	9	~	✓	~	~	~	✓	~	22.53	0	22.53	✓	✓
T09	1008 - 1808 (Typ)	2 BED 2 BATH	9	~	✓	~	~	~	✓	-	13.3	2.94	16.24	✓	✓
T10	1905 - 2005 (Typ)	3 BED	2	✓	✓	✓	✓	✓	✓	-	22.12	0	22.12	✓	✓
T11	1906 - 2006 (Typ)	3 BED	2	✓	✓	✓	✓	✓	✓	-	22.6	0	22.6	✓	✓
T12	1904 - 2004 (Typ)	3 BED	2	✓	✓	✓	✓	✓	✓	✓	24.07	0	24.07	✓	✓

TOTAL													
	147	147	147	147	147	147	147	75	1667.94	217.79	1885.73	147	72
PERCENTAGE		100.0%	100.0%	100.0%	100.0%	100.0%	100.0%	51.0%				100.0%	49.0%

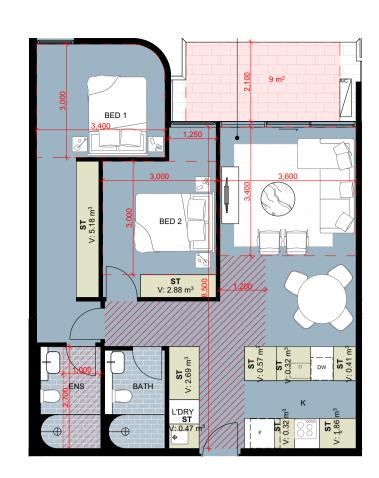
DATE	REVISION	BY	CHK	NO.
20/11/2020	TOWN PLANNING SUBMISSION	XL	NA	-
27/07/2021	UPDATED FOR RFI	XL	NA	1





SCALE 1:0.67 @A1 **DATE** 27/07/2021 REVISION





NSA: 87m² BALCONY: 11m²

01: 2 BED 2 BATH		REQ.	Y/N	COMMENTS
BEDROOM:	Main Bedroom 3 x 3.4m min.: 2nd Bedroom 3 x 3m min.		Υ	
LIVING AREA:	2 or more Bed living areas to be 3.6m min. width - Total: 12sqm	12sqm	Υ	
ROOM DEPTH:	9m Max. Depth, if living, dining and kitchen are combined. Kitchen must be located furthest from window. Ceiling height must be 2.7m floor to ceiling.		Υ	
WINDOWS:	If a window is provided through a smaller area within the room, the area must be min. 1.2m width, a max. depth of 1.5m. The window must have a clear view to the sky.		Υ	
STORAGE:	2 Bed - Min. storage volume within dwelling 9m3. Total - 14m3; 3 or more Bed - Min. storage volume within dwelling 12m3. Total - 18m3	14m3	Υ	Refer to sheet 7.1 schedule for min Storage volume
PRIVATE OPEN SPACE:	2 Bed 8sqm 2m depth; 3 Bed 12sqm 2.4m depth	8sqm	Υ	
ACCESSIBILITY:	A clear opening width of 850mm min at the entrance to the main building. A clear path of 1.2m that connects to the main bedroom, adaptable bathroom abd living area. At least 1 adaptable bathroom within the apartment.		Υ	
NATURAL VENTILATION:	Requirements of cross ventilation; max path 18m: min path 5m		N	



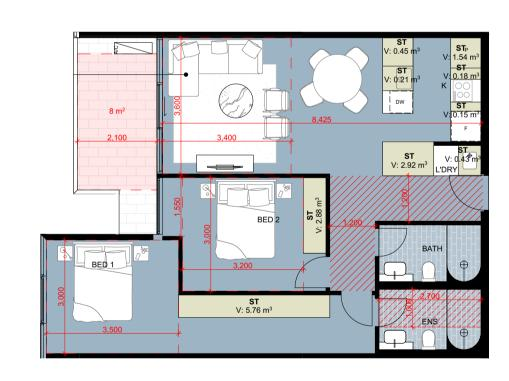
NSA: 78m²

BALCONY: 10m ²				
T05: 2 BED 2 BATH		REQ.	Y/N	COMMENTS
BEDROOM:	Main Bedroom 3 x 3.4m min.: 2nd Bedroom 3 x 3m min.		Υ	
LIVING AREA:	2 or more Bed living areas to be 3.6m min. width - Total: 12sqm	12sqm	Υ	
ROOM DEPTH:	9m Max. Depth, if living, dining and kitchen are combined. Kitchen must be located furthest from window. Ceiling height must be 2.7m floor to ceiling.		Υ	
WINDOWS:	If a window is provided through a smaller area within the room, the area must be min. 1.2m width, a max. depth of 1.5m. The window must have a clear view to the sky.		Υ	
STORAGE:	2 Bed - Min. storage volume within dwelling 9m3. Total - 14m3; 3 or more Bed - Min. storage volume within dwelling 12m3. Total - 18m3	14m3	Υ	Refer to sheet 7.1 schedule for min Storage volume
PRIVATE OPEN SPACE:	2 Bed 8sqm 2m depth; 3 Bed 12sqm 2.4m depth	8sqm	Υ	
ACCESSIBILITY:	A clear opening width of 850mm min at the entrance to the main building. A clear path of 1.2m that connects to the main bedroom, adaptable bathroom abd living area. At least 1 adaptable bathroom within the apartment.		Υ	
NATURAL VENTILATION:	Requirements of cross ventilation; max path 18m: min path 5m		Υ	



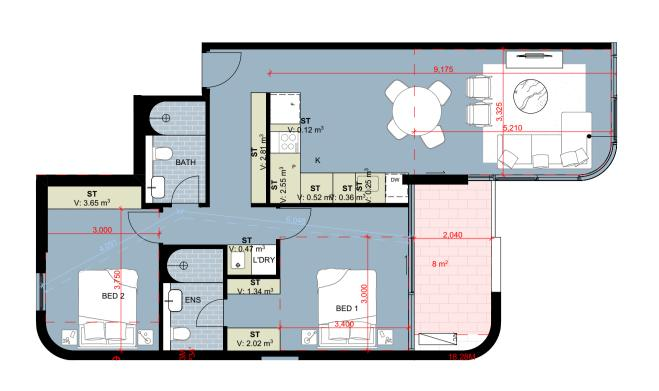
NSA: 107m² BALCONY: 15m²

T02: 3 BED		REQ.	Y/N	COMMENTS
BEDROOM:	Main Bedroom 3 x 3.4m min.: 2nd Bedroom 3 x 3m min.		Y	
LIVING AREA:	2 or more Bed living areas to be 3.6m min. width - Total: 12sqm	12sqm	Υ	
ROOM DEPTH:	9m Max. Depth, if living, dining and kitchen are combined. Kitchen must be located furthest from window. Ceiling height must be 2.7m floor to ceiling.		Υ	
WINDOWS:	If a window is provided through a smaller area within the room, the area must be min. 1.2m width, a max. depth of 1.5m. The window must have a clear view to the sky.		Y	
STORAGE:	2 Bed - Min. storage volume within dwelling 9m3. Total - 14m3; 3 or more Bed - Min. storage volume within dwelling 12m3. Total - 18m3	18m3	Y	Refer to sheet 7.1 schedule for min Storage volume
PRIVATE OPEN SPACE:	2 Bed 8sqm 2m depth; 3 Bed 12sqm 2.4m depth	12sqm	Υ	
ACCESSIBILITY:	A clear opening width of 850mm min at the entrance to the main building. A clear path of 1.2m that connects to the main bedroom, adaptable bathroom abd living area. At least 1 adaptable bathroom within the apartment.		Υ	
NATURAL VENTILATION:	Requirements of cross ventilation; max path 18m: min path 5m		Υ	



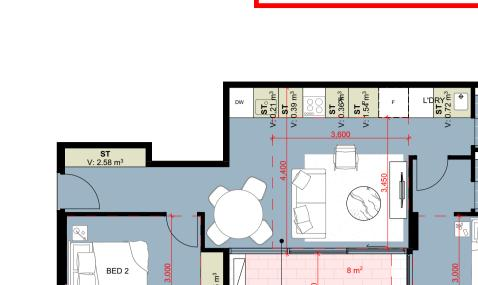
NSA: 86m² BALCONY: 11m²

T06: 2 BED 2 BATH		REQ.	Y/N	COMMENTS
BEDROOM:	Main Bedroom 3 x 3.4m min.: 2nd Bedroom 3 x 3m min.		Υ	
LIVING AREA:	2 or more Bed living areas to be 3.6m min. width - Total: 12sqm	12sqm	Υ	
ROOM DEPTH:	9m Max. Depth, if living, dining and kitchen are combined. Kitchen must be located furthest from window. Ceiling height must be 2.7m floor to ceiling.		Υ	
WINDOWS:	If a window is provided through a smaller area within the room, the area must be min. 1.2m width, a max. depth of 1.5m. The window must have a clear view to the sky.		Υ	
STORAGE:	2 Bed - Min. storage volume within dwelling 9m3. Total - 14m3; 3 or more Bed - Min. storage volume within dwelling 12m3. Total - 18m3	14m3	Υ	Refer to sheet 7.1 schedule for min Storage volume
PRIVATE OPEN SPACE:	2 Bed 8sqm 2m depth; 3 Bed 12sqm 2.4m depth	8sqm	Υ	
ACCESSIBILITY:	A clear opening width of 850mm min at the entrance to the main building. A clear path of 1.2m that connects to the main bedroom, adaptable bathroom abd living area. At least 1 adaptable bathroom within the apartment.		Υ	
NATURAL VENTILATION:	Requirements of cross ventilation; max path 18m: min path 5m		N	



NSA: 91m² BALCONY: 10m²

BALCONY: 10m ²				
T03: 2 BED 2 BATH		REQ.	Y/N	COMMENTS
BEDROOM:	Main Bedroom 3 x 3.4m min.: 2nd Bedroom 3 x 3m min.		Υ	
LIVING AREA:	2 or more Bed living areas to be 3.6m min. width - Total: 12sqm	12sqm	Υ	
ROOM DEPTH:	9m Max. Depth, if living, dining and kitchen are combined. Kitchen must be located furthest from window. Ceiling height must be 2.7m floor to ceiling.		Y	
WINDOWS:	If a window is provided through a smaller area within the room, the area must be min. 1.2m width, a max. depth of 1.5m. The window must have a clear view to the sky.		Υ	
STORAGE:	2 Bed - Min. storage volume within dwelling 9m3. Total - 14m3; 3 or more Bed - Min. storage volume within dwelling 12m3. Total - 18m3	14m3	Y	Refer to sheet 7.1 schedule for min Storage volume
PRIVATE OPEN SPACE:	2 Bed 8sqm 2m depth; 3 Bed 12sqm 2.4m depth	8sqm	Υ	
ACCESSIBILITY:	A clear opening width of 850mm min at the entrance to the main building. A clear path of 1.2m that connects to the main bedroom, adaptable bathroom abd living area. At least 1 adaptable bathroom within the apartment.		N	
NATURAL VENTILATION:	Requirements of cross ventilation; max path 18m: min path 5m		Y	



ADVERTISED COPY - CITY OF MONASH

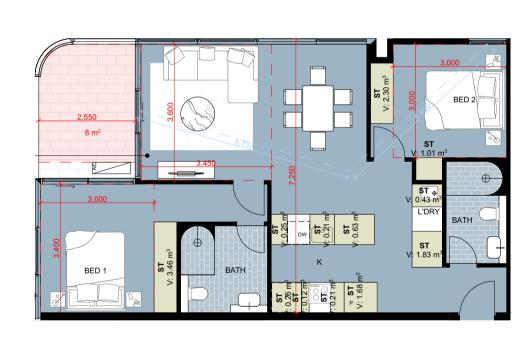
This copied document is made available for the sole purpose of enabling its consideration and review as part of a planning process under the Planning and Environment Act.

The document must not be used for any purpose which may

breach copyright.

NSA: 75m²

T04: 2 BED 2 BATH			Y/N	COMMENTS
BEDROOM:	Main Bedroom 3 x 3.4m min.: 2nd Bedroom 3 x 3m min.		Υ	
LIVING AREA:	2 or more Bed living areas to be 3.6m min. width - Total: 12sqm	12sqm	Υ	
ROOM DEPTH:	9m Max. Depth, if living, dining and kitchen are combined. Kitchen must be located furthest from window. Ceiling height must be 2.7m floor to ceiling.		Υ	
WINDOWS:	If a window is provided through a smaller area within the room, the area must be min. 1.2m width, a max. depth of 1.5m. The window must have a clear view to the sky.		Υ	
STORAGE:	2 Bed - Min. storage volume within dwelling 9m3. Total - 14m3; 3 or more Bed - Min. storage volume within dwelling 12m3. Total - 18m3	14m3	Υ	Refer to sheet 7.1 schedule for min Storage volume
PRIVATE OPEN SPACE:	2 Bed 8sqm 2m depth; 3 Bed 12sqm 2.4m depth	8sqm	Υ	
ACCESSIBILITY:	A clear opening width of 850mm min at the entrance to the main building. A clear path of 1.2m that connects to the main bedroom, adaptable bathroom abd living area. At least 1 adaptable bathroom within the apartment.		N	
NATURAL /ENTILATION:	Requirements of cross ventilation; max path 18m: min path 5m		N	






T07: 2 BED 2 BATH		REQ.	Y/N	COMMENTS
BEDROOM:	Main Bedroom 3 x 3.4m min.: 2nd Bedroom 3 x 3m min.		Υ	
LIVING AREA:	2 or more Bed living areas to be 3.6m min. width - Total: 12sqm	12sqm	Υ	
ROOM DEPTH:	9m Max. Depth, if living, dining and kitchen are combined. Kitchen must be located furthest from window. Ceiling height must be 2.7m floor to ceiling.		Υ	
WINDOWS:	If a window is provided through a smaller area within the room, the area must be min. 1.2m width, a max. depth of 1.5m. The window must have a clear view to the sky.		Y	
STORAGE:	2 Bed - Min. storage volume within dwelling 9m3. Total - 14m3; 3 or more Bed - Min. storage volume within dwelling 12m3. Total - 18m3	14m3	Υ	Refer to sheet 7.1 schedule for min Storage volume
PRIVATE OPEN SPACE:	2 Bed 8sqm 2m depth; 3 Bed 12sqm 2.4m depth	8sqm	Υ	
ACCESSIBILITY:	A clear opening width of 850mm min at the entrance to the main building. A clear path of 1.2m that connects to the main bedroom, adaptable bathroom abd living area. At least 1 adaptable bathroom within the apartment.		N	
NATURAL VENTILATION:	Requirements of cross ventilation; max path 18m: min path 5m		Υ	



NSA: 123m² BALCONY: 14m²

BALCONY: 14m ²				
T08: 3 BED		REQ.	Y/N	COMMENTS
BEDROOM:	Main Bedroom 3 x 3.4m min.: 2nd Bedroom 3 x 3m min.		Y	
LIVING AREA:	2 or more Bed living areas to be 3.6m min. width - Total: 12sqm	12sqm	Υ	
ROOM DEPTH:	9m Max. Depth, if living, dining and kitchen are combined. Kitchen must be located furthest from window. Ceiling height must be 2.7m floor to ceiling.		Y	
WINDOWS:	If a window is provided through a smaller area within the room, the area must be min. 1.2m width, a max. depth of 1.5m. The window must have a clear view to the sky.		Υ	
STORAGE:	2 Bed - Min. storage volume within dwelling 9m3. Total - 14m3; 3 or more Bed - Min. storage volume within dwelling 12m3. Total - 18m3	18m3	Y	Refer to sheet 7.1 schedule for min Storage volume
PRIVATE OPEN SPACE:	2 Bed 8sqm 2m depth; 3 Bed 12sqm 2.4m depth	12sqm	Y	
ACCESSIBILITY:	A clear opening width of 850mm min at the entrance to the main building. A clear path of 1.2m that connects to the main bedroom, adaptable bathroom abd living area. At least 1 adaptable bathroom within the apartment.		Υ	
NATURAL VENTILATION:	Requirements of cross ventilation; max path 18m: min path 5m		N	









NSA: 77m² BALCONY: 10m²

09: 2 BED 2 BATH		REQ.	Y/N	COMMENTS
BEDROOM:	Main Bedroom 3 x 3.4m min.: 2nd Bedroom 3 x 3m min.		Y	
LIVING AREA:	2 or more Bed living areas to be 3.6m min. width - Total: 12sqm	12sqm	Y	
ROOM DEPTH:	9m Max. Depth, if living, dining and kitchen are combined. Kitchen must be located furthest from window. Ceiling height must be 2.7m floor to ceiling.		Y	
WINDOWS:	If a window is provided through a smaller area within the room, the area must be min. 1.2m width, a max. depth of 1.5m. The window must have a clear view to the sky.		Υ	
STORAGE:	2 Bed - Min. storage volume within dwelling 9m3. Total - 14m3; 3 or more Bed - Min. storage volume within dwelling 12m3. Total - 18m3	14m3	Y	Refer to sheet 7.1 schedule for min Storage volume
PRIVATE OPEN SPACE:	2 Bed 8sqm 2m depth; 3 Bed 12sqm 2.4m depth	8sqm	Y	
ACCESSIBILITY:	A clear opening width of 850mm min at the entrance to the main building. A clear path of 1.2m that connects to the main bedroom, adaptable bathroom abd living area. At least 1 adaptable bathroom within the apartment.		Υ	
NATURAL VENTILATION:	Requirements of cross ventilation; max path 18m: min path 5m		Υ	



NSA: 121m² BALCONY: 14m²

T10: 3 BED		REQ.	Y/N	COMMENTS
BEDROOM:	Main Bedroom 3 x 3.4m min.: 2nd Bedroom 3 x 3m min.		Υ	
LIVING AREA:	2 or more Bed living areas to be 3.6m min. width - Total: 12sqm	12sqm	Υ	
ROOM DEPTH:	9m Max. Depth, if living, dining and kitchen are combined. Kitchen must be located furthest from window. Ceiling height must be 2.7m floor to ceiling.		Υ	
WINDOWS:	If a window is provided through a smaller area within the room, the area must be min. 1.2m width, a max. depth of 1.5m. The window must have a clear view to the sky.		Υ	
STORAGE:	2 Bed - Min. storage volume within dwelling 9m3. Total - 14m3; 3 or more Bed - Min. storage volume within dwelling 12m3. Total - 18m3	18m3	Υ	Refer to sheet 7.1 schedule for min Storage volume
PRIVATE OPEN SPACE:	2 Bed 8sqm 2m depth; 3 Bed 12sqm 2.4m depth	12sqm	Υ	
ACCESSIBILITY:	A clear opening width of 850mm min at the entrance to the main building. A clear path of 1.2m that connects to the main bedroom, adaptable bathroom abd living area. At least 1 adaptable bathroom within the apartment.		Ν	
NATURAL VENTILATION:	Requirements of cross ventilation; max path 18m: min path 5m		Υ	



NSA: 116m² BALCONY: 15m²

T11: 2 BED 2 BATH		REQ.	Y/N	COMMENTS
BEDROOM:	Main Bedroom 3 x 3.4m min.: 2nd Bedroom 3 x 3m min.		Υ	
LIVING AREA:	2 or more Bed living areas to be 3.6m min. width - Total: 12sqm	12sqm	Υ	
ROOM DEPTH:	9m Max. Depth, if living, dining and kitchen are combined. Kitchen must be located furthest from window. Ceiling height must be 2.7m floor to ceiling.		Υ	
WINDOWS:	If a window is provided through a smaller area within the room, the area must be min. 1.2m width, a max. depth of 1.5m. The window must have a clear view to the sky.		Υ	
STORAGE:	2 Bed - Min. storage volume within dwelling 9m3. Total - 14m3; 3 or more Bed - Min. storage volume within dwelling 12m3. Total - 18m3	18m3	Υ	Refer to sheet 7.1 schedule for min Storage volume
PRIVATE OPEN SPACE:	2 Bed 8sqm 2m depth; 3 Bed 12sqm 2.4m depth	12sqm	Υ	
ACCESSIBILITY:	A clear opening width of 850mm min at the entrance to the main building. A clear path of 1.2m that connects to the main bedroom, adaptable bathroom abd living area. At least 1 adaptable bathroom within the apartment.		N	
NATURAL VENTILATION:	Requirements of cross ventilation; max path 18m: min path 5m		Υ	



NSA: 109m²

BALCONY: 14m ²							
T12: 3 BED		Y/N	COMMENTS				
Main Bedroom 3 x 3.4m min.: 2nd Bedroom 3 x 3m min.		Υ					
2 or more Bed living areas to be 3.6m min. width - Total: 12sqm	12sqm	Y					
9m Max. Depth, if living, dining and kitchen are combined. Kitchen must be located furthest from window. Ceiling height must be 2.7m floor to ceiling.		Υ					
If a window is provided through a smaller area within the room, the area must be min. 1.2m width, a max. depth of 1.5m. The window must have a clear view to the sky.		Υ					
2 Bed - Min. storage volume within dwelling 9m3. Total - 14m3; 3 or more Bed - Min. storage volume within dwelling 12m3. Total - 18m3	18m3	Υ	Refer to sheet 7.1 schedule for min Storage volume				
2 Bed 8sqm 2m depth; 3 Bed 12sqm 2.4m depth	12sqm	Υ					
A clear opening width of 850mm min at the entrance to the main building. A clear path of 1.2m that connects to the main bedroom, adaptable bathroom abd living area. At least 1 adaptable bathroom within the apartment.		Υ					
Requirements of cross ventilation; max path 18m: min path 5m		Υ					
	2 or more Bed living areas to be 3.6m min. width - Total: 12sqm 9m Max. Depth, if living, dining and kitchen are combined. Kitchen must be located furthest from window. Ceiling height must be 2.7m floor to ceiling. If a window is provided through a smaller area within the room, the area must be min. 1.2m width, a max. depth of 1.5m. The window must have a clear view to the sky. 2 Bed - Min. storage volume within dwelling 9m3. Total - 14m3; 3 or more Bed - Min. storage volume within dwelling 12m3. Total - 18m3 2 Bed 8sqm 2m depth; 3 Bed 12sqm 2.4m depth A clear opening width of 850mm min at the entrance to the main building. A clear path of 1.2m that connects to the main bedroom, adaptable bathroom abd living area. At least 1 adaptable bathroom within the apartment. Requirements of cross ventilation; max path 18m: min	2 or more Bed living areas to be 3.6m min. width - Total: 12sqm 9m Max. Depth, if living, dining and kitchen are combined. Kitchen must be located furthest from window. Ceiling height must be 2.7m floor to ceiling. If a window is provided through a smaller area within the room, the area must be min. 1.2m width, a max. depth of 1.5m. The window must have a clear view to the sky. 2 Bed - Min. storage volume within dwelling 9m3. Total - 14m3; 3 or more Bed - Min. storage volume within dwelling 12m3. Total - 18m3 2 Bed 8sqm 2m depth; 3 Bed 12sqm 2.4m depth A clear opening width of 850mm min at the entrance to the main building. A clear path of 1.2m that connects to the main bedroom, adaptable bathroom abd living area. At least 1 adaptable bathroom within the apartment. Requirements of cross ventilation; max path 18m: min	Main Bedroom 3 x 3.4m min.: 2nd Bedroom 3 x 3m min. 2 or more Bed living areas to be 3.6m min. width - Total: 12sqm 9m Max. Depth, if living, dining and kitchen are combined. Kitchen must be located furthest from window. Ceiling height must be 2.7m floor to ceiling. If a window is provided through a smaller area within the room, the area must be min. 1.2m width, a max. depth of 1.5m. The window must have a clear view to the sky. 2 Bed - Min. storage volume within dwelling 9m3. Total - 14m3; 3 or more Bed - Min. storage volume within dwelling 12m3. Total - 18m3 2 Bed 8sqm 2m depth; 3 Bed 12sqm 2.4m depth A clear opening width of 850mm min at the entrance to the main building. A clear path of 1.2m that connects to the main bedroom, adaptable bathroom abd living area. At least 1 adaptable bathroom within the apartment. Requirements of cross ventilation; max path 18m: min				

