# **SDAPP** Sustainable Design Assessment

in the Planning Process 10 Key Sustainable Building Categories





# Sunshading

Building design for a sustainable future

What's included in this fact sheet:

What is sunshading? Sun angles **Comparing different external** 

**Shading devices** 

- Integrated or 'built in' devices
- Fixed horizontal projection
- Adjustable horizontal projection(s)
- Fixed vertical fins
- Adjustable vertical fins or battens
- Fixed perforated screens

Where can I find out more? **Mandatory Requirements Best Practice Standards** 

**Show on Planning Application Drawings** 

This Fact Sheet explains the different types of sun shading and the impact it will have on the indoor environment quality and energy demand of a building. It also details the type of shading that is best suited to the different orientations and facades of the building.

# What is sunshading?

Historical architecture relied on passive design approaches, such as the inclusion of sun shading to provide comfortable indoor conditions. Since the second half of the 20th century, when technology became affordable and readily available, building design was able to rely on energy hungry devices, such as air conditioning and artificial lighting to provide the desired comfort. With energy becoming more expensive and showing the effects on our environment, Council encourages you to design buildings that thrive on passive design, rather than active appliances.

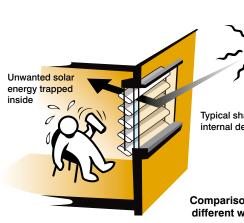
Did you know that external sun shading can be up to 5 times more effective than internal shading?


External shading devices protect the building envelope and reduce heat transfer through the building fabric. Whereas internal shading devices can reflect a small proportion of the heat that has already penetrated the buildings fabric.

Appropriately designed sun shading will not only support comfortable building temperatures but will help you save energy and money on cooling and heating systems.

Melbourne's climate requires building facade design that responds to changing summer and winter temperatures and changing sun angles throughout the year. Fixed or flexible external shading should protect your windows from unwanted heat gain in summer and allow for desired heat gain

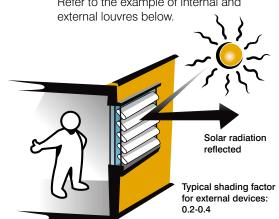
The effectiveness of different shading devices is expressed as the Fc value, also called the shading factor. It is measured in the proportion of solar energy entering a window. A low figure means the shading device is very effective, most of the solar energy is excluded. A high figure means the shading device is not very effective, a lot of heat enters the room. A figure of 1 means no shading device is applied. Refer to the example of internal and





Typical shading factor for internal devices: 0.6-0.9

Comparison of solar heat gains through different window treatments in summer

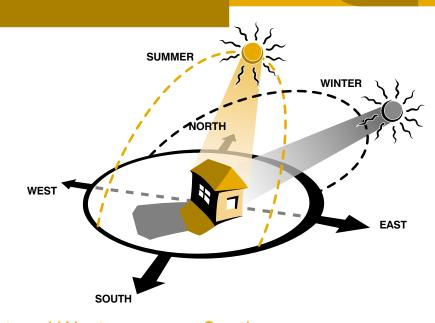




## Sun angles

# Different facades require different external shading

The graphic to the right shows how sun angles change, depending on the season, the orientation, and time of the day. Generally speaking, summer sun angles are high (up to 75°) and winter angles are considerably lower (up to 29°). Furthermore, midday sun in the North is higher than morning or evening sun in the East and West.



#### North:

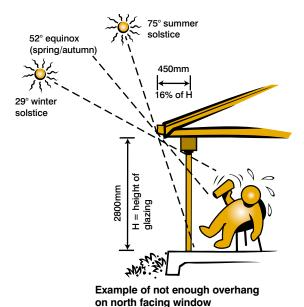
Due to the sun's high angle in summer, shading can be horizontal and fixed. To provide full shading from late October to late February in Melbourne, the depth of the horizontal overhang should be approximately 45% of the vertical height to be shaded, measured from the window sill to the underside of the shading device. This depth represents a good compromise between shading in summer and winter solar gain. Fixed horizontal shading can be provided through structures, such as eaves, awnings, pergolas and verandas. Adjustable external shading devices are also an option for north facing glazing, however they rely on the occupier understanding when to operate them for maximum benefit.

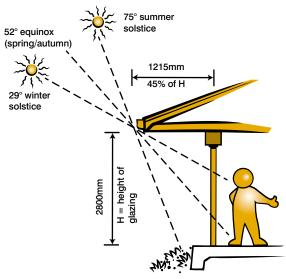
#### **East and West:**

Even in summer, eastern and western facades are exposed to relatively low sun angles. On 21 December (mid-summer), eastern and western sun angles remain below 60°. Due to those low sun angles, normal fixed horizontal sun shading becomes ineffective. Therefore adjustable shading devices are recommended. These include (horizontal or vertical) canvas blinds, conventional or roller shutters, angled metal or timber slats and shade cloth over pergolas. The flexibility will allow occupants to respond to different seasons and individual comfort levels. Furthermore, well designed flexible shading will contribute to a building's architectural appearance and meet occupant's privacy requirements.

### South:

In Australia, southern facades receive very little direct sunlight. Only in midsummer will some low angled sun hit a southern facade, in the morning and evening. Therefore it is not required to provide external shading devices. However, when a building has an overheating problem, a flexible shading installation on the southwest can be an valuable addition. Nevertheless, internal glare protection should be provided, especially for working environments.







# Comparing different external shading devices

#### Sunshading Description **Benefits and limitations** No Shading device Not effective Relies solely on the thermal performance of the window and glazing system to prevent heat Good during winter transfer which is usually the building's weakest Not good during summer point. Internal blinds will be minimally effective. East/West: Good during winter ALLEN WY TWANTER Not good during summer Integrated or 'built in' sunshading Moderately to very effective The sunshading is usually integrated into the design of the building such as an eave, overhang or balcony which cannot be easily removed and East/West: TO STANKEN Fixed horizontal projection The sunshading is commonly fixed above the glazing to the building's facade. If designed to the glazing during summer and allow for the sun to Will have some impact but is not penetrate through the building envelope in winter. W. CON CONTRACTOR **Fixed horizontal battens** Moderately to very effective Timber, aluminium or other material battens are placed at carefully considered spacings across the glazing and fixed to the façade. This can be • Will reduce daylight penetration very effective if designed to the 45% rule for the battens and spacing. East/West: Wanna Sun Adjustable devices Very effective Adjustable shading devices are typically roller blinds, sliding screens or shutters which Good option if the user operates the commonly are constructed in timber, aluminium or shading device at the right times, i.e. shading fabric and are either integrated into the closing shutters on summer days to building fabric or are fixed to the external façade. reduce heat gains and having shutters These can be manually operated or automated open on winter days to capture wanted and allow for the occupant to easily control their solar energy thermal comfort. East/West: กับรถาดาวาการกระชา Ideal to control eastern and western solar gains. However, as per north awareness to function as intended Fixed vertical fins or battens Moderately to very effective Vertical elements cover the glazing and are fixed Can prevent overlooking to the building's facade. These elements typically provide shading for one direction. Installed on Moderatly effective as is will not protect west facing glazing, they block most western glazing at optimal times. Midday sun sun. However, spacings and angles are important will strike the glass which is good in winter but undesirable in summer

East/West: Very effective

parallel to the device's angle.





#### **Sunshading Description**

#### Adjustable vertical fins/battens

Adjustable vertical elements, such as sliding shutters or rotating fins which are placed across the glazing. These can be manually or automatically operated to protect the glazing at optimal times.

#### **Benefits and limitations**

- Very effective
- North, East & West: Very effective if adjusted according to the changing seasons and sun angles



#### **Fixed perforated screens**

Perforated screens or meshes will provide varying levels of shading to the glazing, depending on their percentage of transparency. Patterns can be generic or custom designed to suit different applications.

- Moderately effective
- Can prevent overlooking
- Will reduce daylight penetration
- North, East & West:
  Moderatly effective as commonly too little heat gain is prevented in summer and too little heat gain is possible in winter.



It is amazing what a difference the installation of external blinds made. In summer we just keep them closed during the day, which means when coming home in the evening the house is still comfortably cool. In the past we had to turn on the air conditioning units and wait at least half an hour before temperatures became comfortable. Not to mention the electricity costs associated with relying on air-conditioning.

#### Mandatory Requirements and Council's Design Advice

#### **Mandatory requirements**

- NCC Part 3.12 and Section J shading to walls and windows.
- Overlooking in clauses 54 and 55 of the Victorian Planning Provisions (VPP). 54.04-6 and 55.04-6 Overlooking Objective

Confirm these requirements before lodging your planning permit.

#### Council's Design Advice

A window and shading design that balances undesired heat gains in summer and desired heat gains in winter and also maximises daylight penetration throughout the year.

# Show on Planning Application Drawings

External fixed and flexible shading devices

#### Where can I find out more?

How to shade windows for summer:

**Sustainability Victoria** 

www.sustainability.vic.gov.au.and

Shading Your Home

www.yourhome.vic.gov.au

Other Fact Sheets in this series are also available to provide guidance on the 10 Key Sustainable Building Categories. For further information on Sunshading, consider the fact sheets entitled:

- Indoor Environment Quality
- Energy Efficiency
- Urban Ecology

COPYRIGHT © 2022 Municipal Association of Victoria (MAV). MAV owns the valuable copyright in the Fact Sheet under the Copyright Act 1968 (Cth). Except for any uses authorised by MAV, no part of this Fact Sheet may be reproduced, used or distributed by whatever means without the express permission first obtained from MAV. DISCLAIMER: This Fact Sheet has been created for general information purposes only. While the Fact Sheet has been created with all due

care, no warranty is given as to its suitability for any particular purpose and users should obtain their own advice relevant to their situation and specific needs. MAV or any party authorised by MAV to reproduce the Fact Sheet is not responsible for the accuracy, currency or reliability of the Fact Sheet and accepts no liability for any damage, losses whether direct or indirect, claims or expenses howsoever arising from any party who may rely on its contents.

ACKNOWLEDGEMENT: The MAV acknowledges the five IMAP (Inner Melbourne Action Plan) councils – the Cities of Yarra, Port Phillip, Melbourne, Stonnington and Maribyrnong – for their leadership in producing this suite of Fact Sheets to enable a more liveable and sustainable built environment.