

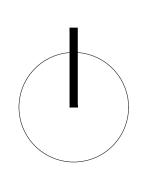
Do not scale from drawings. All dimensions to be checked on site before commencement of work. All discrepancies to be brought to the attention of the Architect. Larger scale drawings and written dimensions take preference. This drawing is copyright and the property of the author, and must not be retained, copied or used without the express authority of MARCHESE + PARTNERS INTERNATIONAL PTY. LTD.

**PRELIMINARY** 

NOT FOR CONSTRUCTION

## marchesepartners

Marchese Partners International Pty Ltd
Level 7, 10-16 Queen Street, Melbourne, VIC 3000 Australia
P +61 3 9642 4365 F +61 2 9929 5786 E info@marchesepartners.com.au
www.marchesepartners.com.au
Sydney · Melbourne · Brisbane · Canberra · Adelaide · Perth ·
Kuala Lumpur · Auckland · London
ACN 098 552 151 ABN 20 098 552 151



### ARTIST IMPRESSION

PROPOSED MULTI-AGE PRECINCT 445 BLACKBURN RD, MOUNT WAVERLEY SCALE **ISSUE** DATE

NTS RFI Response 31 05 2017

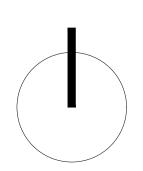


IMPORTANT NOTES: Do not scale from drawings. All dimensions to be checked on site before commencement of work. All discrepancies to be brought to the attention of the Architect. Larger scale drawings and written dimensions take preference. This drawing is copyright and the property of the author, and must not be retained, copied or used without the express authority of MARCHESE + PARTNERS INTERNATIONAL PTY. LTD.

**PRELIMINARY** NOT FOR CONSTRUCTION

# marchesepartners

Marchese Partners International Pty Ltd
Level 7, 10-16 Queen Street, Melbourne, VIC 3000 Australia
P +61 3 9642 4365 F +61 2 9929 5786 E info@marchesepartners.com.au
www.marchesepartners.com.au
Sydney · Melbourne · Brisbane · Canberra · Adelaide · Perth ·
Kuala Lumpur · Auckland · London
ACN 098 552 151 ABN 20 098 552 151



### ARTIST IMPRESSION

PROPOSED MULTI-AGE PRECINCT 445 BLACKBURN RD, MOUNT WAVERLEY SCALE **ISSUE** DATE

NTS RFI Response 31 05 2017



Do not scale from drawings. All dimensions to be checked on site before commencement of work. All discrepancies to be brought to the attention of the Architect. Larger scale drawings and written dimensions take preference. This drawing is copyright and the property of the author, and must not be retained, copied or used without the express authority of MARCHESE + PARTNERS INTERNATIONAL PTY. LTD.

**PRELIMINARY** 

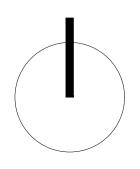
NOT FOR CONSTRUCTION

#### marchesepartners

Marchese Partners International Pty Ltd Level 7, 10-16 Queen Street, Melbourne, VIC 3000 Australia

P +61 3 9642 4365 F +61 2 9929 5786 E info@marchesepartners.com.au

www.marchesepartners.com.au Sydney · **Melbourne** · Brisbane · Canberra · Adelaide · Perth · Kuala Lumpur · Auckland · London ACN 098 552 151 ABN 20 098 552 151



#### ARTIST IMPRESSION

PROPOSED MULTI-AGE PRECINCT 445 BLACKBURN RD, MOUNT WAVERLEY SCALE **ISSUE** DATE

NTS RFI Response 31 05 2017



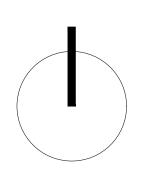
Do not scale from drawings. All dimensions to be checked on site before commencement of work. All discrepancies to be brought to the attention of the Architect. Larger scale drawings and written dimensions take preference. This drawing is copyright and the property of the author, and must not be retained, copied or used without the express authority of MARCHESE + PARTNERS INTERNATIONAL PTY. LTD.

**PRELIMINARY** 

NOT FOR CONSTRUCTION

# marchesepartners

Marchese Partners International Pty Ltd
Level 7, 10-16 Queen Street, Melbourne, VIC 3000 Australia
P +61 3 9642 4365 F +61 2 9929 5786 E info@marchesepartners.com.au
www.marchesepartners.com.au
Sydney · Melbourne · Brisbane · Canberra · Adelaide · Perth ·
Kuala Lumpur · Auckland · London
ACN 098 552 151 ABN 20 098 552 151



### ARTIST IMPRESSION

PROPOSED MULTI-AGE PRECINCT 445 BLACKBURN RD, MOUNT WAVERLEY **SCALE ISSUE** DATE

NTS RFI Response 31 05 2017



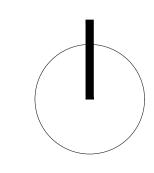
Do not scale from drawings. All dimensions to be checked on site before commencement of work. All discrepancies to be brought to the attention of the Architect. Larger scale drawings and written dimensions take preference. This drawing is copyright and the property of the author, and must not be retained, copied or used without the express authority of MARCHESE + PARTNERS INTERNATIONAL PTY. LTD.

PRELIMINARY

NOT FOR CONSTRUCTION

marchese partners

Marchese Partners International Pty Ltd
Level 7, 10-16 Queen Street, Melbourne, VIC 3000 Australia
P +61 3 9642 4365 F +61 2 9929 5786 E info@marchesepartners.com.au
www.marchesepartners.com.au
Sydney · Melbourne · Brisbane · Canberra · Adelaide · Perth ·
Kuala Lumpur · Auckland · London
ACN 098 552 151 ABN 20 098 552 151



### ARTIST IMPRESSION

PROPOSED MULTI-AGE PRECINCT 445 BLACKBURN RD, MOUNT WAVERLEY SCALE ISSUE DATE

NTS RFI Response 31 05 2017



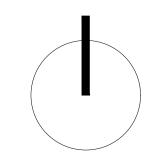
IMPORTANT NOTES: Do not scale from drawings. All dimensions to be checked on site before commencement of work. All discrepancies to be brought to the attention of the Architect. Larger scale drawings and written dimensions take preference. This drawing is copyright and the property of the author, and must not be retained, copied or used without the express authority of MARCHESE + PARTNERS INTERNATIONAL PTY. LTD.

**PRELIMINARY** 

NOT FOR CONSTRUCTION

### marchese partners

Marchese Partners International Pty Ltd
Level 7, 10-16 Queen Street, Melbourne, VIC 3000 Australia
P +61 3 9642 4365 F +61 2 9929 5786 E info@marchesepartners.com.au
www.marchesepartners.com.au
Sydney · Melbourne · Brisbane · Canberra · Adelaide · Perth ·
Kuala Lumpur · Auckland · London
ACN 098 552 151 ABN 20 098 552 151



### ARTISTS IMPRESSION

PROPOSED MULTI-AGE PRECINCT 445 BLACKBURN RD, MOUNT WAVERLEY SCALE **ISSUE** DATE

NTS RFI Response 31 05 2017