



SECOND FLOOR PLAN

SCALE 1:100



COUNCIL RESPONSE REVISIONS



F 03 9523 6460 E fm@fredmal.com.au Pty Ltd

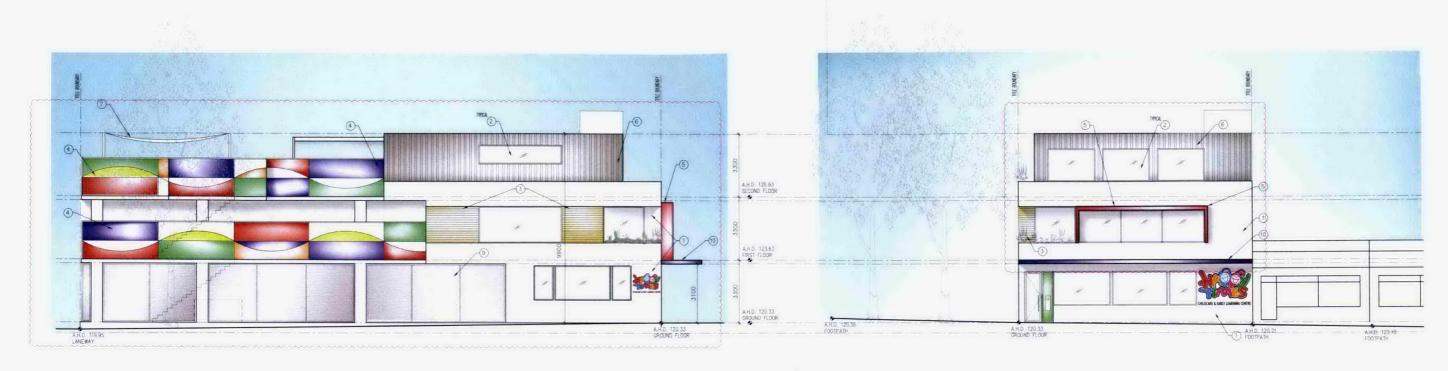
ABN 12 119 591 481

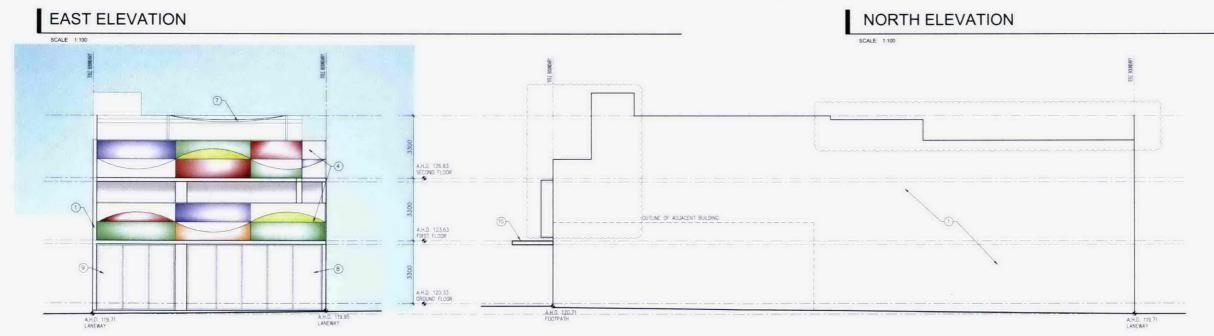
Project 44-46 WILLOW AVENUE GLEN WAVERLEY

FIRST AND SECOND FLOOR PLANS

Plot Date: 03-05-2018 Rev.

2113 Drawn: EH Check: JM A TP04





SOUTH ELEVATION

WEST ELEVATION

SCHEDULE OF EXTERNAL FINISHES

1 SELECTED ARCHITECTURAL RENDER

FIXED & OPENABLE ALUMINIUM WINDOWS AND DOORS
TIMBER LOOK CLADDING

4 2 M HIGH TRANSLUCENT POLYCARBONATE PRIMARY COLOUR OUTDOOR PLAY AREA FENCE

(5) POWDERCOATED METAL SUNSHADE

6 SELECTED POWDERCOATED STEEL CLADDING

7 FABRIC SUNSHADE

8 PERFORATED METAL DOOR

9 PERFORATED METAL PANEL

10 AWNING

REVISIONS 3 5 2018 EH

Suite 3/115 Hawthorn Road, T 03 9523 7611 Caulfield North, VIC 3161 F 03 9523 6460

Fredman Malina Architecture W www.fredmal.com.au

ABN 12 119 591 481

Project 44-46 WILLOW GROVE GLEN WAVERLY

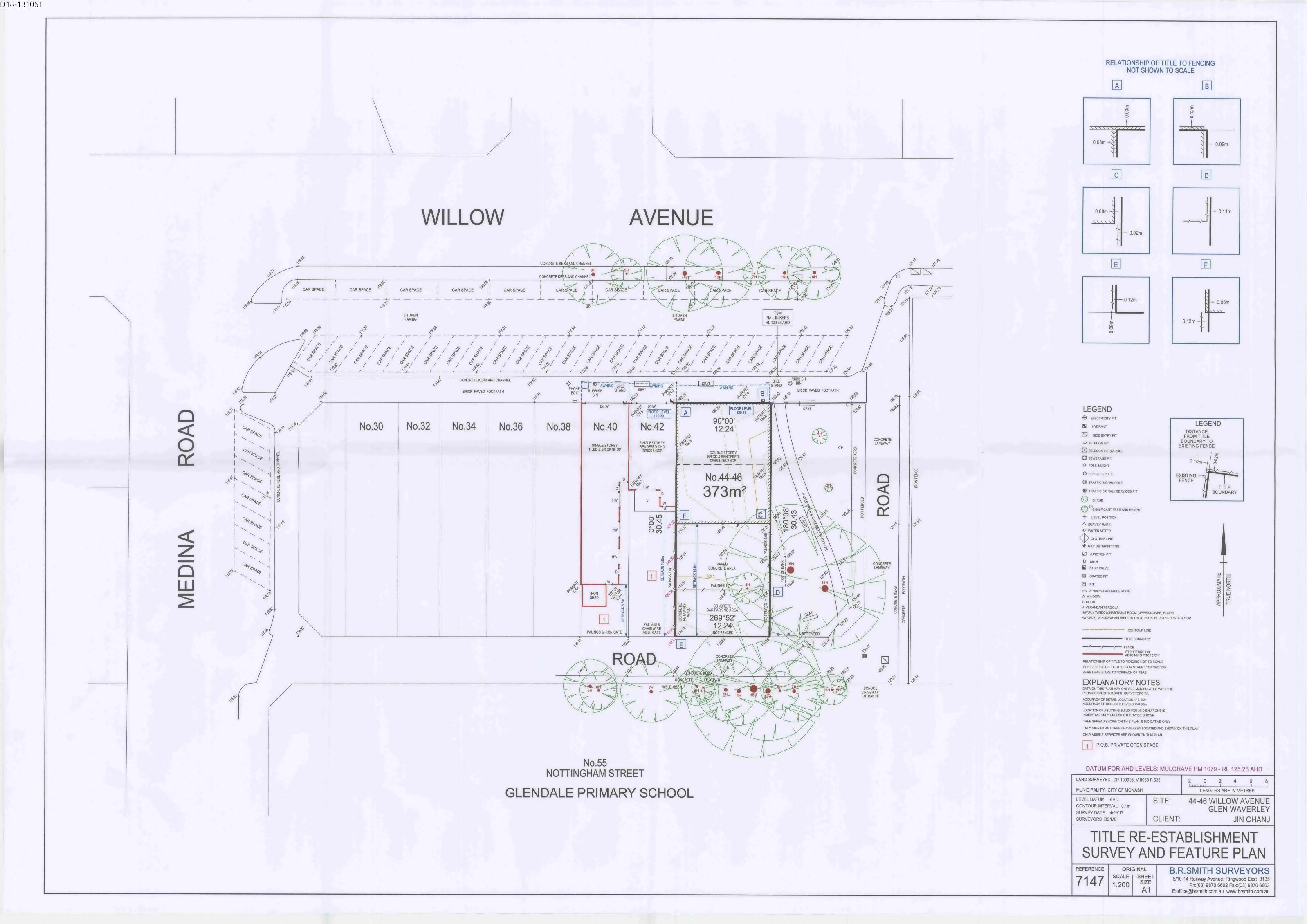
Drawing ELEVATIONS

N 2113

E fm@fredmal.com.au

Drawn: EH Check: JM A

TP05

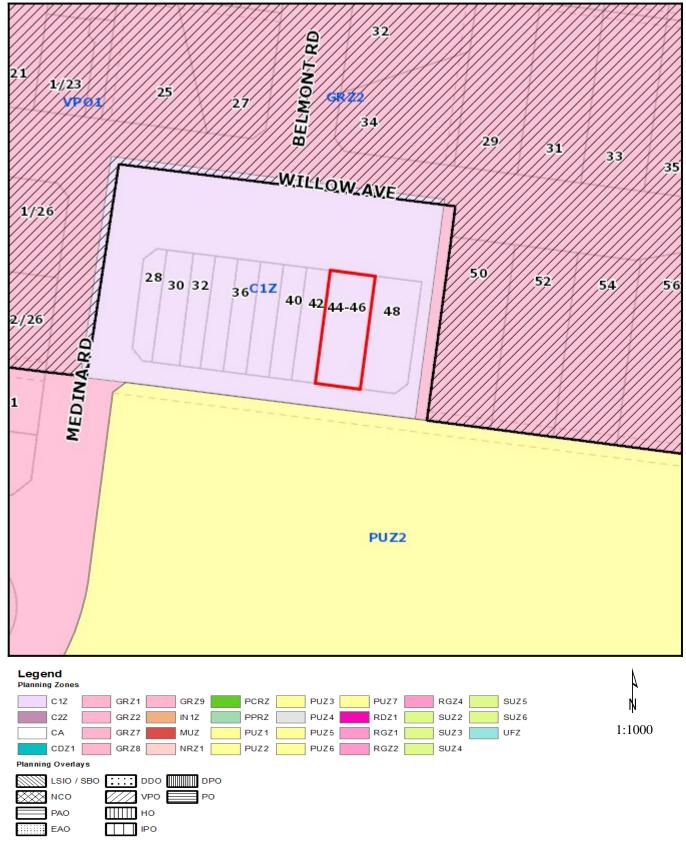


Attachment 2: 44-46 Willow Avenue, Glen Waverley





Planning Overlays and Zones



Address

44-46 Willow Avenue GLEN WAVERLEY VIC 3150

Base data is supplied under Licence from Land Victoria. This map is for general use only and may not be used as proof of ownership, dimensions or any other status. The City of Monash endeavours to keep the information current, and welcomes notification of omissions or inaccuracies.

Attachment 4: 44-46 Willow Avenue, Glen Waverley

