HARD WASTE COLLECTION AND CHARGES RESEARCH PRESENTATION

PREPARED FOR CITY OF MONASH DECEMBER 2017





| Background and objectives | 3 |
|---|----|
| Research methodology | 4 |
| Survey sample and response rates | 5 |
| Survey results | 6 |
| Preferred option for hard waste collection | 7 |
| Support for pensioner discount for new service option | 10 |



BACKGROUND AND OBJECTIVES

Understanding that waste services are very important to the residents and ratepayers of the City of Monash, Council sought community feedback on options for the possible introduction of an at-call hard waste collection service from 2019. (No changes to weekly and fortnightly garbage, recycling and green waste bin collections were being proposed.)

Specifically, Council sought community preferences regarding two alternative collection options:

- 1. The existing once-a-year pick-up of hard waste on a date set by Council, with the option of one additional at-call hard waste collection per year, at a cost of up to \$150 (if this additional collection is used);
- OR
- 2. An enhanced service offering for each property of up to two booked collections per year for hard waste, two for bundled green waste, and two for bulk cardboard, with the additional charges paid for by the property owner in their rates.

With this second collection option impacting rates charges for property owners, Council also sought to gauge community support for subsidising pensioner ratepayers should this option be introduced, specifically that pensioners receive a discount (of up to 50%).

Community feedback on these issues will inform Council deliberations on possible reforms to the City's hard waste collection services.





A short postal survey was conducted from 1 November – 11 December 2017 across the City of Monash, among ratepayers and residents of tenanted households.

Survey forms were posted out with a reply paid envelope and accompanying letter from Council, personally addressed to the ratepayers, or "The Resident" of tenanted properties. Each survey form contained a unique identifying number, representing a property assessment number plus one digit to identify the addressee as either a ratepayer (R), or resident of a household being rented (T).

In total, 105,785 surveys were posted out - 77,827 to ratepayers (R) and 27,958 to tenants (T).

Response rates are detailed overleaf. (Note that a small number of respondents who removed their unique identifying number prior to returning their survey form have an "unknown" ratepayer status).

Survey data has been deidentified and is not able to be associated with any individual or household.

All research was conducted in compliance with AS-ISO 20252.



SURVEY SAMPLE AND RESPONSE RATES

Response rates by respondent type

Returned surveys by respondent type*

Total City of Monash ratepayers and tenants

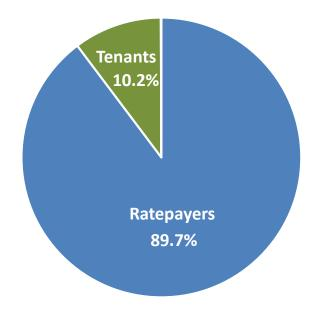
- 105,785 surveys sent out
- 30,918 surveys returned (29.2% response rate)

City of Monash ratepayers

- 77,827 surveys sent out
- 27,741 surveys returned (35.6% response rate)

City of Monash tenants

- 27,958 surveys sent out
- 3,157 surveys returned (11.3% response rate)



*n=20 respondents (0.1% of total) removed their unique identifying number from the survey form and are unable to be identified as ratepayer or tenant.




The maximum margin of error on the total sample of n=30,918 is +/-1% at the 95% confidence level.

SURVEY RESULTS



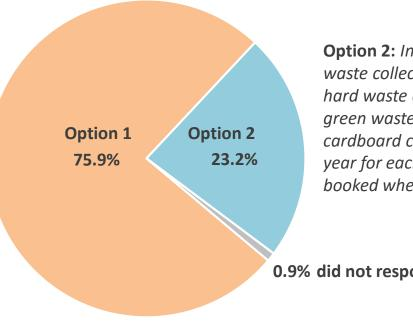
PREFERRED OPTION FOR HARD WASTE COLLECTION



A MAJORITY OF THE COMMUNITY PREFER THE CURRENT HARD WASTE SERVICE PLUS OPTIONAL AT-CALL COLLECTION

Preferred hard waste collection option

Option 1: Maintain the current, fixed date hard waste service (one pick-up a year) and introduce an optional at-call hard waste collection available at a cost of up to \$150.



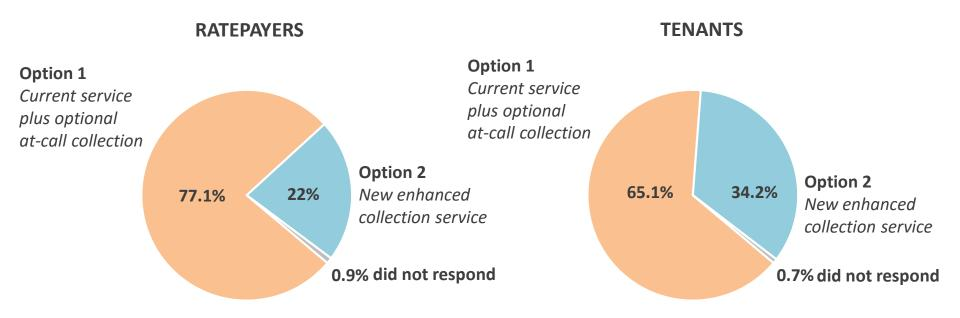
Option 2: Introduce an enhanced waste collection service with two hard waste collections, two bundled green waste collections and two cardboard collections available per year for each property. These can be booked whenever you need them.

0.9% did not respond

S

BOTH RATEPAYERS AND TENANTS PREFER THE CURRENT HARD WASTE SERVICE WITH OPTIONAL ACT-CALL SERVICE

Preferred hard waste collection option - by respondent type



Mark (X) one of the boxes (Option 1 or 2) below to record your preference. Base: All respondents, n=30,918; Ratepayers, n=27,741; Tenants, n=3,157

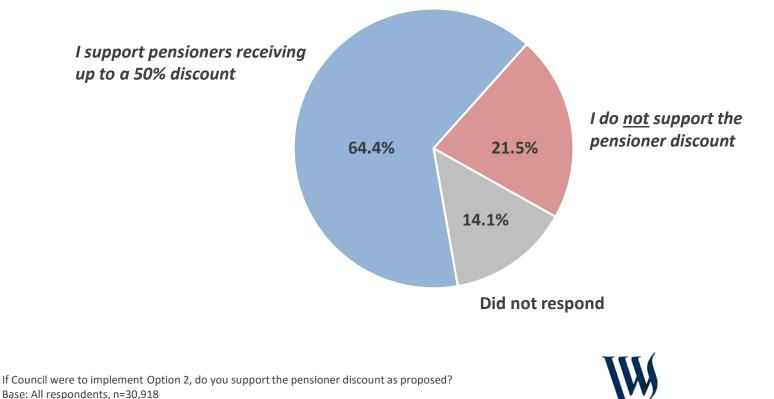


SUPPORT FOR PENSIONER DISCOUNT FOR NEW SERVICE OPTION



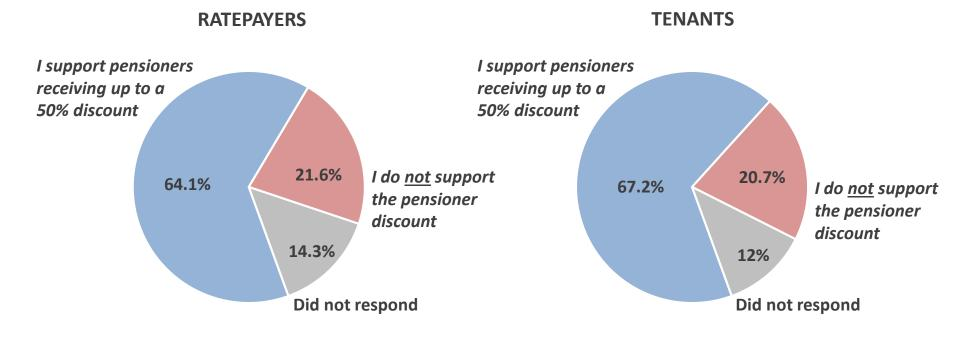
A MAJORITY OF THE COMMUNITY SUPPORT A PENSIONER DISCOUNT FOR THE NEW SERVICE OPTION

Support for pensioner discount if Option 2 (new enhanced collection service) is implemented



BOTH RATEPAYERS AND TENANTS SUPPORT A PENSIONER DISCOUNT FOR THE NEW SERVICE

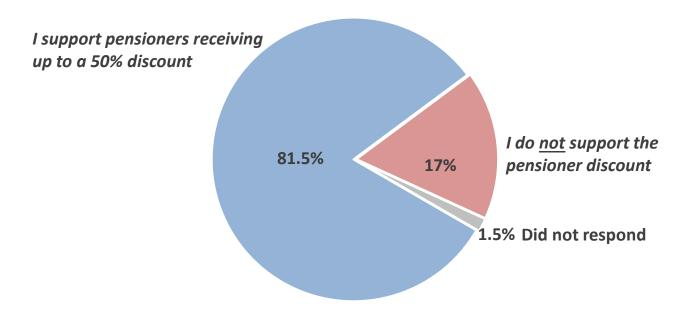
Support for pensioner discount for new enhanced collection service - by respondent type



If Council were to implement Option 2, do you support the pensioner discount as proposed? Base: All respondents, n=30,918; Ratepayers, n=27,741; Tenants, n=3,157

AMONG THOSE WHO PREFER THE NEW ENHANCED COLLECTION SERVICE, 8 IN 10 SUPPORT A PENSIONER DISCOUNT

Support for pensioner discount for new enhanced collection service - among those who prefer this option



If Council were to implement Option 2, do you support the pensioner discount as proposed? Base: Prefer new enhanced collection service (option 2), n=7,185



THERE ARE OVER 182,000 PEOPLE IN THE CITY OF MONASH...

FIND OUT What they're Thinking.

Contact Us 03 8685 8555

John Scales Managing Director

Mark Zuker Managing Director

Katrina Cox Research Director

